

Custom Signs, Decals & Graphics

#### State of the second second

### powerful VISUAL COMMUNICATIONS


2024-2025

promohandbook.com

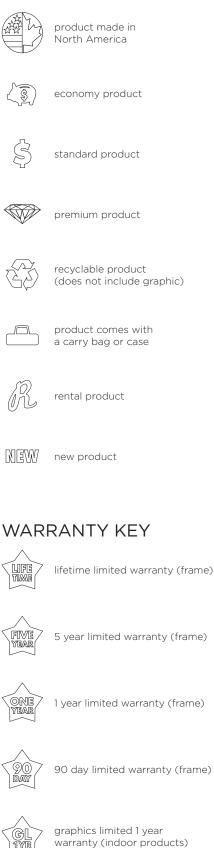


We offer the best and widest range of visual communications solutions for corporate interiors, retail environments, tradeshows and events.

Our collection includes portable displays, light boxes, outdoor displays, fabric structures, exhibit kits and more!



#### SYMBOL KEY





graphics limited 6 month warranty (outdoor &

table throw products)

Portable Displays & Systems

- BANNERS BANNER STANDS & SYSTEMS RETRACTABLE | TELESCOPIC | SPRING BACK
- 16 FABRIC BANNERS FORMULATE® | MODULATE®

06

- FABRIC LIGHT BOXESBLAZE™ | VECTOR FRAME™
- **30** HANGING BANNERS
- 32 OUTDOOR DISPLAYS TENTS | FLAGS | SIGNS
- **44** TABLE THROWS & RUNNERS
- **46** FOLDING PANEL TABLETOP DISPLAYS
- 48 EXPANDING DISPLAY SYSTEMS HOPUP<sup>IM</sup> | EMBRACE<sup>IM</sup> | XCLAIM<sup>IM</sup> | COYOTE<sup>IM</sup>

Wall Signs & Solutions

DIMENSIONAL & CHANNEL LETTERS | WALL MOUNTED DISPLAYS | WAYFINDING SIGN SOLUTIONS

Fabric Displays & Structures

- 82 MODULATE® MAGNETIC BANNERS | 10', 20' 30' RECONFIGURABLE KITS
- **FORMULATE® ESSENTIAL** BANNERS | TABLETOP DISPLAYS | 8' & 10' DISPLAYS
- 92 FORMULATE MASTER TABLETOP DISPLAYS | 8', 10', 20' DISPLAYS | ACCENTS
- 100 FORMULATE DESIGNER SERIES 10', 20' 30' KITS
- 108 FORMULATE FUSION 20' X 20' ISLAND KITS
- 114 FORMULATE HANGING & ARCHITECTURAL STRUCTURES HANGING SIGNS | TOWERS | ARCHES | CONFERENCE WALLS

Modular Exhibit Systems

128

140

152

HYBRID PRO<sup>™</sup> MODULAR DISPLAYS 10', 20' & ISLAND KITS

VECTOR FRAME™ MODULAR DISPLAYS BANNERS | 10', 20' KITS | TOWERS | ACCENTS

ORBITAL EXPRESS™ TRUSS DISPLAYS 10', 20' & ISLANDS KITS | ACCENTS



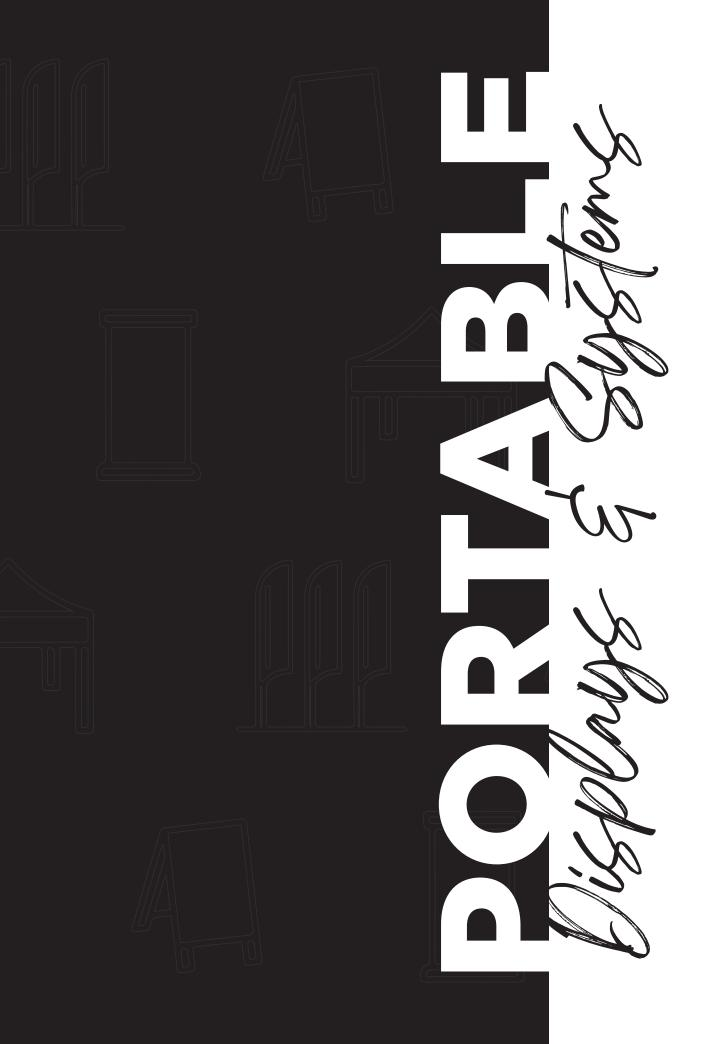
Accents & Accessories

- 165 COUNTERS
   167 INFO CENTERS TABLET STANDS | KIOSKS | SIGNS STANDS | LITERATURE RACKS
  - 173 LIGHTING175 CASES

MODify™ Retail Merchandising System

- 184 SINGLE SIDED FIXTURES
- 188 DOUBLE SIDED FIXTURES
- 192 GONDOLA
- 194 FOUR SIDED FIXTURES
- **198** FURNITURE + ACCESSORIES







#### **BLADE LITE**


Superior style and value!



- graphic materials: vinyl, premium fabric, supreme melinex

- toolless quick rail combines the ease of a snap rail with the reassurance of an adhesive fixing
- weighted base for stability
- adjustable leveling feet
- 400mm features 4-piece pole, all other sizes feature hybrid bungee/telescopic pole.

code	width	height	assembled dimensions
BLD-LT-400-1	15.75″	69.375"	ര്വ് 17.75" w x 72.13"h x 8.6"d
BLD-LT-600-1	23.5"	69" - 83.25"	စြ_ 25.5"w x 86"h x 8.6"d
BLD-LT-800-1	31.5"	60" - 83.25"	ര്വ_ 33.5"w x 86"h x 8.6"d
BLD-LT-850-1	33.5"	60" - 83.25"	ര്]_ 35.4"w x 86"h x 8.6"d
BLD-LT-920-1	36"	60" - 83.25"	စြ_ 38"w x 86"h x 8.6"d
BLD-LT-1000-1	39.25"	60" - 83.25"	စြဲ_ 41.3"w x 86"h x 8.6"d
BLD-LT-1200-1	47.25"	60" - 83.25"	ര്വ് 49"w x 86"h x 8.6"d
BLD-LT-1500-1	59"	60" - 83.25"	ര്വ_ 61"w x 86"h x 8.6"d





hybrid bungee/telescopic pole for easy assembly



comes with carry bag with inner protective foam padding



BLADE LITE

optional LED lighting LUM-LED3-ORL-B

#### ORIENT 1




- graphic materials: vinyl, premium fabric, supreme melinex
- anodized silver or black base options
- toolless quick rail combines the ease of a snap rail with the reassurance of an adhesive fixing  $% \left( {\left[ {{{\rm{c}}} \right]} \right)$
- molded end caps
- adjustable feet on base
- hybrid bungee/telescopic pole

code	width	height	assembled dimensions
ONT-800-S/B-4	31.5"	60.5" - 83.25"	ര്വ് 32.68"w x 84.75"h x 7.08"d
ONT-850-S/B-4	33.5"	60.5" - 83.25"	ര്വ് 34.65" w x 86"h x 7.08"d
ONT-920-S/B-4	35.5"	60.5" - 83.25"	ര്വ് 37.49"w x 84.75"h x 7.08"d
ONT-1000-S/B-4	39.5″	60.5" - 83.25"	ര്വ് 40.55"w x 84.75"h x 7.08"d





silver or black base options!



choose from vinigl, premium fabric or supreme melinex graphic material!

#### ORIENT 2







5 - 3 .

- graphic materials: vinyl, premium fabric, supreme melinex
- anodized silver base
- toolless quick rail combines the ease of a snap rail with the reassurance of an adhesive fixing
- molded end caps
- adjustable feet on base
- hybrid bungee/telescopic pole

code	width	height	assembled dimensions
ONT-800-DBL-S-4	31.5"	60.5" - 83.25"	ര്_ 32.68"w x 84.75"h x 7.28"d
ONT-920-DBL-S-4	35.5"	60.5" - 83.25"	ര്വ് 37.49"w x 84.75"h x 7.28"d

#### **ORIENT ORGANIC**



maple woodgrain base



\$ - C (M)

- graphic materials: vinyl, premium fabric, supreme melinex
- maple woodgrain base finish
- toolless quick rail combines the ease of a snap rail with the reassurance of an adhesive fixing
- the reassurance o
- plastic end caps
- adjustable feet on base
- hybrid bungee/telescopic pole

code	width	height	assembled dimensions
ONT-850-DW	33.5"	60.5" - 83.25"	ര്വ_ 35"w x 63.5" - 88.25"h x 7.25"d

#### ROLLUP





- graphic materials: vinyl, premium fabric, supreme melinex
- black finish
- premium grip rail
- adjustable feet on base
- bungee pole

code	width	height	assembled dimensions
RU-S1-4	34.5"	84.5"	ര്വ് 32.68"w x 84.75"h x 7.08"d

#### CONTENDER





TA S Ŝ 

- graphic materials: vinyl, premium fabric, supreme melinex
- swivel-out foot
- silver or black base options
- laser cut steel ends & 3-piece pole

code	width	height	assembled dimensions
CN-24-S/B	23.5"	77.5" - 105"	ര്വ_ 24.5" w x 77.5" - 105"h x 16"d
CN-30-S/B	29.5"	77.5" - 105"	ര്വ_ 30.5"w x 77.5" - 105"h x 16"d
CN-36-S/B	35.5"	77.5" - 105"	ര്_ 36.5" w x 77.5" - 105"h x 16"d
CN-48-B	47.5"	77.5" - 105"	ര്_ 48.5"w x 77.5" - 105"h x 16"d

#### PACIFIC





- graphic materials: vinyl, premium fabric, supreme melinex
- anodized silver base
- molded end caps
- swivel-out foot
- 3-piece bungee pole

code	width	height	assembled dimensions
PAC-800-S-2	31.5"	83.75″	രി_ 32.5"w x 86.25"h x 16"d
PAC-920-S-2	35.5"	83.75"	ര്വ് 37.49"w x 84.75"h x 7.28"d
PAC-1000-S-2	39.25"	83.75"	ര്വ് 37.49"w x 84.75"h x 7.28"d

#### **MERLIN**



S 

- graphic materials: vinyl, premium fabric, supreme melinex

- anodized silver base
- snap top graphic rail
- hybrid bungee/telescopic pole

code	width	height	assembled dimensions
MRLN-850-2	33.5"	60.5" - 88"	ര്വ_ 32.68"w x 84.75"h x 7.28"d

#### ILLUMISTAND



- graphic materials: vinyl, premium fabric, supreme melinex
- anodized silver base with gray molded endcaps
- LED lights in base shine upwards to illuminate graphics, UL/ CE certified
- graphics (2) printed on backlit banner film for optimal glow - bungee pole with graphic slider
- comes with a premium padded carry bag with strap

code	width	height	assembled dimensions
ILLUM-800-1	31"	78"	j 37.49"w x 84.75"h x 7.28"d

#### ADVANCE





🖤 占 🥳

- graphic materials: vinyl, premium fabric, supreme melinex

- graphic tensioner
- integrated pole storage
- interchangeable graphic cassette
- telescopic pole

code	width	height	assembled dimensions
ADV-800-S	31.5"	29.5" - 83.35"	്ര_ 34.25"w x 31.5" - 87"h x 11.61″d

#### BARRACUDA





- graphic materials: vinyl, premium fabric, supreme melinex
- anodized silver base
- toolless quick rail
- graphic tensioner
- adjustable feet on base
- hybrid bungee/telescopic pole

code	width	height	assembled dimensions
BCD-600-S-1	23.5"	66.5" - 83"	രി_ 26"w x 69" - 85.75"h x 7.87"d
BCD-800-S-1	31.5"	60" - 83"	j 33.75″w x 62.75″ - 85.75″h x 7.87″d
BCD-850-S-1	33.5"	60" - 83"	രി_ 35.5"w x 62.75" - 85.75"h x 7.87"d
BCD-920-S-1	35.5″	60" - 83"	ര്വ് 38.58"w x 62.75" - 85.75"h x 7.87"d
BCD-1200-S-1	47.25"	60" - 83"	ര്ര്ച്ച 49.5"w x 62.75" - 85.75"h x 7.87"d

#### IMAGINE





- graphic materials: vinyl, premium fabric, supreme melinex
- graphic tensioner
- integrated pole storage
- interchangeable graphic cassette
- telescopic pole with premium grip rail

code	width	height	assembled dimensions
IMG-800-S	31.5″	30.5" - 83.35"	ര്വ് 34.25"w x 31.5" - 87"h x 8.5"d
IMG-850-S	33.5"	30.5" - 83.35"	ര്വ് 36.25"w x 30.5" - 87"h x 8.5"d

#### MOSQUITO

Wide range of size options!



- graphic materials: vinyl, premium fabric, supreme melinex (melinex not available for 1500mm)

- anodized silver or black base options (800mm only)

- swivel feet & snap-top graphic rail

- 400mm unit has 4-piece pole; 600mm, 800mm, 850mm and 920mm units have one bungee pole, 1200mm and 1500mm have two bungee poles

width	height	assembled dimensions
15.75"	15.25" - 62.5"	ര്] 16.68"w x 66.43"h x 11.5"d
23.5"	78.5"	ര്] 24.5"w x 82.87"h x 11.5"d
31.5"	78.5"	j_ 32"w x 82.87"h x 11.2"d
33.5"	78.5"	ര്∫ 34.43"w x 82.87"h x 11.5"d
36"	78.5"	ര്]_ 36.87"w x 82.87"h x 11.5"d
47.25"	78.5"	48.25" w x 82.87"h x 11.2"d
59"	78.5"	ര്വ് 59.5"w x 82.87"h x 11.2"d
	15.75" 23.5" 31.5" 33.5" 36" 47.25"	15.75"         15.25" - 62.5"           23.5"         78.5"           31.5"         78.5"           33.5"         78.5"           36"         78.5"           47.25"         78.5"







hybrid bungee/telescopic pole for easy assembly



comes with carry bag with inner protective foam padding



black base option available for Mosquito 800

#### GIANT MOSQUITO



#### 

- graphic materials: vinyl, premium fabric, supreme melinex

- anodized silver base
- swivel feet
- snap top graphic rail
- adjustable telescopic pole
- heavy duty, weighted stand

code	width	height	assembled dimensions
MSQT-GIANT-920-S	36"	68" - 122"	ര്വ_ 37"w x 72" - 125"h x 15.75"d

#### DRAGON FLY



- graphic materials: vinyl, premium fabric, supreme melinex
- snap top graphic rail
- swivel feet
- 3-piece bungee pole
- new base

code	width	height	assembled dimensions
DRAGON-FLY-1	33.25"	79"	j 34.25"w x 83"h x 15.75"d

#### MOSQUITO LITE





- graphic materials: vinyl, premium fabric, supreme melinex

- standard graphic height = 78.5"

- anodized silver base
- swivel foot
- snap top graphic rail
- 3-piece bungee pole

code	width	height	assembled dimensions
MSQT-LT-800	31.5"	78.5"	ര്_ 32.17"w x 82.28"h x 14"d

#### SYNERGY



- graphic materials: vinyl, premium fabric, supreme melinex

- standard graphic height = 82"
- anodized silver base
- swivel feet
- snap top graphic rail
- 3-piece bungee pole

code	width	height	assembled dimensions
SYNERGY-800	31.5"	82"	ര്വ് 32.1"w x 82"h x 12.5"d

#### PHOENIX



#### 

- graphic materials: vinyl, premium fabric, supreme melinex

ര്വ\_ 34.65"w x 81.5"h x 13.78"d

- anodized silver base
- swivel feet

PHX-850-S

snap top graphic rail3-piece bungee pole

33.5"

code	width	height	assembled dimensions

79"

#### BREEZE





- graphic materials: vinyl, premium fabric, supreme melinex

- retractable tabletop banner stand
- anodized silver base
- ideal for promotional use

code	width	height	assembled dimensions
BREZ-1-S	8.375"	11.75″	്വ_ 8.38"w x 13"h x 3"d
BREZ-2-S	11"	17"	്ര_ 11"w x 19"h x 3"d

#### PHOENIX MINI





- graphic materials: vinyl, premium fabric, supreme melinex
- anodized silver base
- 2-piece pole & optional extenders for added height
- comes complete with carry bag
- tabletop or skinny full-height banner stand

code	width	height options	assembled dimensions
PHX-400-S	15.5"	16.5", 31.5"	ര്_ 17"w x 34.25"h x 4.88"d
PHX-400-S-2P	15.5"	47.25", 63"	ര്വ് 17"w x 65.5"h x 4.88"d

#### STELLAR





- graphic materials: vinyl, premium fabric, supreme melinex
- retractable tabletop banner stand
- injection molded/white plastic base

- ideal for promotional use


code	width	height	assembled dimensions
STLLR-LTR	8.5"	11‴	[6] 9.13" w x 11.75" h x 3"d
STLLR-TBLD	11"	17"	ര്വ് 11.6"w x 17.75"h x 3"d

#### PEGASUS SUPREME



- graphic materials: display poly or oxford fabric
- single or double-sided graphics
- linking connectors attach multiple units together
- telescopic poles for adjustable graphic width and height

code	width	height	assembled dimensions
PGSUS3-S/B	63.5" - 117.5"	82.75" - 119"	⑥ 70.63" - 125.43"w x 82.09" - 123.66"h x 25.6"d



extend your bonner with a linking kit

#### PEGASUS STANDARD



- graphic materials: display poly or oxford fabric
- single or double-sided graphics
- linking connectors attach multiple units together
- telescopic poles for adjustable graphic width and height

PEGASUS LINKING KIT

code	width	height	assembled dimensions
PGSUS2-S/B	51.5" - 94"	67.75" - 96.5"	ത്രൂ 58.66" - 102.36"w x 70.87" - 100.2"h x 25.6"d







- graphic materials: display poly or oxford fabric
- linking connectors attach multiple Pegasus units together
- extension kit includes 2 horizontal poles, 1 vertical pole,
- pole locks, 2 linking connectors & 1 foot

code	width	height	assembled dimensions	
PGSUS3-EXT-S/B	63.5" - 117.5"	82.75" - 119"	⑦ 70.63" - 125.43" w x 82.09" - 123.66"h x 25.6"d	
PGSUS2-EXT-S/B	51.5" - 94"	67.75" - 96.5"	☐ 58.66" - 102.36"w x 70.87" - 100.2"h x 25.6"d	

#### TAURUS

PEGASUS



### NEW (3) - (3) (3)

- graphic material: display poly
- economy telescopic banner/backwall
- black frame supports single-sided graphics available
- in one size, 94"w x 96"h
- lightweight components
- quick and easy to set-up
- breaks down and portable

code	width	height	assembled dimensions
TAURUS1-B	94"	96"	ெ_ 58.66" - 106.5"w x 70.87" - 97.75"h x 17.7"d

#### LIGHTNING



- graphic materials: vinyl or supreme melinex
- snap-lock graphic rails
- lightweight aluminum components
- 3-piece bungee pole
- includes carry bag

code	width	height	assembled dimensions
LTNG	31"	77"	ര്_ 31"w x 77"h x 20.25"d





- graphic material: vinyl
- tabletop tension banner stand
- adhesive rail
- anodized silver finish
- hardware and graphics pack into and ship in one tube

code	width	height options	assembled dimensions	
L-MINI	14.5"	26.88"	ര്വ് 14.25"w x 26.88"h x 6"d	

#### X-TEND

		200 BAY	GL
--	--	------------	----

- graphic material: vinyl
- x frame banner stand
- durable black fiberglass arms
- #2 grommets in corners
- single-sided graphic
- basic carry bag included

code	width	height	assembled dimensions
X-TEND-1	23.63"	63"	ര്വ_ 23.62"w x 63"h x 24"d
X-TEND-2	27.5″	70.88"	ര്]ൂ 27.56"w x 70.87"h x 24"d
X-TEND-3	31.5"	70.88"	ര്] 31.5"w x 70.87"h x 24"d
X-TEND-4	31.5"	78.25"	j_ 31.5"w x 78.75"h x 24"d
X-TEND-5	33.5"	78.25"	ര്വ് 33.75"w x 80.25"h x 27"d





ensy-to-assemble, lightweight x-frame!

Fabric Banner Displays

Formulate® Essential banner displays feature basic tubular frames coupled with pillowcase fabric graphics. The economy tube frames come with a one year limited warranty. Simply pull the graphic over the frame.





bungee corded poles allow for simple assembly



easy-to-apply pillowcase fabric graphics

#### FORMULATE ESSENTIAL BANNERS

- standard depth = 14.75"
- offered in seven widths
- straight aluminum tube frame
- rounded corners
- bungee cords for easy assembly
- sturdy feet anchor the display
- comes with single or double-sided pillowcase fabric graphic
- comes with carry bag

code	width	height	assembled dimensions
FMLT-E-S-600-2	23.5"	91.63"	စြ_ 25"w x 92"h x 15"d
FMLT-E-S-800-2	31.5"	91.63"	စြ_ 33"w x 92"h x 15"d
FMLT-E-S-850-2	33.5"	91.63"	စြ_ 35"w x 92"h x 15"d
FMLT-E-S-920-2	36.5"	91.63"	စြ_ 37.75"w x 92"h x 15"d
FMLT-E-S-1000-2	39.5"	91.63"	စြဲ_ 40.9"w x 92"h x 15"d
FMLT-E-S-1200-2	47.25"	91.63"	ര്വ് 48.75"w x 92"h x 15"d
FMLT-E-S-1500-2	59"	91.63"	j 60.5"w x 92"h x 15"d

comes with height extender







LED light strips attach with clamps



easy-to-apply pillowcase fabric graphics

#### FORMULATE ESSENTIAL BACKLIT

- standard height = 78.75"h
- height with extension kit = 93.5"h
- standard depth = 12.5"d
- straight aluminum tube frame
- rounded corners
- bungee cords for easy assembly
- LED light strips attach with clamps to top and bottom horizontal bars
- double-sided pillowcase fabric graphic
- comes with carry bag





Fabric Banners & Backwalls



Illuminate and draw attention!

#### FORMULATE MASTER BACKLIT BACKWALLS

- offered in 3', 5' & 8' widths, all 8'h
- tube frames feature spigot assembly
- LED light curtains attach to the frame
- pillowcase fabric graphic slips over frame
- ships in OCE-2 case

name	code	assembled dimensions
3' Backlit kit	FMLT-BL-WS3-01	ര്വ_ 34.69"w x 92"h x 25.59"d
5' Backlit kit	FMLT-BL-WS5-01	ര്വ_ 61.75"w x 92"h x 26.63"d
8' Backlit kit	FMLT-BL-WS8-01	ര്_ 90"w x 92"h x 26.63"d



high-powered internal magnets for connection of frames

#### MODULATE MAGNETIC MIX & MATCH BANNERS

- toolless assembly

- magnetic frames allow for customized configurations of banners & backwalls
- aluminum tube frames connect with snap buttons and all units come with easy-to-use twist-lock feet

- pillowcase fabric graphics slip over frame

size/name	code	assembled dimensions
Banner 1	MOD-FRM-01-M-TL	ര്വ് 60"w x 96"h x 19"d
Banner 2	MOD-FRM-02-M-TL	ര്വ് 60"w x 96"h x 19.3"d
Banner 3	MOD-FRM-03-M-TL	ര്വ് 35"w x 96"h x 17.72"d
Banner 4	MOD-FRM-04-M-TL	ര്വ് 35"w x 96"h x 17.72"d
Banner 5	MOD-FRM-05-M-TL	ര്വ് 112.58"w x 92.36"h x 31.23"d
Banner 6	MOD-FRM-06-M-TL	ര്വ് 45.74"w x 96"h x 17.72"d
Banner 7	MOD-FRM-07-M-TL	ര്വ് 90.78"w x 92"h x 17.72"d
Banner 8	MOD-FRM-08-M-TL	
Banner 9	MOD-FRM-09-M-TL	ര്വ_ 66.74"w x 96"h x 17.72"d
Banner 10	MOD-FRM-10-M-TL	j_ 32.74"w x 96″h x 17.72″d
Banner 11	MOD-FRM-11-M-TL	j_ 43.74"w x 92"h x 17.72"d
Banner 12	MOD-FRM-12-M-TL	ര്]്വ 96.34"w x 48.39"h x 17.72"d
Banner 13	MOD-FRM-13-M-TL	j_ 48.74"w x 96"h x 17.72"d
Banner 14	MOD-FRM-14-M-TL	ര്_ 96.7"w x 96"h x 17.7"d







# Mroducing BLAZE™.

The word says it all! Blaze SEG Light Boxes are the ultimate in vibrancy, quality and durability. Blaze Light Boxes add life, color and illumination to corporate interiors, retail stores and restaurants, and they make brands come to life at events and tradeshows.

What's sogreat about BLAZE™?



Unlike most other Light Boxes, BLAZE has full perimeter lights, virtually eliminating shadowing!

Simple nssembly

Associate level install.

longeri

**5** year lighting warranty & lifetime frame warranty.





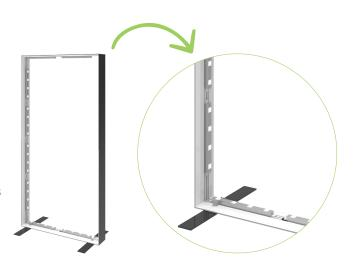
3 days or less!

Highlighting Blaze

Blaze SEG Light Boxes are designed to help you attract, captivate and impress. Whether the graphics are feature artwork, or promote products and brands, Blaze SEG Light Boxes will bring to life through frame, lights and fabric.

-rame

- wall: 4" depth
- freestanding & hanging: 6" depth
- your choice of White, Black or Silver
- lifetime frame warranty
- UL Certified
- ADA compliant sizing, approved for public spaces
- engineering stamps for Hanging Blaze available upon request
- made in North America





Superior Lights

- light bars feature an **internal power supply**, which means no separate power supplies within the frame.
- perimeter lights are pre-attached to the frame
- UL Certified
- long life span—43,800 hours for 5 years if powered 24/7
- 5 year LED warranty

Vibrant SEG Graphics

- your choice of materials: Backlit Textile (dye-sublimation printed) or Intensity (UV/LED printed)
- Backlit Textile is a tightly woven fabric that is slightly stretchy, foldable and washable; it is best for multiple uses.
- Intensity is a material that has a smooth, coated finish. The double-strike process creates vibrant backlit graphics.
- graphics printed & finished with state-of-the-art equipment
- superior color vibrancy, quality and fit





#### **Shown in black**

Details

- 6" light boxes feature a sleek, aluminum frame, available in white, black or silver
- perimeter LED light bars are pre-attached to the frame
- light bars feature an internal power supply, which means no separate power supplies within the frame
- simple assembly
- UL Certified & ADA compliant feet, 3/16"h, approved for public spaces
- 5 year LED warranty on lights; long life span -43,800 hours for 5 years if powered 24/7
- lifetime warranty on frame
- comes in heavy duty box; hard-shell case is optional

NEW

Size Options

name	code	assembled dimensions
Blaze 0306	BLZ-0306-S/B/W	ര്വ് 36"w x 72"h x 21.65"d
Blaze 0308	BLZ-0308-S/B/W	ര്പ്പ് 36"w x 96"h x 21.65"d
Blaze 0406	BLZ-0406-S/B/W	ര്പ്പ 48"w x 72"h x 21.65"d
Blaze 0408	BLZ-0408-S/B/W	ര്പ്പ 48"w x 96"h x 21.65"d
Blaze 0808	BLZ-0808-S/B/W	ര്പ്പ 96"w x 96"h x 21.65"d
Blaze 1008	BLZ-1008-S/B/W	ര്പ്പ 120"w x 96"h x 21.65"d
Blaze 1010	BLZ-1010-S/B/W	ര്പ്പ് 120"w x 120"h x 21.65"d
Blaze 2010	BLZ-2010-S/B/W	ര്പ്പ 240"w x 120"h x 21.65"d
Blaze 3010	BLZ-3010-S/B/W	360"w × 120"h × 21.65"d











long-lasting investment!

Details

- 4" light boxes feature a sleek, aluminum frame, available in white, black or silver
- perimeter LED light bars are pre-attached to the frame
- light bars feature an internal power supply, which means no separate power supplies within the frame
- simple assembly; comes with hanging hardware
- UL Certified & ADA compliant sizing, approved for public spaces
- 5 year LED warranty on lights; long life span -43,800 hours for 5 years if powered 24/7
- lifetime warranty on frame

#### Frame Color Options



Zize Op	tions	
name	code	assembled dimensions
Blaze Wall 0603	BLZ-W-0603-S/B/W-F	⑥_ 72"w x 36"h x 4"d
Blaze Wall 0604	BLZ-W-0604-S/B/W-F	<u>ര</u> ്, 72"w x 48"h x 4"d
Blaze Wall 0606	BLZ-W-0606-S/B/W-F	<u>ര</u> ്, 72"w x 72"h x 4"d
Blaze Wall 0803	BLZ-W-0803-S/B/W-F	<u>ര</u> ്, 96"w x 36"h x 4"d
Blaze Wall 0804	BLZ-W-0804-S/B/W-F	<u>ര</u> ്, 96"w x 48"h x 4"d
Blaze Wall 0806	BLZ-W-0806-S/B/W-F	<u>ര</u> ്, 96"w x 72"h x 4"d
Blaze Wall 0808	BLZ-W-0808-S/B/W-F	<u>ര</u> ്, 96"w x 96"h x 4"d
Blaze Wall 1008	BLZ-W-1008-S/B/W-F	<u>ര</u> ്_ 120"w x 96"h x 4"d
Blaze Wall 1010	BLZ-W-1010-S/B/W-F	ര്_ 120"w x 120"h x 4"d
Blaze Wall 2008	BLZ-W-2008-S/B/W-F	ര്വ് 240"w x 96"h x 4"d
Blaze Wall 2010	BLZ-W-2010-S/B/W-F	ര്_ 240"w x 120"h x 4"d
Blaze Wall 3008	BLZ-W-3008-S/B/W-F	ര്_ 360"w x 96"h x 4"d
Blaze Wall 3010	BLZ-W-3010-S/B/W-F	ര്_ 360"w x 120"h x 4"d









# BLAZE Hanging light Boxes



Details

- 6" light boxes feature a sleek, aluminum frame available in white, black or silver
- perimeter LED light bars are pre-attached to the frame
- light bars feature an internal power supply, which means no separate power supplies within the frame
- simple assembly; comes with hanging cables
- UL Certified & ADA compliant sizing, approved for public spaces
- 5 year LED warranty on lights; long life span -43,800 hours for 5 years if powered 24/7
- lifetime warranty on frame

#### Frame Color Options



Size Options

name	code	assembled dimensions
Blaze Hanging 0603	BLZ-H-0603	ര്] 72"w x 36"h x 6"d
Blaze Hanging 0604	BLZ-H-0604	j 72"w x 48″h x 6″d
Blaze Hanging 0606	BLZ-H-0606	
Blaze Hanging 0803	BLZ-H-0803	O 96"w x 36"h x 6"d
Blaze Hanging 0804	BLZ-H-0804	ര്_ 96"w x 48"h x 6"d
Blaze Hanging 0806	BLZ-H-0806	ര്_ 96"w x 72"h x 6"d
Blaze Hanging 0808	BLZ-H-0808	ര്_ 96"w x 96"h x 6"d
Blaze Hanging 1008	BLZ-H-1008	ര്_ 120"w x 96"h x 6"d
Blaze Hanging 1010	BLZ-H-1010	ര്_ 120"w x 120"h x 6"d
Blaze Hanging 2008	BLZ-H-2008	ര്_ 240"w x 96"h x 6"d
Blaze Hanging 2010	BLZ-W-2010	ര്_ 240"w x 120"h x 6"d
Blaze Hanging 3008	BLZ-W-3008	ര്_ 360"w x 96"h x 6"d
Blaze Hanging 3010	BLZ-W-3010	ര്വ് 360"w x 120"h x 6"d







Illuminating & Striking

#### VECTOR FRAME™ MASTER LIGHT BOXES & BANNERS

#### Details

- banners feature 2" aluminum extrusion frames and push-fit silicone-edge fabric graphics
   light boxes feature 4" aluminum extrusion frames with new & improved LED edge lighting & push-fit INTENSITY backlit fabric graphics
- single and double-sided graphics offered
- come in OCE, OCS, OCH or OCL hard shipping cases

#### Size Options

name	code	graphic width	graphic height	assembled dimensions
Rectangle 01	VF-R-01 VF-LB-R-01	35.31"	47.125"	ര്] 36.3"w x 47.49"h x 19.69"d
Rectangle 02	VF-R-02 VF-LB-R-02	35.31"	70.75″	ര്]_ 36.3"w x 71.12"h x 19.69"d
Rectangle 03	VF-R-03 VF-LB-R-03	47.125"	70.75″	jo_ 48.11"w x 71.12″h x 19.69″d
Rectangle 04	VF-R-04 VF-LB-R-04	47.125"	94.375"	(⊙_ 48.11" w x 94.74" h x 19.69" d
Rectangle 05	VF-R-05 VF-LB-R-05	118"	94.375"	ര്വ് 118.98"w x 94.74"h x 19.69"d
Rectangle 06	VF-R-06 VF-LB-R-06	35.68"	94.38"	ര്വ് 35.7"w x 94.74"h x 19.69"d
Rectangle 07	VF-R-07 VF-LB-R-07	236.13"	94.38"	ര്വ് 236.5"w x 94.74"h x 19.69"d
Rectangle 08	VF-R-08 VF-LB-R-08	355.19"	94.38"	ര്ര് 355.19"w x 94.74"h x 19.69"d
Square 01	VF-S-01 VF-LB-S-01	35.31"	35.31"	ര്ര് 36.3"w x 35.68"h x 19.69"d
Square 02	VF-S-02 VF-LB-S-02	47.125"	47.125"	ര്ര് 48.11"w x 47.49"h x 19.69"d
Square 03	VF-S-03 VF-LB-S-03	70.75″	70.75"	ര്ര്റ്റ 71.73"w x 71.12"h x 19.69"d
Square 04	VF-S-04 VF-LB-S-04	94.375"	94.375"	ര്_ 95.35"w x 94.74"h x 19.69"d



#### CURVED BANNERS



Use as a concave or convex shape!

01 Curved Rectangle VF-CR-01 39.33"w x 94.74"h x 19.69"d



02 Curved Rectangle VF-CR-02 56.75"w x 94.74"h x 19.49"d





03 Curved Rectangle VF-CR-03 67.99"w x 94.74"h x 18.75"d

#### 26 Vector Frame™ | Master Fabric Banners & Light Boxes


ye-catching light boxes

#### VECTOR FRAME<sup>™</sup> ESSENTIAL LIGHT BOXES

These sophisticated light boxes have superior aesthetic and assembly qualities and require no tools for assembly! Simply slide each frame piece together, apply the push-fit fabric graphics and plug in. LED lighting comes pre-attached to the frame and swivel lock feet give added stability. These displays are ideal for retail, interior and event environments.







Details

- light boxes feature sleek, scratch-resistant white aluminum frames with swivel feet
- LED light strips are pre-attached to the top and bottom of the frame
- includes choice of single or double-sided push-fit INTENSITY backlit fabric graphic - includes 6' power cord
- comes with reusable cardboard box with handle
- easy to assemble

perfect for retail stores, airports, restaurants and more!

Size Options

name	code	graphic width	graphic height	assembled dimensions
Rectangle 01	VF-ESS-LB-R-01	33.88"	71.88"	ര്വ് 36"w x 72.75"h x 15.75"d
Rectangle 02	VF-ESS-LB-R-02	35.88"	95.88"	ര്∫് 36"w x 96.75"h x 15.75"d
Rectangle 03	VF-ESS-LB-R-03	47.88"	71.88"	ര്വ് 48"w x 72.75"h x 15.75"d
Rectangle 04	VF-ESS-LB-R-04	47.88"	95.88"	ര്വ് 48"w x 96.75"h x 15.75"d
Square 01	VF-ESS-LB-S-01	95.88"	95.88"	ര്_ 96"w x 96.75"h x 15.75"d
Rectangle 05	VF-ESS-LB-R-05	119.88"	95.88"	ര്വ് 120"w x 96.75"h x 15.75"d
Rectangle 06	VF-ESS-LB-R-06	244.13"	100.5"	ര്വ് 240.5"w x 97"h x 15.75"d





Slim & Senmless

#### VECTOR FAST FRAME<sup>™</sup> BANNERS



- collapsible, slim silver SEG frame
- assembles in seconds
- seamless and easy to change SEG push-fit graphics
- Front and back graphics available
- Two graphic material options available
- Highly portable and breaks down easy
- Includes carry bag
- One year limited warranty against manufacturer defects

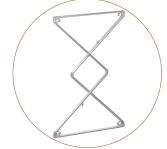
Size Options

name	code	graphic width	graphic height	assembled dimensions
Banner 01	VFF-01-F	39.19"	94.31"	ര്വ് 39.37"w x 94.5"h x 15.75"d
Banner 02	VFF-02-F	47.13"	94.31"	j∫_ 47.24"w x 94.5"h x 15.75"d



innovative & collapsible SEG frame system





assembles in seconds!



highly portable and breaks down easily into carry bag



light it up!

#### VECTOR FAST FRAME™ LIGHT BOX

Details

- collapsible, slim light box banner
- magnetized sides allow you to connect banners side by side
- assembles in seconds
- seamless and easy to change SEG push-fit graphics
- silver frame
- front and back graphics available
- two backlit graphic material options available
- highly portable and breaks down easy
- includes carry bag
- five year LED light warranty
- one year limited warranty against manufacturer defects



name	code	graphic width	graphic height	assembled dimensions
Light Box 01	VFF-LB-01-F	39.19"	78.56″	ര്_ 39.4"w x 79.5"h x 15.75"d





magnetized sides allow you to connect banners side by side

#### VECTOR FAST FRAME™ BACKLIT COUNTER



- collapsible light box counter with lights pre-attached to the frame
- comes with pre-attached black countertop
- assembles in minutes
- seamless and easy to change SEG push-fit graphics
- front and back graphics available
- two backlit graphic material options
- highly portable and breaks down easy
- includes rolling carry bag
- five year LED light warranty
- one year limited warranty against manufacturer defects

name	code	graphic width	graphic height	assembled dimensions
Backlit Counter	VFF-CT-BL	39.25"	39.25"	39.37"w x 40"h x 15.7"d

NEW S 🗅 🕀







aptivating & Durable

Hanging banners are ideal for promoting events, advertising or branding in any indoor or outdoor environment. Banners are available in custom sizes ranging from minimum 2' wide/high to maximum 10' wide/high. Choose from several finishing options described below.

indoor borners



13 OZ. VINYL SINGLE-SIDED Durable and lightweight

outdoor borners



8 OZ. MESH VINYL SINGLE-SIDED

Banners allow wind to stream through for durability.



FABRIC SINGLE-SIDED Choice of Display Poly or Oxford fabric



#### 13 OZ. SCRIM VINYL SINGLE-SIDED & 18 OZ. SCRIM VINYL SINGLE & DOUBLE-SIDED

Durable and weather-resistant, scrim hanging banners are ideal for long-term outdoor use.

Offered in a wide selection of sizes, materials and styles to fit your advertising needs!



6.5 OZ. OUTDOOR CANVAS SINGLE-SIDED Water and UV resistant











OUTDOOR FINISHING STYLES

rope &



Promote & Capture Altertion

Outdoor events such as festivals, street fairs, arts and craft shows and sporting events are perfect opportunities for promotional tents and signage to clearly display your company name, brand and message to attract visitors and buyers. Choose from off-the-shelf tents and related accessories, flags and portable billboards to make your event a success.



Altract and engage visitors at any outdoor event!

## Zoom Popup Tents



#### 10' ECONOMY (STEEL)

- black powder-coated economy frame with square leg
- opens to a base size of 9.8' x 9.8'
- hardware only kit includes frame, stakes, guy lines and
- rolling carry bag - canopy kits include canopy (standard colors or custom printed), hardware frame, stakes, guy lines and rolling carry bag

name	code				
Hardware only kit	TNT-E-3X3-SQ-3				
Kit with canopy	TNT-E-3X3-SQ-2-G				
Stock canopy only	ZM-TNT-3MX3M-CAN-(COLOR)				
Printed canopy only	TNT-3X3-CAN-G				
Full wall kit	TNT-3X3-FWL-G – sold separately				
Half wall kit	TNT-3X3-HLF-K-G – sold separately				



#### 10' STANDARD (ALUMINUM)

- rust-resistant silver aluminum frame with hex leg
- opens to a base size of 9.8' x 9.8'
- hardware only kit includes frame, stakes, guy lines and rolling carry bag
- canopy kits include canopy (standard colors or custom printed), hardware frame, stakes, guy lines and rolling carry bag

name	code			
Hardware only kit	TNT-S-3X3-HEX-FRM			
Kit with canopy	TNT-S-3X3-HEX-G			
Stock canopy only	ZM-TNT-3MX3M-CAN-(COLOR)			
Printed canopy only	TNT-3X3-CAN-G			
Full wall kit	TNT-3X3-FWL-G - sold separately			
Half wall kit	TNT-3X3-HLF-K-G - sold separately			

Compies, half and full walls are water-resistant!



all 10' & 20' tents available fully printed & with stock



Zoom™ Light Kit attaches to 5′, 10′ & 20′ Economy tents with magnets and Standard tents with hook & loop - see p. 174 for more details



10' & 20'w tents come in









#### 20' STANDARD (ALUMINUM)

- 20' opens to a base size of 9.8' x 19.6'
- rust-resistant, lightweight aluminum frame is completely
- self-contained with no loose parts
- hex leg

name	code
Hardware only kit	TNT-S-3X6-HEX
Kit with canopy	TNT-S-3X6-HEX-G
Stock canopy only	ZM-TNT-3MX6M-CAN-(COLOR)-3
Printed canopy only	ZM-TNT-3MX6M-CAN-G
Full wall kit	TNT-S-3X6-FWL-G
Half wall kit	TNT-S-3X6-HWL-K-G



#### 5' ECONOMY (STEEL)

- opens to a base size of 4.7' x 4.7'
- black powder coated economy steel tent frame is completely self-contained with no loose parts
- square leg
- custom printed canopy is water and UV-resistant
- hardware kit includes frame, stakes, guy lines and rolling carry bag
- canopy kits include custom printed canopy, hardware frame, guy lines and rolling carry bag

name	code
Hardware only kit	TNT-E-1.5-FRM-SQ-3
Kit with canopy	TNT-E-1.5-SQ-2-G
Printed canopy only	TNT-1.5-CAN-G
Full wall kit	TNT-1.5-FWL-G

Accessorize



#### STOCK HALF & FULL WALLS

- compatible with both Zoom<sup>™</sup> Standard and Economy tent frames
   half wall kit includes half wall panel (stock or custom print), half wall pole and two brackets (10' & 20' tents only)
- full wall kits include full wall panel (stock or custom print)
- canvas cannot be printed on; panels are water and UV resistant

four stock colors to choose from!





optional flag accessory attaches to any upright pole of any Zoom Popup Tent



Outdoor Tents & Displays



#### ZOOM<sup>™</sup> FLEX TENT



- opens to a size of 8.6' x 8.6'
- comes with fiberglass poles, ground stakes and canopy
- custom printed canopy is mesh fabric
- withstands winds up to 15 mph
- add stackable bases for extra stability
- includes carry bag



<image><image>

**Outdoor Displays** 

Popup Barth Collapsible Courter

The portable Popup Bar<sup>™</sup> is an expandable, wheeled sampling and serving station perfect for any event—indoor or outdoor! The pre-assembled aluminum frame comes together by unfolding the legs and inserting the interior shelf panels. Fully-customized fabric graphics on the front and sides will win visitors over as you provide an effortless serving experience.



Simple assembly!







zipper enclosed storage space



use as a cart



add an accessory header to mini and large





Tails

- portable, pre-assembled aluminum frame
- zipper-enclosed storage space
- printable graphics on sides & front, attached by hook and loop
- locking wheel casters
- kit includes frame, graphics, two shelves and carry bag
- optional accessory headers that attach to the top of the mini & large Popup bars
- graphic header measure 16" graphic height

Size Options

size	code	assembled dimensions
popup bar mini	PBFM902-B	്ര_ 23.94"w x 36.63"h x 20"d
popup bar large	PBFL301-B	40.13"w x 36.5"h x 20.06"d
popup bar mini header	PBFM902-B-HDR	്വ_ 22.13"w x 59.52"h x 1.18"d
popup bar large header	PBFL301-B-HDR	စြဲ_ 38.233"w x 59.52"h x 1.18"d



Zoom Flex Flags

Details

- can be used indoors or outdoors
- comes in four shapes: teardrop, feather, straight & edge
- graphic rotates in wind
- water ring base support adds stability to cross base (optional upgrades)
- graphic printed on flag material
- double-sided graphic available
- includes ground stake; various base options available

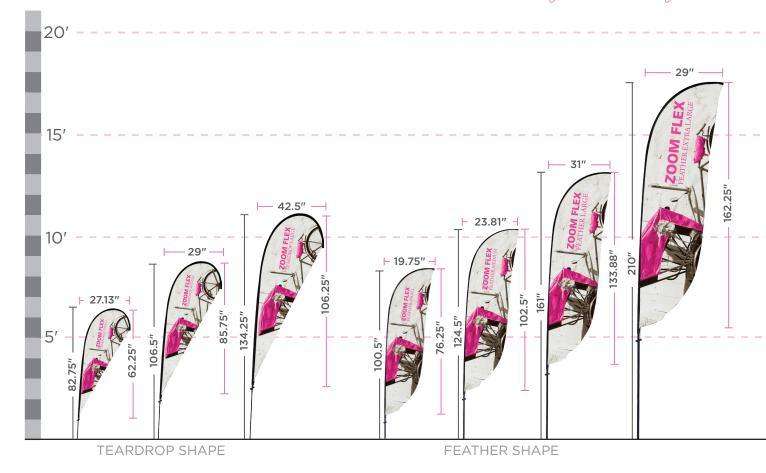
size	hardware code	assembled dimensions
small flag - teardrop, feather, straight	ZOOM-FLX-SM	စြ_ 46" - 64"w x 84.13" - 113.13"h x 1.75"d
medium flag - teardrop, feather, straight	ZOOM-FLX-M	စြဲ_ 46" - 64" w x 116.13" - 138.63"h x 1.75"d
large flag - teardrop, feather, straight	ZOOM-FLX-LG	စြ္ 46" - 64"w x 160.13" - 178.38"h x 1.75"d
extra large flag - feather, straight	ZOOM-FLX-XL-2	ര്_ 34.63"w x 222.5"h x 1.75"d
small flag - edge	ZOOM-FLX-SM-E	စြဲ_ 46" - 64"w x 84.13" - 113.13"h x 1.75"d
medium flag - edge	ZOOM-FLX-M-E	စြဲ_ 46" - 64"w x 116.13" - 138.63"h x 1.75"d
large flag - edge	ZOOM-FLX-LG-E	ര്വ് 46" - 64"w x 160.13" - 178.38"h x 1.75"d
extra large flag - edge	ZOOM-FLX-XL-E	



shown with optional cross base & water ring base support

large

extra large





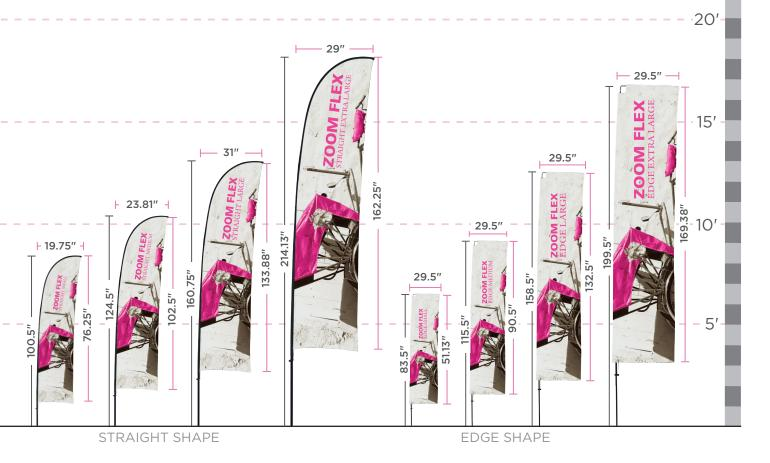
Zoom Flex Flag

#### ZOOM<sup>™</sup> BASE OPTIONS



ſ			
	name	code	assembled dimensions
	cross base	ZM-FLX-CB	ര്]_ 31"w x 6.75″h x 24"d
	square steel base	ZM-FLX-SQ	j 17.75″w x 5″h x 17.75″d
	fillable ground base	ZM-FLX-FB	ര്വ് 19.7"w x 10.25"h x 19.7"d
	auger base	ZM-FLX-AGR	ര്_ 8.88"w x 21.75"h x 3.75"d
	ground stake (included)	ZM-FLX-STK	ര്_ 23.75"w x 1.75"h x 1.25″d
	drive-over base	ZM-FLX-DO	ര്വ് 23.62"w x 5.71"h x 7.87"d
	water ring base support	ZM-FLX-WR	ര്വ് 20.28"w x 5"h x 20.28"d
	stackable base	ZM-FLX-STCK-BASE	j_ 25"w x 11"h x 25″d

\*not to exact scale, refer to graphic templates





Signage u door (

Great for outdoor sporting events and arenas, concerts, festivals and more. Outdoor display products are strong, solid, stable, wind-resistant and durable. Graphics are long-lasting and can endure exposure to outdoor elements.



### WIND DANCER MINI

- adjustable graphic height = up to 6'
- approximate max height = 8.3'
- economy outdoor flag

name

wind dance mini

- plastic pole, easy push-fit assembly
- hollow plastic base can be filled with water or sand

assembled dimensions

(õ\_ 16.31"w x 56" - 100.32"h x 16.31"d

- double-sided graphic available

WIND-MIN

code

J'	ND DANCER LI	
H	IM	
		1

· · · ·

#### WIND DANCER LT

- adjustable graphic height = up to 8'8"
- approximate max height = 13.5'
- hollow plastic base can be filled with water or sand
- double-sided graphic available
- optional carry bag

name	code	assembled dimensions
wind dancer It	WIND-LT	ര്വ് 36"w x 116" - 162"h x 25.5"d



#### WIND DANCER

- adjustable graphic height = up to 12'
- approximate max height = 17.5'
- flag is approximately 43" wide
- hollow plastic base can be filled with water or sand
- double-sided graphic available
- optional carry bag

name	code	assembled dimensions
wind dancer	WIND-MX	ര്_ 36"w x 209"h x 36"d



#### SWING SIGN

- visual graphic area = 19.63"w x 29.5"h
- single or double-sided graphic, printed on 6mm PVC
- black, steel portable sign with integrated wheeled base
- hollow plastic base can be filled with sand or water
- double-ring mounting system holds graphic in place while allowing it to swing

name	code	assembled dimensions	
swing sign	SWING-SIGN	ര്_ 24.5"w x 39"h x 15.75"d	



#### WHIRLWIND

- front-loading snap frames constructed from aluminum & powder-coated steel
- single or double-sided
- includes clear lens cover
- dual-spring design flexes to withstand wind gusts
- compact durable base can be filled with water or sand for extra stability
- integrated wheel set
- name
   code
   assembled dimensions

   whirlwind
   WHRL-WND-2
   @\_\_\_\_\_\_30.75"w × 44.12"h × 19.5"d



#### BARRICADE COVERS

- double-sided barricade covers, offered in two widths, 6ft and 8ft
- offered in your choice of Power Stretch Dye-sublimated fabric or UV printed Outdoor Canvas
- can be used indoors and outdoors
- cover only; barricade hardware not included
- cover includes two, 2 x 2 notches on one side, two zippers on the other side, open bottom

size	code	assembled dimensions	
72"w x 36"h	C-BRC-72X36-PS-G-W C-BRC-72X36-OD-GDBL	72"w x 36"h x 0.5"d	
97"w x 36"h	C-BRC-97X36-PS-G-W C-BRC-97X36-OD-GDBL	രി_ 97"w x 36"h x 0.5"d	





uldoor





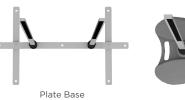








base options





Choose your sign and base shape!

#### CONTOUR

- two printed graphics (front & back) available in six unique shapes
- choose from plate base or hollow, fillable base with dual-spring design to flex and withstand wind gusts
- hollow, fillable base can be filled with water or sand for added stability
- graphics easily secure to either base using hook & loop

code	assembled dimensions
CONTOUR-01-G	്ര_ 34.75"w x 70"h x 18.75"d
CONTOUR-02-G	∑_ 45.88"w x 38.25"h x 23.62"d
CONTOUR-03-G	രി_ 30.38"w x 80.5"h x 18.75"d
CONTOUR-04-G	രി_ 39.37"w x 75"h x 23.62"d
CONTOUR-05-G	്ര_ 37"w x 48.5"h x 18.75"d
CONTOUR-06-G	രി_ 39.37"w x 65"h x 23.62"d
	CONTOUR-01-G CONTOUR-02-G CONTOUR-03-G CONTOUR-04-G CONTOUR-05-G



#### APEX

- double-sided plastic A-frame
- printed directly on the plastic for a smooth look
- for indoor or outdoor use

name	code	assembled dimensions
apex	APEX	j_ 31"w x 6.75"h x 24"d



#### ACE-2

- visual graphic area = 28.87"w x 35"h
- double-sided aluminum A-frame sign holder with black plastic corner grips
- clear dry erase graphic lenses included
- front-loading snap frames for easy
- graphic swaps
- quick, toolless assembly

name	code	assembled dimensions
ace-2	ACE-2	ര്]_ 31"w x 6.75"h x 24"d



#### ACE ECO

- foldable, economy aluminum A-frame signchoice of printed 6mm PVC boards and/or
- dry erase boards - boards slide in at the top of the frame
- boards slide in at the top of the frame
- can be used indoors and outdoors
- quick, toolless assembly

name	code	assembled dimensions
ace eco	ACE-ECO	രി_ 31"w x 6.75"h x 24"d



Juldoor Signage

Outdoor display products are strong, solid, stable, wind-resistant and durable. Graphics are long-lasting and can endure exposure to outdoor elements.

#### THUNDER



#### 

- double-sided outdoor retractable banner stand
- large twist-lock feet
- stakes included to secure to ground
- snap-top graphic rail
- 3-piece bungee pole

code	assembled dimensions		
THUNDER-1	35.06"w x 82.75"h x 29"d		

#### MONSOON



- visual graphic area = approx. 92.125"w x 32"h
- semi-portable single or double-sided billboard
- easy grommet graphic attachment
- includes ground stakes & bungee rope
- comes with carry case

code	assembled dimensions
MONSN-2	ര്വ് 98.43"w x 37.99"h x 25.2"d

#### BLIZZARD





- max width x min height: 40"w x 57"h
- min width x max height: 23.5"w x 80"h
- max width x max height: 40"w x 74.5"h
- min width x min height: 23.5"w x 63.25"h
- hollow base can be filled with either water or sand as weighing agent
- easy grommet graphic attachment

code	assembled dimensions
BLZD	စြ_ 23.5" - 48"w x 63.25" - 74"h

#### STOWAWAY



\_\_\_\_

- lightweight, high visual-impact display stand
- indoor/outdoor use
- carbon fiber bungee poles easily assemble
- includes ground stakes and carry case
- no tools required
- custom printed graphics

code	assembled dimensions
STOW-3-S	ര്_ 75.5"w x 37"h x 24"d
STOW-3-L	ര്വ് 97.5"w x 50"h x 34"d
STOW-3-XL	ര്_ 134"w x 63"h x 43"d



Dutotoor Signag

#### ZOOM™ FLEX OUTDOOR BILLBOARD



#### 

- heavy-duty tubular frame with flexible fiberglass poles at the top

- single or double-sided mesh pillowcase fabric graphic slips over frame (no base or bag, packs in box)

- includes two bags to add weight for stability

code	assembled dimensions
ZOOM-FLX-OD-BB	ര്വ് 106"w x 78.74"h x 32"d

#### TWIRL



- lightweight, fiberglass rod frame
- double-sided pillowcase fabric graphic

- ground stake connection allows for twirl movement

name	code	assembled dimensions
twirl	TWIRL	ര്വ_ 26.41"w x 79"h x 1"d

#### ZOOM<sup>™</sup> FLEX ARCH



- perfect for outdoor races, cross country events, finish lines

- arch shaped flexible fiber poles hold flag graphic
- stakes included

- add sturdy sand or water fillable bases for more stability

code	assembled dimensions
ZOOM-FLX-ARCH	ര്]_ 114"w x 113.85"h x 1.75"d

#### PARKWAY



- withstands winds up to 38 MPH

- single or double span street pole banner

code	assembled dimensions
PKWY-S-SPN-3	စြ_ single span: 32"w x 60"h
PKWY-D-SPN-3	စြ_ double span: 67"w x 60"h



Table Throws & Runners

#### FULLY PRINTED TABLE THROW

- complete your presentation with a 4', 6' or 8' full or economy premium printed table throw
- lends a polished appearance to any display
- maximize your advertising with additional space to display your message

size	code	assembled dimensions
4' full	TBL-T-4-F	<u>ெ</u> 48"w x 30"h x 24"d
4' economy	TBL-T-4-E	<u>ெ</u> 48"w x 30"h x 24"d
4' full (48"w x 36"h)	TBL-T-4-36-F	ര്വ് 48"w x 36"h x 24"d
6' full	TBL-T-6-F	ര്_ 72"w x 30"h x 30"d
6' economy	TBL-T-6-E	ര്_ 72"w x 30"h x 30"d
8' full	TBL-T-8-F	ര്വ് 96"w x 30"h x 30"d
8' economy	TBL-T-8-E	ര്വ_ 96"w x 30"h x 30"d

		8' economy	TBL-T-8-E	ര്_ 96"w x 30"h x 30
	Economy table thr	oWS		IT
Q	have a shortened be	nck.	7	

#### CONVERTIBLE TABLE THROW

- printed throw converts quickly and easily to fit both a 6' and 8' table
- hook and loop tabs make conversion simple

size	code	assembled dimensions
full - fits 6' & 8' table	TBL-T-FC	ര്വ് 70" - 96"w x 30"h x 30"

size	code	assembled dimensions
full - fits 6' & 8' table	TBL-T-FC	ര്വ് 70" - 96"w x 30"h x 30"d
economy - fits 6' & 8' table	TBL-T-EC	70" - 96"w x 30"h x 30"d

#### TABLE RUNNERS

- accent your solid colored table throw with a full color printed runner
- available in four widths

size	code	assembled dimensions
24" full	TBL-R-24-F	စြ_ 24"w x 84"h
24" economy	TBL-R-24-E	ര്വ് 24"w x 62.75"h
30" full	TBL-R-30-F	ര്_ 30"w x 84"h
30" economy	TBL-R-30-E	ര്വ് 30"w x 62.75"h
36" full	TBL-R-36-F	36"w x 84"h
36" economy	TBL-R-36-E	ல் 36"w x 62.75"h
60" full	TBL-R-60-F	ര്വ_ 60"w x 84"h
60" economy	TBL-R-60-E	60"w x 62.75"h







Ser WIDE TABLE RUNNER

Fully printed excellent quality!



Table Throws & Runners

#### STRETCH TABLE THROW



- tailored to fit 4', 6' & 8' tables top to bottom
- optional carry bag available
- stretch fabric dye-sublimated printed table throw lends a stylish look to any display
- zipper in the back provides access to underneath the table

size	code	assembled dimensions
4' full	TBL-SW-4-F	ര്]_ 48"w x 30"h x 24"d
4' full (48"w x 36"h)	TBL-SW-4-36-F	<u>ြ</u> 48"w x 36"h x 24"d
6' full	TBL-SW-6-F	ര്വ് 72"w x 30"h x 30"d
8' full	TBL-SW-8-F	ര്വ_ 96"w x 30"h x 30"d



Water and spill resistant!

> OUTDOOR Table Throw

FITTED TABLE THROW



- form fitted to fit 4', 6' & 8' tabletops
- optional carry bag available
- fitted fabric dye-sublimated printed table throw lends a polished look to any display

size	code	assembled dimensions
4' full	TBL-FITTED-4-F	စြ_ 48"w x 30"h x 24"d
4' full (48"w x 36"h)	TBL-FITTED-4-36-F	စြ_ 48"w x 36"h x 24"d
4' economy	TBL-FITTED-4-36-E	စြ_ 48"w x 30"h x 24"d
6' full	TBL-FITTED-6-F	စြ_ 72"w x 30"h x 30"d
8' full	TBL-FITTED-8-F	ര്_ 96"w x 30"h x 30"d

#### ROUND TABLE THROWS

- tailored to fit round tables
- printed on premium dye-sublimated fabric

- all options lend a stylish and polished look to any event

size	code	assembled dimensions
30" dia., 30"h - draped, fitted & stretch	RND-TBL-T-30X30 RND-TBL-FT-30X30 RND-TBL-SW-30X30	O_ Draped: 16"w x 24"d Fitted, Top: 26"w x 26"d, Front: 16"w x 26"d Stretch, Top: 26"w x 26"d, Front: 9"w x 20"d
30" dia., 42"h - draped, fitted & stretch	RND-TBL-T-30X42 RND-TBL-FT-30X42 RND-TBL-SW-30X42	O_ Draped: 16"w x 36"d Fitted, Top: 26"w x 26"d, Front: 16"w x 36"d Stretch, Top: 26"w x 26"d, Front: 9"w x 20"d
48" dia., 30"h - draped, fitted & stretch	RND-TBL-T-48X30 RND-TBL-FT-48X30	ⓒ_ Draped: 20"w x 24"d Fitted, Top: 44"w x 44"d, Front: 20"w x 26"d
60" dia., 30"h - draped, fitted & stretch	RND-TBL-T-60X30 RND-TBL-FT-60X30	စြဲ့ Draped: 30"w x 24"d Fitted, Top: 56"w x 56"d, Front: 30"w x 26"d

#### OUTDOOR TABLE THROW

- form fitted to fit 6' & 8' tabletops

- UV printed on outdoor canvas; remains on the table even in windy conditions

- water and spill resistant

- lends a polished look to any outdoor event or display

size	code	assembled dimensions
6' full	TBL-ODC-FITTED-6-F	ര്_ 72"w x 30"h x 30"d
8' full	TBL-ODC-FITTED-8-F	j 96"w x 30"h x 30"d



-olding Panel Tabletop Displays

Having a small space does not mean you cannot make a big impact! Tabletop displays are lightweight, highly portable and ideal for adding "WOW" factor to any 4', 6' or 8' long standard table display.

#### HORIZON™ TABLETOP DISPLAYS

- main panel sizes approximately = 23.5"w x 35.5"h

- custom sized panel displays are available
- shown with optional detachable graphics
- available in a variety of fabric color options shown below



#### POPULAR TABLETOP DISPLAYS

Tabletop versions of the highly popular expandable Hopup™, Embrace™, Xclaim™ and Coyote™ fabric displays are available, providing numerous stylish options to choose from!



Hopup 5' Straight



Embrace 5' Straight



Xclaim 5' (Kit 02)



Coyote 6'



Tabletop Displays

#### VOYAGER™ FOLDING PANELS

The Voyager<sup>™</sup> has been specially developed as a briefcase style tabletop display and is a great choice for promotions on the go. It has a rigid, thermo formed ABS exterior and a black, hook and loop friendly fabric interior. Detachable graphics allow for easy message changes! Headers shown are an additional option. Extra graphics can be stored in the display case and packed away for easy storage.

#### MINI KIT

## Image: State State

#### SUPREME KIT



#### MAXI KIT



#### MONSTER KIT





#### MEGA KIT



size	code	assembled dimensions
mini kit (small, 5 lbs.)	VY-1	Open: 48"w x 18"h Closed: 24"w x 18"h
maxi kit (medium, 6.5 lbs.)	VY-2	Oren: 48"w x 24"h Closed: 24"w x 24"h
mega kit (large, 8.25 lbs.)	VY-3	Open: 48"w x 32"h Closed: 24"w x 32"h
supreme kit (x-large, 8.25 lbs.)	VY-4	Open: 64"w x 24"h Closed: 32"w x 24"h
monster kit (xx-large, 10 lbs.)	VY-5	Open: 64"w x 32"h Closed: 32"w x 32"h

#### VOYAGER CARRY BAG





size	code
mini kit bag	VY-1-BG
maxi kit bag	VY-2-BG
mega kit bag	VY-3-BG
supreme kit bag	VY-4-BG
monster kit bag	VY-5-BG



VOYAGER



## YOUNG PROFESSIONAL

# HOPUPIM Tension fabric displays



Fast & Dynamic

The Hopup<sup>™</sup> is one of the most dynamic and popular large format graphic displays due to its maximum impact with minimal effort. Hopup Tension Fabric Displays come in a variety of sizes and are offered in straight and curved frames with and without endcaps. Hopups require no tools for assembly, are lightweight and highly portable and they pack away as easy as they set up!

Two choices of frame shape


STRAIGHT OR CURVED





two choices of graphic style

WITH OR WITHOUT ENDCAPS





quickly & easily snap locking arms into place



carry bag included with most kits



hook & loop graphic is pre-attached on sizes 12ft & smaller, making setup simple



add a counter - the perfect addition to any Hopup backwall display



display pops up in minutes



optional upgrade - Lumina 200 light





Choose a size that's right for you!



TABLETOP

FLOOR BACKWALL

EXTRA LONG

Size Options

size	code	assembled dimensions
2 1/2' tabletop	HOP-1X1FG-S-1 HOP-1X1FGE-S-1	Straight: 31"w x 31"h x 12.25"d
5' tabletop	HOP-2X1FG-S/C-1 HOP-2X1FGE-S/C-1	O Straight: 60.5"w × 31"h × 12.25"d Curved: 64"w × 31"h × 18"d
5' tabletop	HOP-2X2FG-S/C-1 HOP-2X2FGE-S/C-1	O Straight: 60.5"w × 60.5"h × 12.25 Curved: 64"w × 60.5"h × 18"d
7 1/2' tabletop	HOP-3X2FG-S/C-1 HOP-3X2FGE-S/C-1	O Straight: 89.5"w x 60.5"h x 12.25 Curved: 92"w x 60.5"h x 23"d
2 1/2' full height	HOP-1X3FG-S-1 HOP-1X3FGE-S-1	ြ_ Straight: 31"w x 90"h x 29"d
5' full height	HOP-2X3FG-S/C-1 HOP-2X3FGE-S/C-1	O Straight: 60.5"w x 90"h x 29"d Curved: 64"w x 89"h x 18"d
7 1/2' full height	HOP-3X3FG-S/C-1 HOP-3X3FGE-S/C-1	O Straight: 89.5"w × 90"h × 29"d Curved: 92"w × 89.5"h × 23"d
7 1/2' extra tall	HOP-3X4FG-S/C-1 HOP-3X4FGE-S/C-1	Straight: 90"w x 119"h x 29"d Curved: 92"w x 119"h x 23"d

size	code	assembled dimensions
10' full height	HOP-4X3FG-S/C-1 HOP-4X3FGE-S/C-1	Straight: 119" w x 90" h x 29" d Curved: 116.25" w x 89.5" h x 33" d
10' extra tall	HOP-4X4FG-S/C-1 HOP-4X4FGE-S/C-1	
12 1/4' full height	HOP-5X3FG-S/C-1 HOP-5X3FGE-S/C-1	
12 1/4' extra tall	HOP-5X4FG-S/C-1 HOP-5X4FGE-S/C-1	O Straight: 147.8" w x 119"h x 29"d Curved: 136.5" w x 119"h x 42"d
15' full height	HOP-6X3FG-S/C-1 HOP-6X3FGE-S/C-1	⊙_, Straight: 178"w x 90"h x 29"d Curved: 154"w x 89.5"h x 61.25"d
20' full height	HOP-8X3FG-S-1 HOP-8X3FGE-S-1	ര്] Straight: 235.43"w x 90″h x 29"d
30' full height	HOP-12X3FG-S-1 HOP-12X3FGE-S-1	<u>ြ</u> Straight: 352.28"w x 90"h x 29"d

additional sizes available

#### HOPUP™ COUNTER





- includes clear internal shelf
- top available in four color options



#### Hopup counter tops are available in your choice of four color options





Accessorize


#### HOPUP<sup>™</sup> DIMENSION KITS



#### KIT 01

- 7 1/2' full height straight backwall
- 2 stand-off rigid graphic accents with literature holders
- monitor\* mount supports 23" monitor, max weight = 30 lbs
- 2 x LED lights

size	code	assembled dimensions
7 1/2' full height	HOP-DIM01-3X3FG-S HOP-DIM-01	ര്∟ 12"w x 37"h x 4.5"d



#### KIT 03

- 10′ full height straight backwall
- accessory counter features:
- monitor\* mount supports 40" monitor, max weight = 50 lbs
- counter top holding max weight of 35 lbs - printed fabric graphic and literature holder
- 2 x LED lights


size	code	assembled dimensions
10' full height	HOP-DIM03-4X3FGE-S HOP-DIM-03	ര്] 34"w x 90.38"h x 11.25"d



#### KIT 02

- 7 1/2' full height straight backwall
- stand-off counter supports max 35 lbs
- counter features graphic and literature holder
- monitor\* mount supports 23" monitor, max weight = 30 lbs
- 2 x LED lights

size	code	assembled dimensions
7 1/2' full height	HOP-DIM02-3X3FG-S HOP-DIM-02	ര്വ് 36"w x 36.5"h x 12.5"d



#### KIT 04

- 10' full height straight backwall

- standoff counter features:
  - fabric graphic messaging area (top)
  - printed fabric graphic (bottom)
  - counter top holding max weight of 35 lbs


- 2 x LED lights

size	code	assembled dimensions
10' full height	HOP-DIM04-4X3FGE-S HOP-DIM-04	ര്]_ 30"w x 90.38"h x 11.25"d



Fast & Easy

The Hopup<sup>™</sup> Lite features an economy, lightweight collapsible frame, yellow locking arms and a front only or full-fitted fabric graphic. Hopup Lite is available in 7 ½' and 10' wide straight configurations and comes with a soft carry bag. No tools are required for assembly, simply expand the frame, lock the arms and go!



comes in two sizes

Afast, economy collapsible display



lightweight frame assembles without tools



quickly & easily snap locking arms into place



hook & loop graphic is pre-attached, making setup simple

Size Options

size	code	assembled dimensions
7 1/2' full height	HOP-LITE-3X3-FG-S HOP-LITE-3X3-FGE-S	ര്∟ 89.25"w x 89.5"h x 12"d
10' full height	HOP-LITE-4X3-FG-S HOP-LITE-4X3-FGE-S	ര്ര്, 118.5"w x 89.5"h x 12"d

#### BACKLIT HOPUP™

- lightweight silver frame
- supports an integrated full-fitted fabric graphic mural with end caps and includes back liner
- available in 5' Tabletop, 2 1/2', 7 1/2' or 10' full height sizes (straight only)
- patented LED lights connect easily to scissors on top & bottom for even light distribution
- comes in an OCX molded case

four sizes to choose from!




quickly & easily snap locking arms into place



simple LED light attachment to frame





Size Options

size	code	assembled dimensions
5' tabletop kit	HOP-2-BL-2X2-S	ര്]_ Straight: 60.5"w x 31"h x 12"d
2 1/2' kit	HOP-2-BL-1X3-S	ര്വ_ Straight: 31"w x 90"h x 29"d
7 1/2' kit	HOP-2-BL-3X3-S	ര്വ_ Straight: 89.5"w x 90"h x 29"d
10' kit	HOP-2-BL-4X3-S	ര്വ_ Straight: 119"w x 90"h x 29"d








Sleek & Senmless


Embrace<sup>™</sup> is one of the sleekest collapsible portable displays and it delivers style with minimal effort. Embrace Fabric Displays come in a variety of sizes and are offered with or without endcaps. Embrace requires no tools for assembly, is lightweight and highly portable. Embrace features crisp, straight edges due to the simple, push-fit SEG fabric graphic attachment.

Two choices of graphic style WITH OR WITHOUT ENDCAPS

Petrils

- lightweight anodized white frame
- stabilizer feet on all frames 3 quads high
- simple assembly
- perimeter channel bars connect to frame and hold push-fit fabric graphic
- crisp, push-fit SEG fabric graphic creates clean, straight edges; comes with front or fully fitted graphic (with end caps)
- carry bag included







quickly & easily snap locking arms into place



carry bag included with most kits



easy push-fit fabric graphics go into channel



add a counter - the perfect addition to any Embrace backwall display




clamps can be used to connect multiple walls



optional upgrade - Lumina 200 light

Choose a size that's right for you!





EXTRA LONG

TABLETOP

#### Size Options

size	code	assembled dimensions
2 1/2' tabletop	EMB-1X1FG-S EMB-1X1FGE-S	j 31.25"w x 31.38"h x 14.5"d
5' tabletop	EMB-2X1FG-S EMB-2X1FGE-S	[6] 59.81" w x 31.38" h x 14.5" d
5' tabletop	EMB-2X2FG-S EMB-2X2FGE-S	[O] 59.81" w x 60"h x 14.5" d
7 1/2' tabletop	EMB-3X2FG-S EMB-3X2FGE-S	ര്ര്, 88.5"w x 60"h x 14.5"d
2 1/2' full height	EMB-1X3FG-S EMB-1X3FGE-S	စြ္ 31.25"w x 88.94"h x 23.25"d
5' full height	EMB-2X3FG-S EMB-2X3FGE-S	စြ_ 59.81"w x 88.94"h x 23.25"d
7 1/2' full height	EMB-3X3FG-S EMB-3X3FGE-S	စြဲ_ 88.5"w x 88.94"h x 23.25"d

size	code	assembled dimensions
7 1/2' extra tall	EMB-3X4FG-S EMB-3X4FGE-S	jo_ 88.5"w x 118″h x 23.25″d
10' full height	EMB-4X3FG-S EMB-4X3FGE-S	(Õ] 88.5" w x 118" h x 23.25" d
10' extra tall	EMB-4X4FG-S EMB-4X4FGE-S	[6]_ 117" w x 118" h x 23.25" d
12 1/4' full height	EMB-5X3FG-S EMB-5X3FGE-S	စြ_ 146"w x 88.94"h x 23.25"d
15' wide	EMB-6X3FG-S EMB-6X3FGE-S	စြ_ 178"w x 88.94"h x 23.25"d
20' wide	EMB-8X3FG-S EMB-8X3FGE-S	စြ္ 230.31"w x 88.94"h x 23.25"d
30' wide	EMB-12X3FG-S EMB-12X3FGE-S	ര്ര_ 345.47"w x 88.94"h x 23.25"d

#### EMBRACE<sup>™</sup> COUNTER



- collapsible display counter
- includes internal shelf
- push-fit fabric graphics
- top available in four laminate finish options

code	assembled dimensions
EMB-CT EMB-CT-BL	ര്വ് 41"w x 40.5"h x 15.75"d

Embrace counter tops are available in your choice of four color options



Accessorize

#### EMBRACE MONITOR MOUNT





- monitor bracket supports 30 lbs
- compatible with Embrace frames 3 quads high - backwall not included

#### EMBRACE SHELVING







#### BRIDGE CONNECTOR

EMBRACE TABLE

EMBRACE

 bridge connector uses a simple S-shape connection

- accessory table includes frame, tabletop

and graphics (2 pieces) - tabletop offered in black - compatible with Embrace frames 3

- comes with carry bag

quads high - backwall not included

- simply slip on the frames
- and tighten
- two connectors recommended per side

- shelf supports 10 lbs
- compatible with Embrace frames 3 quads high
- perfect for displaying lightweight products or giveaways
- backwall not included
- comes with carry bag



#### BRIDGE LIGHT/LIGHT KIT



#### - illuminate the Embrace Bridge

- with a Light Kit
- call attention to your display and stand out
- kit includes 3 lights
- comes with carry bag

#### EMBRACE BRIDGE



#### bridge includes frame and graphics (2 pieces) compatible with Embrace frames 3 quads high accent adds dimension and additional messaging opportunity backwalls not included

- comes with carry bag

size	code	assembled dimensions
Embrace Monitor Mount	EMB-MM	ര്വ_ 24.48"w x 29.92"h x 2.76"d
Embrace Table	EMB-TBL-BLACK	ര്വ് 14.96"w x 38.66"h x 47.25"d
Embrace Shelving	EMB-EXT-SHLF-K-1 EMB-EXT-SHLF-K-2	ര്വ_ 26.41"w x 9.88"d
Embrace Bridge Connector	EMB-BRIDGE-CONNECTOR	O_ N/A
Embrace Bridge Light/ Light Kit	EMB-BRIDGE-LT EMB-BRIDGE-LT-KIT	ര്ര്_ 30"w x 1.5"h x 6"d
Embrace Bridge	EMB-BRIDGE	ര്_ 30.71"w x 7.90"h x 88.15"d

right & Impactful

The Backlit Embrace<sup>™</sup> display system is revolutionary! The patented light system is simple to use and provides bright, even light throughout the display. This display is guaranteed to attract attention at any trade show or in any interior space.







simple-to attach LED lights



easy push-fit fabric graphics go into channel

Details

patented LED lights are simple to attach & provide even, bright white lighting
lightweight, white aluminum frame (same frame as non-illuminated kits)
supports a single or double-sided backlit push-fit fabric graphic with end caps

- comes with OCX hard case for ultimate protection during transport & storage

Backlighting kits also available à la carte!

Size Options

TÃZ

size	code	assembled dimensions
5' tabletop	EMB-BL-2X2-S	ര്വ_ 59.81"w x 60"h x 14.5"d
2 1/2' full height	EMB-BL-1X3-S	j_ 31.25"w x 88.94"h x 23.25"d
5' full height	EMB-BL-2X3-S	j_ 59.81"w x 88.94"h x 23.25"d
7 1/2' full height	EMB-BL-3X3-S	j 88.5"w x 88.94"h x 23.25″d
10' full height	EMB-BL-4X3-S	117" w x 88.94"h x 23.25"d
12 1/4' full height	EMB-BL-5X3-S	ര്വ_ 146"w x 88.94"h x 23.25"d
20' wide	EMB-BL-8X3-S	j_ 230.31"w x 88.94"h x 23.25″d

Quick & Simple

The Embrace<sup>™</sup> Lite display features an economy, lightweight collapsible frame, channel bars that hold the push-fit fabric graphic and portable carry bag. Embrace Lite is available in 7½' and 10' wide sizes. No tools are required for assembly. Simply expand the frame, attach the channel bars, attach the fabric graphics and you're done!

An economy push-fit fabric display




lightweight frame assembles without tools



perimeter channel bars connect together with ease



stabilizer feet and carry bag included



Size Options

size	code	assembled dimensions
7 1/2' full height	EMB-LITE-3X3FG-S EMB-LITE-3X3FGE-S	စြ္ 88.5"w x 88.63"h x 13.54"d
10' full height	EMB-LITE-4X3FG-S EMB-LITE-4X3FGE-S	တြ_ 117.5" w x 88.63"h x 13.54"d







Polished & Versatile

The Xclaim™ fabric popup system features super stretch push-fit fabric graphics that come preattached to the collapsible frame to create sleek, polished displays. Displays are available in a variety of sizes and configurations, and the multitude of placement possibilities of the push-fit fabric graphics are endless and customizable! Using a lightweight magnetic collapsible frame, Xclaim displays require no tools for assembly, are portable, durable and set up and pack down fast.





frame is lightweight and portable



add an optional shelf, available in four color options



magnetic arms for simply assembly



lightweight & portable, making transport easy



graphics adhere to hubs using push-fit technology



optional upgrade - Lumina 200 light





Tabletop Lits





XCLM-2X2-K2



5' tabletop XCLM-2X2-K3



5' tabletop XCLM-2X2-K4

1.0			
	size	code	assembled dimensions
	5' tabletop	XCLM-2X2-K1	ര്വ_ 59.11"w x 59.42"h x 12.8"d
	5' tabletop	XCLM-2X2-K2	ര്വ_ 59.11"w x 59.42"h x 12.8"d
	5' tabletop	XCLM-2X2-K3	ര്വ് 59.11"w x 59.42"h x 12.8"d
	5' tabletop	XCLM-2X2-K4	ര്വ് 59.11"w x 59.42"h x 12.8"d



Full Height Li



2 1/2' full height display XCLM-1X3-K1



2 1/2' full height display XCLM-1X3-K2



2 1/2' full height display XCLM-1X3-K3



2 1/2' full height display XCLM-1X3-K4






size	code	assembled dimensions
2 1/2' full height	XCLM-1X3-K1	ര്_ 30.30"w x 88.23"h x 12.8"d
2 1/2' full height	XCLM-1X3-K2	ര്_ 30.30"w x 88.23"h x 12.8"d
2 1/2' full height	XCLM-1X3-K3	ര്_ 30.30"w x 88.23"h x 12.8"d
2 1/2' full height	XCLM-1X3-K4	ര്_ 30.30"w x 88.23"h x 12.8"d
5' full height	XCLM-2X3-K1	စြ_ 59.11"w x 88.23"h x 12.8"d
5' full height	XCLM-2X3-K1	ര്_ 59.11"w x 88.23"h x 12.8"d



Full Height #



7 1/2' full height display XCLM-3X3-K1




XCLM-3X3-K2



7 1/2' full height display XCLM-3X3-K3



LIFE



7 1/2' full height display XCLM-3X3-K4




64 XClaim<sup>™</sup> Fabric Popup

Full Height Li 8







XCLM-4X3-K2



size	code	assembled dimensions
7 1/2' full height	XCLM-3X3-K1	ര്_ 87.92"w x 88.23"h x 12.8"d
7 1/2' full height	XCLM-3X3-K2	ര്_ 87.92"w x 88.23"h x 12.8"d
7 1/2' full height	XCLM-3X3-K3	ര്_ 87.92"w x 88.23"h x 12.8"d
7 1/2' full height	XCLM-3X3-K4	ര്_ 87.92"w x 88.23"h x 12.8"d
7 1/2' full height	XCLM-3X3-K5	ര്_ 87.92"w x 88.23"h x 12.8"d
7 1/2' full height	XCLM-3X3-K6	ര്_ 87.92"w x 88.23"h x 12.8"d
10' full height	XCLM-4X3-K1	ര്_ 116.72"w x 88.23"h x 12.8"d
10' full height	XCLM-4X3-K2	ര്_ 116.72"w x 88.23"h x 12.8"d
10' full height	XCLM-4X3-K3	စြ_ 116.72"w x 88.23"h x 12.8"d






Full Height Li



IO' full height displa XCLM-4X3-K4



10' full height display XCLM-4X3-K5



10' full height display XCLM-4X3-K6



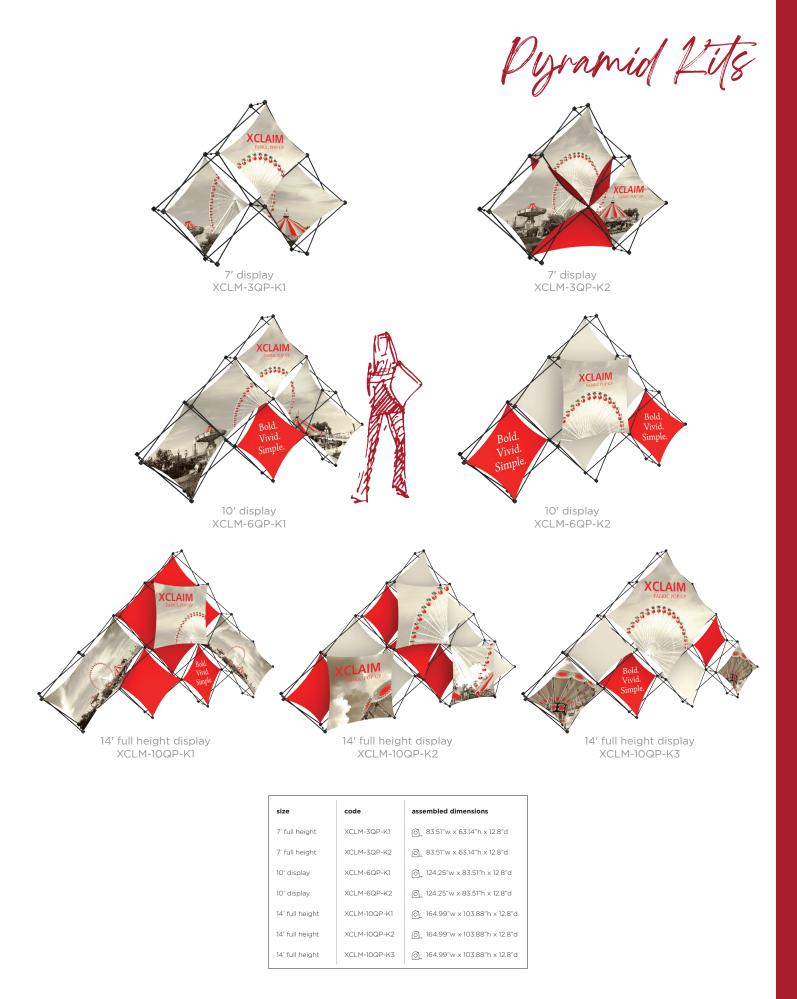
add an optional shelf, available in four color options



size	code	assembled dimensions
10' full height	XCLM-4X3-K4	ര്വ് 116.72"w x 88.23"h x 12.8"d
10' full height	XCLM-4X3-K5	ര്വ് 116.72"w x 88.23"h x 12.8"d
10' full height	XCLM-4X3-K6	ര്വ് 116.72"w x 88.23"h x 12.8"d

66 XClaim<sup>™</sup> Fabric Popup











Reliable & Durable

This fully magnetic popup display system provides a graphic or hook & loop receptive fabric backwall. Coyote™ popup displays require no tools for assembly, are portable, versatile, durable and easy to use. The Coyote line features a plethora of accessory options to add such as shelves, monitor mounts and case-to-counter conversion kits and graphics.





frame is lightweight and portable



magnetic arms for



rollable graphic panels adhere effortlessly using magnets

fabric choices

All Coyote popup display systems are available with printed graphic murals or "hook & loop-friendly" fabric panels of your choice. Actual fabric color may vary slightly.

**REGAL - SMOOTH EXHIBIT & DISPLAY FABRIC** 



R01 carbon R02 chrome R03 storm R28 azure blue

PREMIER - RIBBED EXHIBIT & DISPLAY FABRIC



R28 persian blue R29 beach R31 eco green R30 maroon



R02 steel R03 charcoal R15 cinder R01 lava



Si Popup Visplay



4'w tabletop COY-KKG-1X1-C



6'w tabletop COY-KKG-2X1-C



6'w tabletop COY-KKG-2X2-C



8'w tabletop COY-KKG-3X2-C



6'w full height slim-line display system COY-KKG-2X3-C



8'w full height standard display system COY-KKG-3X3-C

- Čž



10'w full height standard display system COY-KKG-4X3-C

Accessorize



### INTERNAL SHELF KIT

- presents products or literature
- comes with 2 clear acrylic shelves to be used horizontally or at 45° angles
- max capacity per shelf = 15 lbs, max per quadrant = 45 lbs
- for use with curved frame only
- lighting package available (not to be stored with display)



### MONITOR MOUNT

- fully integrates with straight or curved Coyote™ systems
- one panel cut to fit the monitor\*
- VESA bolt compatible
- max weight = 50 lbs
- LCD max size = 23"

Convertigour counter!





- premium latches for maximum strength
- roto molded transit case
- built in wheels, handle
- UPS approved
- optional wood counter available (see p. 176)



### ROLL WRAP

- available in carpet or graphic
- converts OCX to a counter
- polymer counter surface exposed
- optional wood counter top can be added in your choice of silver, black, mahogany or natural



STRETCH WRAP

- stretch fabric pullover

- converts OCX to a counter
- polymer counter surface covered by fabric

size/name	code	assembled dimensions
4' wide tabletop	COY-KKG-1X1-C	രി_ 45.5" w x 30.63"h x 12.5"d
6' wide tabletop	COY-KKG-2X1-C	ര്വ് 73"w x 30.63"h x 19.25"d
6' wide tabletop	COY-KKG-2X2-C	ര്] 73"w x 59.38"h x 19.25"d
8' wide tabletop	COY-KKG-3X2-C	ര്_ 97.25"w x 59.38"h x 25"d
6' wide full height	COY-KKG-2X3-C	ര്_ 73"w x 87.56"h x 19.25"d
8' wide full height	COY-KKG-3X3-C	ര്_ 97.25"w x 87.56"h x 25"d
10' wide full height	COY-KKG-4X3-C	118"w × 87.56"h × 36.5"d
	1	

size/name	code	assembled dimensions
internal shelf kit	COY-IS-CK	രി_ 73"w x 59.38"h x 19.25"d
monitor mount	COY-MM	ര്വ_ 97.25"w x 59.38"h x 25"d
ocx	OCX	രി_ 73"w x 87.56"h x 19.25"d
OCX roll wrap	OCX-C2C-G	ര്വ_ 97.25"w x 87.56"h x 25"d
OCX stretch wrap	OCX-SW-G	102"w x 87.56"h x 20.25"d


























Pimensional & Channel Letters

Enhance your brand name or message with dimensional letters! Dimensional letters and sign solutions are used in tradeshows and events and in all types of interior spaces. We offer a wide range of options to support your branding and messaging needs!

dimensional letters





# Material Options

Our expertly crafted dimensional letters are made with your choice of materials and are typically mounted individually to a wall or structure.

- acrylic
- PVC
- foam
- wood

Finishing Techniques

We can produce letters in all colors solid colors, woodgrains, you name it! The possibilities are endless.

- paint
- laminated
- foam

Mounting Options

Depending on the application for use, we will work with you to understand the best mounting option for the use and space.

- flush

- standoff
- temporary
- permanent
- adhesive/mechanical

Illumination

A glow will always set your brand apart from the rest! Illumination is a specialty, and we will collaborate with you to understand the type of glow and color that works best for your brand. White is always a popular choice, and we offer a plethora of other RGB color options as well.

components

channel letters

Channel letter signs are made of a combination of aluminum, acrylic and often times, LED light. We produce channel letters in all types of fonts, colors, and sizes for brand visibility and legibility.



We work with you to define a letter design that meets your branding needs, specs and requirements! We offer a variety of options and can help you choose what's right for the environment and application.

Options

Backlit

**Backlit Channel Letters** have LED lights at the back of letters that create a halo effect; choose any RGB color or White.



Face Lit Channel Letters are three-dimensional signs constructed with a translucent face, allowing LED lights to be installed inside. Choose any RGB color or White.

prque

**Opaque Channel Letters** are three dimensional letters without lights inside.



Nall Mounted Displays

Trappa Snap frames snap open from the front to allow quick and easy graphic changes. No tools are required. Comes standard with clear protective lenses, fully assembled and ready to hang.



- black or silver anodized finish with precision mitered corners
- spring loaded aluminum extrusions mounted to a high-impact polystyrene backer
- Trappa Frame edges snap open from the front to allow quick and easy graphic changes with no tools required
- available in a wide range of standard sizes & includes a clear anti-glare lens
- custom sizes also offered

code	insert size	assembled dimensions
TRP2-1-S/B	8.5"w x 11"h	ல் 9.75"w x 12.25"h
TRP2-2-S/B	11"w x 14"h	စြ_ 12.25"w x 15.25"h
TRP2-11-S/B	11"w x 17"h	O_ 12.25"w x 18.25"h
TRP2-12-S/B	12"w x 18"h	ര്_ 13.25"w x 19.25"h
TRP2-4-S/B	16"w x 20"h	O_ 17.25"w x 21.25"h
TRP2-5-S/B	20"w x 24"h	ര്_ 21.25"w x 25.25"h

code	insert size	assembled dimensions
TRP2-6-S/B	24"w x 36"h	စြ္ 25.25"w x 37.25"h
TRP2-7-S/B	22"w x 28"h	ര്വ് 23.25"w x 29.25"h
TRP2-8-S/B	24"w x 30"h	စြ_ 25.25"w x 31.25"h
TRP2-9-S/B	30"w x 40"h	ര്_ 31.25"w x 41.25"h
TRP2-10-S/B	18"w x 24"h	စြဲ 19.25"w x 25.25"h

### POSTER SNAPPER



- adjustable hanging clips slide along the top rail to match desired spacing
- hanging clips feature both top opening for clear nylon line mount, and recessed pocket for S-hook suspension
- rails snap open and shut for quick graphic changes
- clean, simple, elegant look
- comes in 4 different standard widths: 24", 30", 36", 48"
- custom cut width available up to 60"

# TRAPPA LIGHT BOX




- only 1" thick (single-sided only)
- 50,000 hour bulb life
- evenly distributed light via LED diffuser panel
- snap frames allow easy graphic changes
- wall mounting hardware
- power supply with 78" cord
- must ship freight

name	width	height	code	assembled dimensions	
Light box 03	24"	36"	LED-SNAP-03-2	25.75" w x 37.75" h x 1.1" d	
Light box 04	30"	40"	LED-SNAP-04-2	31.75"w x 41.75"h x 1.1"d	
Light box 05	36"	48"	LED-SNAP-05-2	j_ 37.75"w x 49.75"h x 1.1"d	







Wall Mourted Displays

Vector Frame<sup>™</sup> Edge fabric poster displays combine durable, slim 3/4" lightweight aluminum extrusion frames and easy-to-apply push-fit fabric graphics. Custom frame sizes are available.





- slim, lightweight 3/4" aluminum frame
- easy-to-apply push-fit fabric graphic
- direct to wall mounting
- custom frame sizes available

# Size Options

name	code	assembled dimensions
Square 01	VFE-S-01	11.8"w x 11.8"h x .79"d
Square 02	VFE-S-02	ര്വ് 26.3"w x 26.3"h x .79"d
Square 03	VFE-S-03	@_ 35.43"w x 35.43"h x .79"d
Square 04	VFE-S-04	j 47.24" w x 47.24" h x .79"d
Square 05	VFE-S-05	ര്_ 59.06"w x 59.06"h x .79"d
Rectangle 01	VFE-R-01	j_ 11.8"w x 23.62"h x .79"d
Rectangle 02	VFE-R-02	စြ_ 11.8"w x 35.43"h x .79"d
Rectangle 03	VFE-R-03	jo_ 23.62"w x 35.43"h x .79"d
Rectangle 04	VFE-R-04	ര്_ 23.62"w x 47.24"h x .79"d



# lightweight extrusion frame and easy-to-apply push-fit fabric graphics!









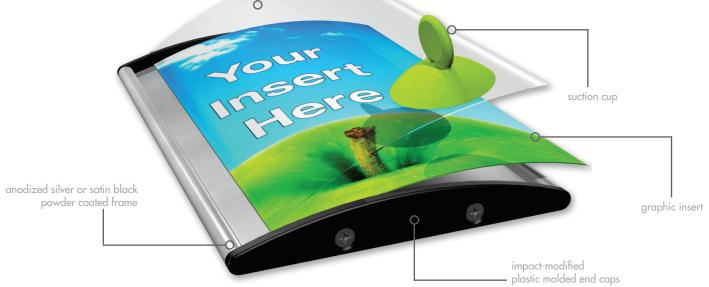




Mayfinding Sign Solutions SIGNPRO







\\ Aluminum frame extrusions are offered from 4" to 48" wide, at varying heights

- \\ Frames are available in anodized silver or powder coated black
- \\ Plastic end caps are offered in gray or black
- \\ Frames come standard with a clear, non-glare lens
- \\ Tape mounting included, holes are an additional cost
- \\ Custom lengths available


































Unique & Functional

Modulate® allows for customized configurations of banners and backwalls with the use of **MAGNETIZED** frames. Aluminum tube frames are coupled with zipper pillowcase fabric graphics to create versatile, eye-catching displays.

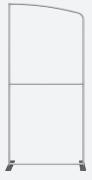
# mix and match multiple uniquely shaped barners

CHOOSE FROM CONVEX, CONCAVE AND STRAIGHT



Simply assemble frames, add graphics and place desired frames next to one another!

magnetized connection ....





high-powered internal magnets for connection of frames

Mix & Match

# CONVEX & CONCAVE SHAPED BANNERS



BANNER 1



BANNER 4

FINDING *Your* home Away from Home.





**BANNER 5** 



BANNER 3



BANNER 6

Size Options

size/name	code	assembled dimensions
Banner 1	MOD-FRM-01-M-TL	ര്_ 60"w x 96"h x 19"d
Banner 2	MOD-FRM-02-M-TL	ര്വ് 60"w x 96"h x 19.3"d
Banner 3	MOD-FRM-03-M-TL	⑥_ 35"w x 96"h x 17.72"d
Banner 4	MOD-FRM-04-M-TL	⑥_ 35"w x 96"h x 17.72"d
Banner 5	MOD-FRM-05-M-TL	ര്വ് 112.58"w x 92.36"h x 31.23"d
Banner 6	MOD-FRM-06-M-TL	စြဲ 45.74"w x 96"h x 17.72"d
Banner 7	MOD-FRM-07-M-TL	ര്വ് 90.78"w x 92"h x 17.72"d
Banner 8	MOD-FRM-08-M-TL	ര്വ_ 46.7"w x 92"h x 17.72"d
Banner 9	MOD-FRM-09-M-TL	ര്വ_ 66.74"w x 96"h x 17.72"d
Banner 10	MOD-FRM-10-M-TL	ര്വ് 32.74"w x 96"h x 17.72"d
Banner 11	MOD-FRM-11-M-TL	စြဲ 43.74"w x 92"h x 17.72"d
Banner 12	MOD-FRM-12-M-TL	ര്വ് 96.34"w x 48.39"h x 17.72"d
Banner 13	MOD-FRM-13-M-TL	
Banner 14	MOD-FRM-14-M-TL	രി_ 96.7"w x 96"h x 17.7"d

### MODULATE COUNTER



- magnetic, tubular frame with snap buttons
- fabric graphic attaches via hook and loop around the frame  $\&\ {\rm zips}$  in the back
- internal shelf provides area to store materials
- portable carry bag makes transport simple
- counter top is available in your choice of four color options


code	assembled dimensions
MOD-CNTR-M	31.5"w x 40"h x 23.5"d





Design your Own Combinations


# STRAIGHT BANNERS



BANNER 7



BANNER 8



BANNER 9



BANNER 11



BANNER 12



BANNER 13



BANNER 14

Accessorize

MODULATE DOOR





code	assembled dimensions
MOD-DOOR-M	48"w x 96"h x 1.18"d







code	assembled dimensions
MOD-ML-01	ര്_ 31.5"w x 92.2"h x 23.5"d
MOD-ML-02	ര്_ 31.5"w x 96.2"h x 23.5"d





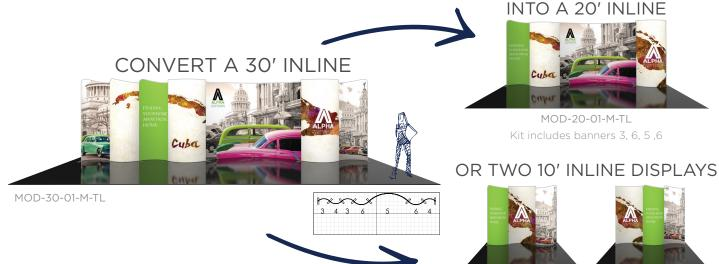
Reconfigure For Your Needs!

If you have a tradeshow schedule where you have multiple size spaces to plan for, Modulate<sup>®</sup> pre-defined 30' inline kits can reconfigure easily into smaller exhibit sizes with no extra parts or packaging! **MAGNETIC** frames connect quickly and easily. **Maximize your value in a versatile, reconfigurable system.** 





Reconfigure For Your Needs!



MOD-10-01-M-TL Kit includes banners 4, 6, 3 MOD-10-02-M-TL Kit includes banners 6, 4, 3

Phodulate uses universal, patented magnetic connectors!







Sleek & Portable

Formulate<sup>®</sup> Essential banner displays feature basic tubular frames coupled with pillowcase fabric graphics. The economy tube frames come with a one year limited warranty. Simply pull the graphic over the frame.



- standard depth = 14.75"
- offered in seven widths
- straight aluminum tube frame
- rounded corners
- bungee cords for easy assembly
- sturdy feet anchor the display
- comes with single or double-sided pillowcase fabric graphic
- comes with carry bag

code	width	height	assembled dimensions
FMLT-E-S-600-2	23.5"	91.63"	[6] 25" w x 92" h x 15" d
FMLT-E-S-800-2	31.5"	91.63"	[6] 33"w x 92"h x 15"d
FMLT-E-S-850-2	33.5"	91.63"	
FMLT-E-S-920-2	36.5"	91.63"	[6]_ 37.75" w x 92"h x 15"d
FMLT-E-S-1000-2	39.5"	91.63"	စြ_ 40.9"w x 92"h x 15"d
FMLT-E-S-1200-2	47.25"	91.63"	စြ_ 48.75"w x 92"h x 15"d
FMLT-E-S-1500-2	59"	91.63"	ര്_ 60.5"w x 92"h x 15"d

comes with single or double-sided graphic





bungee corded poles allow for simple assembly



easy-to-apply pillowcase fabric graphics



Essential Displays

### FORMULATE ESSENTIAL TABLETOP DISPLAYS

- Formulate<sup>®</sup> Essential Tabletop economy aluminum tube frames feature bungee cords, rounded corners and come with a one year limited warranty
- simply pull the pillowcase fabric graphic over the frame and zip
- all displays have an overall height of 5' and fit on an 8' wide table and come with a canvas carry bag

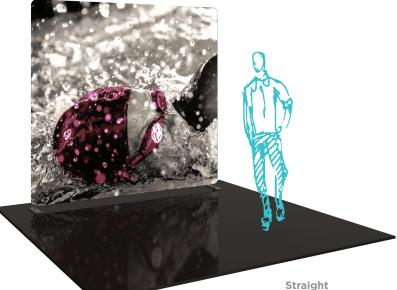
size	code	assembled dimensions
8' tabletop	FMLT-ESS-STT-01	72.25" w x 60.25" h x 17.75"d



### FORMULATE ESSENTIAL 8' DISPLAYS

- Formulate<sup>®</sup> Essential 8' economy aluminum tube frames feature bungee cords, rounded corners and come with a one year limited warranty
- simply pull the pillowcase fabric graphic over the frame and zip
- all displays come with a canvas carry bag

size	code	assembled dimensions
8' straight	FMLT-ESS-S08-01	ര്_ 98.75"w x 89.25"h x 17.75"d



Straight FMLT-ESS-S08-01

Ensy-to-apply pillowcase fabric graphics!




Essential Displays

### FORMULATE ESSENTIAL 10' DISPLAYS

- Formulate® Essential 10′ economy aluminum tube frames feature bungee cords, rounded corners and come with a one year limited warranty
- simply pull the pillowcase fabric graphic over the frame and  $\operatorname{zip}$
- all displays come with a canvas carry bag

size	code	assembled dimensions
10' straight	FMLT-ESS-S10-01	ര്വ് 98.75"w x 89.25"h x 17.75"d
10' serpentine curved	FMLT-E-SC10-01	ര്വ് 121"w x 89.25"h x 19"d



Straight FMLT-ESS-S10-01



Bungee corded poles allow for simple assembly

serpentine curved top view





Serpentine Curved FMLT-ESS-SC10-01

- XX








Stylish & Functional

Sophisticated yet simple, Formulate® Master 8', 10', 12', 15' and 20' Straight, Horizontal Curved, Vertical Curved and Serpentine Curved backwalls combine pillowcase fabric graphics with lightweight aluminum tube frames. Formulate Master displays are more sophisticated and robust than Formulate Essential backwalls and are designed to support a variety of accent ladders and connectors.

## choose a backwall shape and size

STRAIGHT, HORIZONTAL CURVED, VERTICAL CURVED AND SERPENTINE CURVED





aluminum tube frames are lightweight for easy push-button assembly



simply pull the zipper pillowcase fabric graphics over the frame

Accessorize

First, choose from Formulate Master 10', 12', 15' & 20' backwalls. Then accessorize to add functionality, shelving and areas for more messaging.

Formulate Master backwall accents provide enhanced functionality and real estate for messaging. Choose from unique and designer options including shelving, surface areas, monitor displays and additional space for messaging.



# Impress and add function to your Formulate backwall!

# Accent Ladders



ACCENT 01 Pillowcase fabric graphic



ACCENT 02

Three 20"w shelves and top and bottom printed infill panels



ACCENT 03

Choice of right-hand or left-hand arm tables, no table, top and bottom printed infill panels; fits a medium sized monitor\*



ACCENT 04


Features a 36"w table top, top and bottom hook & loop applied printed fabric graphics and hardware mounts for a medium sized monitor\*



ACCENT 07

Two 30"w shelves and a 36"w fabric counter adds space for small products to be displayed with style

size	code	assembled dimensions
Accent 01	FMLT-WL01	j_ 23.6"w x 92.7"h x 17.7"d
Accent 02	FMLT-WL02	j_ 23.6"w x 92.7"h x 26.6"d
Accent 03	FMLT-WL03-L/R	j_ 23.6"w x 92.7"h x 26.6"d
Accent 04	FMLT-WL04	j_ 37.4" w x 92.4"h x 29.4"d
Accent 07	FMLT-WL07	ര്_ 36"w x 93.43"h x 18.21"d







onnet

The Formulate® Master Backwall Connector is an ideal accessory to connect two 10' or 20' Formulate backwalls. It features a pillowcase fabric graphic and connects easily to create the appearance of one seamless display.



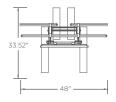


Turn your Formulate backwall into one seamless display



CONNECTOR 03

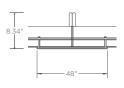
Pillowcase fabric graphic and monitor mounts for a medium sized monitor\*





CONNECTOR 04

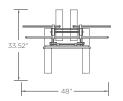
Pillowcase fabric graphic





CONNECTOR 05

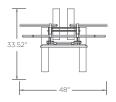
Pillowcase fabric graphic and monitor mounts for a medium sized monitor\*





#### CONNECTOR 07

Pillowcase fabric graphic and monitor mount for a medium sized monitor\*



name	code	assembled dimensions
Backwall Connector	FMLT-WBWC	စြ္ 48"w x 92.28"h x 33.52"d
Connector 03	FMLT-WBWC-03	စြ္ 48"w x 92.28"h x 33.52"d
Connector 04	FMLT-WBWC-04	စြ_ 48"w x 97.05"h x 8.34"d
Connector 05	FMLT-WBWC-05	စြို့ 48"w x 92.25"h x 33.52"d
Connector 07	FMLT-WBWC-07	စြ_ 48"w x 92.63"h x 33.52"d

In.

\*Monitors not included.

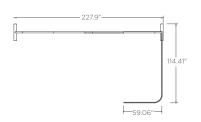


Add a Backwall Accent

### BACKWALL ACCENT 04

- curved

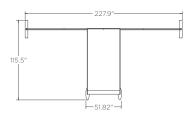
- L-shaped pillowcase divider walls attach to any Formulate Master Straight backwall





## BACKWALL ACCENT 05\*

- L-shaped pillowcase fabric graphic attaches to any Formulate Master Straight style backwall
- 48.82"w tabletop included on interior of accent

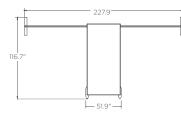




island tradeshow spaces

## BACKWALL ACCENT 06\*

- one straight and one curved panel connect and attach to any Formulate Master Straight style backwall
- 44.94"w x 41.18"h x 14"d laminate counter included on interior of accent provides lockable storage





# island tradeshow spaces

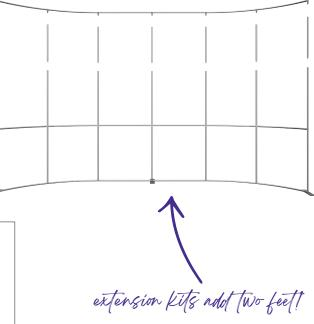
name code		assembled dimensions
Backwall Accent 04	FMLT-WBWA-04C-L/R	∑_ 59.06"w x 35.43"h x 114.41"d
Backwall Accent 05	FMLT-WBWA-05	[6]_ 51.82" w x 96.87" h x 103.65" d
Backwall Accent 06	FMLT-WBWA-06	စြ_ 51.9"w x 98.99"h x 107.47"d

Extend

### FORMULATE MASTER HEIGHT EXTENDERS

Add height and additional space for messaging with an 8', 10' or 20' wide Horizontal Curved or Straight Extension Kit! Create stunning 10' tall backwall. Convert your 8' backwall to a 10' tall with a 2' extension kit or buy a 10' tall kit.

name	code	assembled dimensions
8' / 10' Straight	FMLT-10FT-EXT-3	1.37"w x 30.34"h x 1.16"d
8' Horizontal Curved	FMLT-10FT-EXT-3-HC	ര്വ് 1.37"w x 30.34"h x 1.16"d
10' Horizontal Curved	FMLT-10FT-EXT-4-HC	1.37"w x 30.34"h x 1.16"d
20' Straight	FMLT-10FT-EXT-5	1.37"w x 30.34"h x 1.16"d
20' Horizontal Curved	FMLT-10FT-EXT-7-HC	1.37"w x 30.34"h x 1.16″d



Take your exhibit to new heights!



20'W X 10'H KITS HORIZONTAL & STRAIGHT



10'W X 10'H KITS HORIZONTAL & STRAIGHT



8'W X 10'H KITS HORIZONTAL & STRAIGHT

name	code	assembled dimensions
20'w Extended Height Horizontal	FMLT-WH2010	ര്വ_ 226.6"w x 120.5"h x 38.38"d
20'w Extended Height Straight	FMLT-WS2010	ര്_ 234.75"w x 120.5"h x 25.59"d
10'w Horizontal	FMLT-WH1010	ര്വ് 111.84"w x 120.5"h x 22.37"d
10'w Straight	FMLT-WS1010	ര്വ_ 116.69"w x 120.5"h x 17.72"d
8'w Horizontal	FMLT-WH0810	ര്വ് 90.12"w x 120.5"h x 17.9"d
8'w Straight	FMLT-WS0810	ര്വ_ 92.78"w x 120.5"h x 17.72"d



Vibrant & Dazzling

Formulate® Backlit kits feature a 50mm straight tubular frame, LED curtain lights, which attach at the top and bottom of the frame, and a pillowcase stretch fabric graphic.

### FORMULATE BACKLIT KITS

Illuminate and draw attention!








## Petrils

- offered in 3', 5' & 8' widths, all 8'h
- tube frames feature spigot assembly
- LED light curtains attach to the frame - pillowcase fabric graphic slips over frame
- ships in OCE-2 case

Size Options

name	code	assembled dimensions	
3' Backlit kit	FMLT-BL-WS3-01	ര്വ_ 34.69"w x 92"h x 25.59"d	/
5' Backlit kit	FMLT-BL-WS5-01	ര്വ_ 61.75"w x 92"h x 26.63"d	
8' Backlit kit	FMLT-BL-WS8-01	90"w x 92"h x 26.63"d	
			· \

illuminated LED light curtain



Set up the frame

Add the LED curtain lights

Slip on the fabric graphic

Versatile & Simple

# FORMULATE LITE



- portable, versatile 8' by 10' fabric back drop
- converts easily fromlandscape/horizontal to portrait/vertical configuration
- sturdy, lightweight 30mm aluminum frame with push-buttons
- fabric graphic stretches over the corners of the frame to attach
- comes with carry bag

name	code	assembled dimensions
8'/10' lite display	FMLT-LT-01	റ്റ്റ്റി 114" w x 92"h x 18.3"d

Portrait or landscape orientation!







## FORMULATE TABLETOP



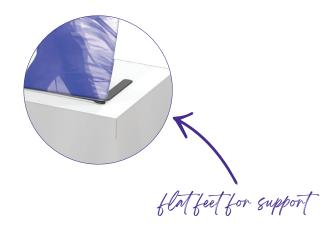
# Details

- straight and vertical curved configurations

- tube frames feature snap button connections
- pillowcase fabric graphic slides over the frame

Size Options

name code		code	assembled dimensions
	tabletop 01	FMLT-WTT-V01	ര്വ_ 61.96"w x 45.36"h x 15.72"d
	tabletop 03	FMLT-WTT-V03	ര്വ് 61.96"w x 45.49"h x 25.19"d
	tabletop 04	FMLT-WTT-S01	രി_ 64.72"w x 46.81"h x 17.71"d







Modern & Sophisticated

Formulate® Designer Series exhibits and structures feature unique stylistic elements, making them modern and sophisticated. Kits couple lightweight aluminum frames with push-fit and zipper pillowcase fabric graphics.





aluminum tube frames are lightweight for easy push-button assembly



aluminum tube frames are lightweight for easy push-button assembly



kits come in OCE-2, OCH or OCL hard shipping cases



10° Displays

## 10' FORMULATE DESIGNER SERIES

Formulate<sup>®</sup> Designer Series 10' displays have unique stylistic features and shapes, are portable and easy to assemble. Aluminum tube frames feature snap-buttons and are coupled with zipper pillowcase fabric graphics. Displays come in portable, wheeled transit cases.





name	code	assembled dimensions
kit O1	FMLT-DS-10-01	ര്വ് 116.3"w x 97.42"h x 50.1"d
kit 02	FMLT-DS-10-02	ര്വ് 119.19"w x 105.41"h x 37.79"d
kit 03	FMLT-DS-10-03	119.95"w x 98.36"h x 17.7"d
kit 04	FMLT-DS-10-04	ര്വ_ 120.01"w x 98.17"h x 41.6"d
kit 05	FMLT-DS-10-05	ര്വ_ 116.9"w x 98.27"h x 29.8"d
kit 06	FMLT-DS-10-06	116.76"w x 98.62"h x 35.59°d

102 Formulate<sup>\*</sup> Designer Series

\*Monitors not included.

10° Displays

# Stand out with unique styling features!






name	code	assembled dimensions
kit 07	FMLT-DS-10-07	118.2"w x 98.22"h x 28.2"d
kit 08	FMLT-DS-10-08	117.2" w x 97.41"h x 32.5"d
kit 09	FMLT-DS-10-09	118.4"w x 98.32"h x 28.5"d
kit 10	FMLT-DS-10-10	115.4"w x 98.28"h x 36.5"d
kit 11	FMLT-DS-10-11	11.1"w x 96"h x 50.7"d
kit 13	FMLT-DS-10-13	ര്_ 114"w x 90.89"h x 25.59"d




20° Displays

## 20' FORMULATE DESIGNER SERIES

Formulate® Designer Series 20' & 30' inline exhibits feature unique stylistic elements, making them modern and sophisticated. Formulate Designer Series structures couple lightweight aluminum tube frames with stretch, zipper pillowcase fabric graphics.







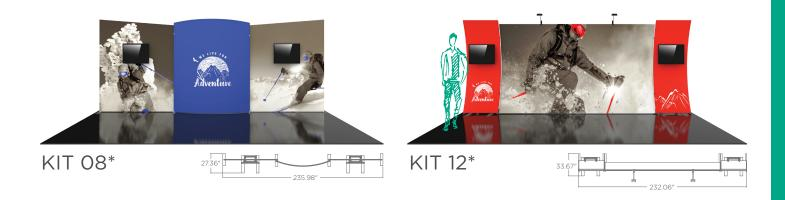
name	code	assembled dimensions
kit 01	FMLT-DS-20-01	ര്വ് 226.4"w x 96"h x 29.33"d
kit 02	FMLT-DS-20-02	ര്വ_ 230"w x 96"h x 40"d
kit 03	FMLT-DS-20-03	ര്വ_ 227"w x 96"h x 40.75"d
kit 04	FMLT-DS-20-04	ര്_ 234.77"w x 96"h x 17.72"d
kit 05	FMLT-DS-20-05	jo_ 234.75"w x 98.41"h x 39.2"d



20' Displays

# Professional exhibit solutions!







name	code	assembled dimensions
kit 06	FMLT-DS-20-06	ര്വ_ 233"w x 96"h x 27.58"d
kit 07	FMLT-DS-20-07	ര്_ 224.57"w x 96"h x 31.54"d
kit 08	FMLT-DS-20-08	ര്വ_ 235.98"w x 96"h x 27.36"d
kit 12	FMLT-DS-20-12	ര്വ_ 232.06" w x 96"h x 33.67"d
kit 13	FMLT-DS-20-13	ര്വ_ 240"w x 96"h x 42.63"d

Add lights, literature holders and accessories



30° Displays


## **30' FORMULATE DESIGNER SERIES**


Formulate® Designer Series 30' inline exhibits feature unique stylistic elements, making them modern and sophisticated. Formulate Designer Series structures couple lightweight aluminum tube frames with stretch, zipper pillowcase fabric graphics.





30' Displays





name	code	assembled dimensions
kit 01	FMLT-DS-30-01	്ര_ 352.82"w x 91.97"h x 25.59"d
kit 03	FMLT-DS-30-03	രി_ 350.07"w x 92"h x 36.04"d
kit 04	FMLT-DS-30-04	രി_ 350.05" w x 91.84"h x 23.97"d
kit 05	FMLT-DS-30-05	രി_ 342.39"w x 96"h x 17.72"d
kit 06	FMLT-DS-30-06	ര്വ് 350"w x 92"h x 48"d

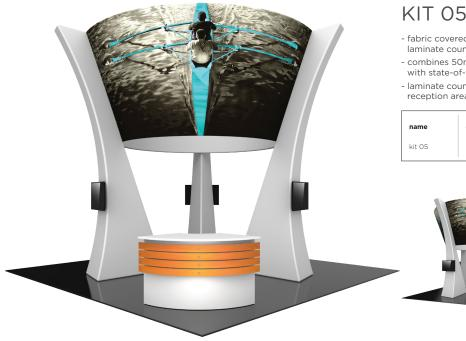






Pyramic & Commanding

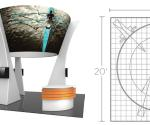
Formulate® Fusion Island Exhibits combine organic and architectural shapes that elevate and accentuate a message and brand to stand out in any trade show or event environment. Fabric combines with form and function, creating organic and unique architectural structures that come with state-of-the-art zipper pillowcase fabric graphics.




# 

- fabric covered tower centerpiece, zippered white fabric columns. laminate counter, three monitor mounts\* and 1 woodcrate
- combines 50mm aluminum tubing w/ heavy-duty spigot connectors with state-of-the-art zipper pillowcase fabric graphics
- laminate counter with UV printed slat walls provides a welcoming reception area and lockable storage

name	code	assembled dimensions
kit 05	CFAB-K-05	ര്വ് 240"w x 216"h x 240"d








### **KIT 06**

- fabric center tower structure, two side fabric tower structures, rigid graphic accents, CHIP-WALL conference wall, oval counter, five monitor mounts\* and 1 woodcrate
- combines 50mm aluminum tubing w/ heavy-duty spigot connector with state-of-the-art zipper pillowcase fabric graphics

name	code	assembled dimensions
kit 05	CFAB-K-05	ര്വ് 240"w x 216"h x 240"d



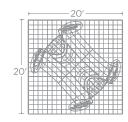
20° x 20° Island Exhibit Kits



#### KIT 07\*

- aluminum tube frames and zipper pillowcase fabric graphics for the two arch structures, three fabric accents in between arches, six shelves, two monitor mounts\* and 1 WOODCRATE-H  $\,$
- combines state-of-the-art zipper pillowcase fabric graphics with advanced lightweight aluminum tubing

name	code	assembled dimensions
kit 07	CFAB-K-07	ര്വ_ 240"w x 240"d










20° x 20° Island Exhibit Kits

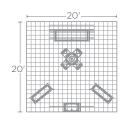




#### **KIT 09**

- combines state-of-the-art zipper pillowcase fabric graphics with advanced lightweight aluminum tubing
- I-shaped structure features a roof-top that extends 18' into exhibit space
- structurally supported by laminated counter and anchors to two accent walls
- two double-sided fabric graphic walls set at a 45 degree angle

name	code	assembled dimensions
kit 09	CFAB-K-09	<u>ര</u> _ 240"w x 240"d



#### **KIT 10\***

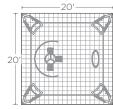
- combines state-of-the-art zipper pillowcase fabric graphics with advanced lightweight aluminum tubing

- rounded corner 16' square hanging structure; requires rigging
- four 10' tall, 5' wide towers anchor to each corner
- each tower includes two medium monitor mounts\* which hold 32"-55" monitors

- semi-private fabric meeting space

- freestanding pillar-shaped fabric counter





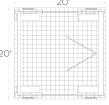


#### KIT 11\*

- trapezoidal-shaped fabric structure rests above four mirrored trapezoidalshaped corner towers
- four wood counters stand in front of towers
- four towers feature areas for large TV monitors facing the aisles; monitor mounts\* included

- two L-shaped fabric dividers for semi-private meetings


code	assembled dimensions	20'
CFAB-K-11	(O)_ 240"w × 240"d	
		20'





Add a Counter!

Formulate® counters couple lightweight hardware with state-of-the-art printed stretch silicone edge push-fit fabric graphics to create funky and functional reception stands.



**BAR 06** 

**BAR 07** 

name	code	assembled dimensions
Pillar	W-01-C	31.5"w x 38"h x 15.75"d
Half moon	W-02-C	42"w x 38"h x 18"d
Ellipse	W-03-C	46"w x 38"h x 20"d
Bullet	W-04-C	
Oval	W-05-C	O_ 47.28" w x 38" h x 23.75" d

		1
name	code	assembled dimensions
Bar 02	W-06-C-02	ര്വ് 83.5"w x 37.8"h x 34.13"d
Bar 03	W-06-C-03	ര്വ് 110"w x 37.8"h x 24"d
Bar 04	W-06-C-04	ര്വ് 120"w x 37.8"h x 24"d
Bar 05	W-06-C-05	ര്വ് 120"w x 37.8"h x 24"d
Bar 06	W-06-C-06	ര്വ് 120"w x 37.8"h x 24"d
Bar 07	W-06-C-07	ര്വ_ 120"w x 37.8"h x 24"d





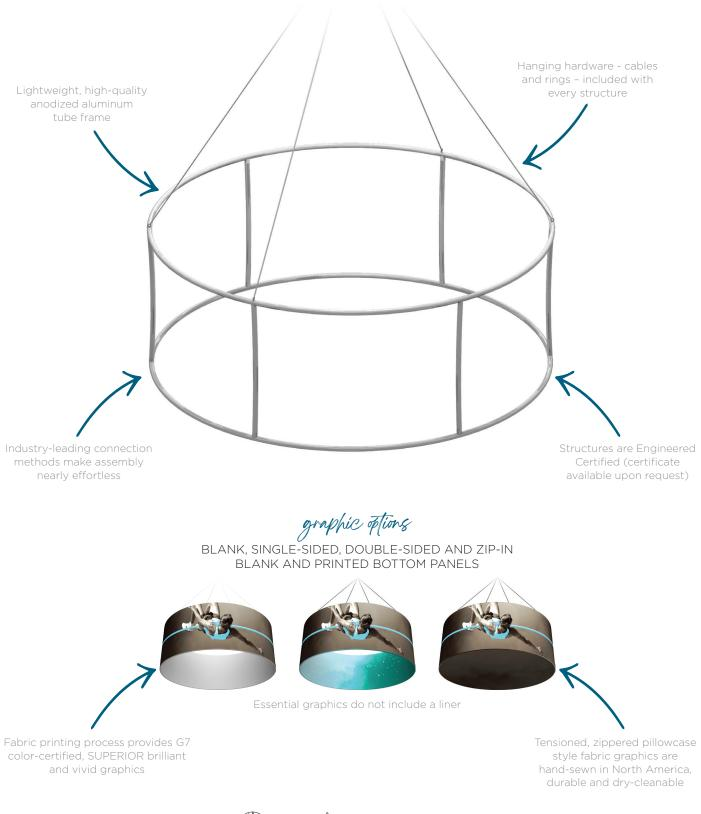


# **UNIQUELY** DESIGNED **CUSTOM** BUILT



Impressive & Striking

Formulate® Hanging Structures and signs are ideal for attracting attention or for use as a focal point at an event or in an interior space by projecting messaging from all angles and drawing the eye to a brand! Available in three collections including Essential (economy), Master (midrange) and Custom (premium), it is easy to find the hanging sign that fits your need.



Essential Hanging Structures

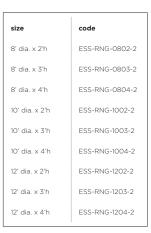


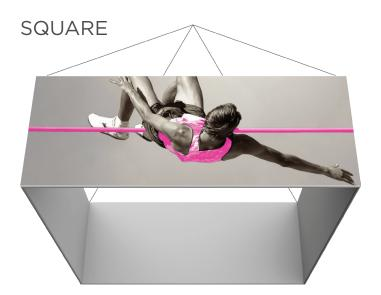


double-sided graphic



bottom graphic







double-sided graphic



bottom graphic



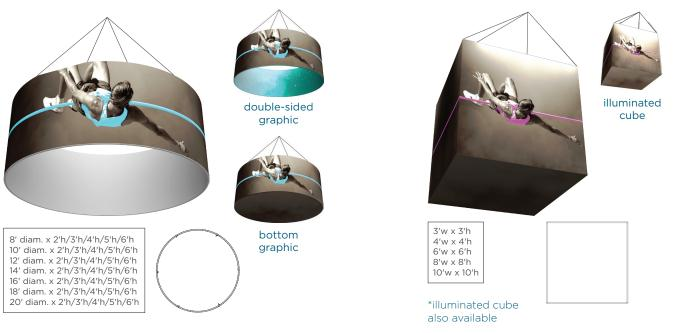
size	code
8'w x 2'h	ESS-SQU-0802-2
8'w x 3'h	ESS-SQU-0803-2
8'w x 4'h	ESS-SQU-0804-2
10'w x 2'h	ESS-SQU-1002-2
10'w x 3'h	ESS-SQU-1003-2
10'w x 4'h	ESS-SQU-1004-2
12'w x 2'h	ESS-SQU-1202-2
12'w x 3'h	ESS-SQU-1203-2
12'w x 4'h	ESS-SQU-1204-2



Phaster Hanging S ruTures 7



CUBE



#### SQUARE



 $\begin{array}{l} 8'w \times 2'h/3'h/4'h/5'h/6'h\\ 10'w \times 2'h/3'h/4'h/5'h/6'h\\ 12'w \times 2'h/3'h/4'h/5'h/6'h\\ 14'w \times 2'h/3'h/4'h/5'h/6'h\\ 16'w \times 2'h/3'h/4'h/5'h/6'h\\ 18'w \times 2'h/3'h/4'h/5'h/6'h\\ 20'w \times 2'h/3'h/4'h/5'h/6'h \end{array}$ 




double-sided graphic



bottom graphic

#### TAPERED SQUARE




8'w x 2'h/3'h/4'h/5'h/6'h
10'w x 2'h/3'h/4'h/5'h/6'h
12'w x 2'h/3'h/4'h/5'h/6'h
14'w x 2'h/3'h/4'h/5'h/6'h
16'w x 2'h/3'h/4'h/5'h/6'h
18'w x 2'h/3'h/4'h/5'h/6'h
20'w x 2'h/3'h/4'h/5'h/6'h





Phaster Hanging Structures

#### TRIANGLE



8'w x 2'h/3'h/4'h/5'h/6'h 10'w x 2'h/3'h/4'h/5'h/6'h 12'w x 2'h/3'h/4'h/5'h/6'h 14'w x 2'h/3'h/4'h/5'h/6'h 16'w x 2'h/3'h/4'h/5'h/6'h 18'w x 2'h/3'h/4'h/5'h/6'h 20'w x 2'h/3'h/4'h/5'h/6'h



double-sided graphic



bottom graphic

#### CONVEX TRIANGLE (SHIELD)



8'w x 2'h/3'h/4'h/5'h/6'h 10'w x 2'h/3'h/4'h/5'h/6'h 12'w x 2'h/3'h/4'h/5'h/6'h 14'w x 2'h/3'h/4'h/5'h/6'h 16'w x 2'h/3'h/4'h/5'h/6'h 18'w x 2'h/3'h/4'h/5'h/6'h 20'w x 2'h/3'h/4'h/5'h/6'h



double-sided graphic

#### PINWHEEL



graphic

#### FOOTBALL

8'w x 2'h/3'h/4'h/5'h/6'h 10'w x 2'h/3'h/4'h/5'h/6'h

12'w x 2'h/3'h/4'h/5'h/6'h

14'w x 2'h/3'h/4'h/5'h/6'h

16'w x 2'h/3'h/4'h/5'h/6'h

18'w x 2'h/3'h/4'h/5'h/6'h

20'w x 2'h/3'h/4'h/5'h/6'h






double-sided graphic

8'w x 2'h/3'h/4'h/5'h/6'h 10'w x 2'h/3'h/4'h/5'h/6'h 12'w x 2'h/3'h/4'h/5'h/6'h 14'w x 2'h/3'h/4'h/5'h/6'h 16'w x 2'h/3'h/4'h/5'h/6'h 18'w x 2'h/3'h/4'h/5'h/6'h 20'w x 2'h/3'h/4'h/5'h/6'h



8'w x 2'h/3'h/4'h/5'h/6'h 10'w x 2'h/3'h/4'h/5'h/6'h 12'w x 2'h/3'h/4'h/5'h/6'h 14'w x 2'h/3'h/4'h/5'h/6'h 16'w x 2'h/3'h/4'h/5'h/6'h 18'w x 2'h/3'h/4'h/5'h/6'h 20'w x 2'h/3'h/4'h/5'h/6'h









Master Hanging Structures

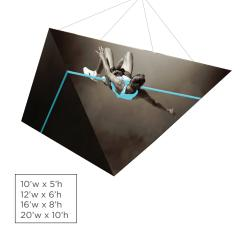
#### RECTANGLE






double-sided graphic

#### FOUR-SIDED PYRAMID



 $\begin{array}{l} 8'w \times 2'h/3'h/4'h/5'h/6'h\\ 10'w \times 2'h/3'h/4'h/5'h/6'h\\ 12'w \times 2'h/3'h/4'h/5'h/6'h\\ 14'w \times 2'h/3'h/4'h/5'h/6'h\\ 16'w \times 2'h/3'h/4'h/5'h/6'h\\ 18'w \times 2'h/3'h/4'h/5'h/6'h\\ 20'w \times 2'h/3'h/4'h/5'h/6'h \end{array}$ 

#### RECTANGLE





double-sided graphic



DISC

20'diameter



bottom graphic

8'w x 2'h/3'h/4'h/5'h/6'h 10'w x 2'h/3'h/4'h/5'h/6'h 12'w x 2'h/3'h/4'h/5'h/6'h 14'w x 2'h/3'h/4'h/5'h/6'h 16'w x 2'h/3'h/4'h/5'h/6'h

#### S-CURVE



 $\begin{array}{l} 8'w \times 2'h/3'h/4'h/5'h/6'h\\ 10'w \times 2'h/3'h/4'h/5'h/6'h\\ 12'w \times 2'h/3'h/4'h/5'h/6'h\\ 14'w \times 2'h/3'h/4'h/5'h/6'h\\ 16'w \times 2'h/3'h/4'h/5'h/6'h\\ 18'w \times 2'h/3'h/4'h/5'h/6'h\\ 20'w \times 2'h/3'h/4'h/5'h/6'h \end{array}$ 





Furnels

Versatile Formulate® Funnels transform any environment through form, fabric and lighting. Formulate Funnels have an hourglass shape, come in 20', 16' and 12' heights and have 8' diameters at the top and 3 ½' diameters at the bottom. Funnels feature a heavy-duty, wooden base and silver brushed coated truss interior to create a dynamic, towering structure that commands attention. Fabric graphics feature a zipper at the top and a silicone edge at the bottom for easy assembly.



lowers

Mix and match the Formulate<sup>®</sup> line of towers to add architecture and drama to any event or interior space. Cylindershaped, Rectangular-shaped and Shield-shaped towers come in 12', 10' and 8' heights and 3' square/diameters at the tops and bottoms. They combine the latest developments in fabric printed technology with aluminum tube frames to add dimension, décor and sculpture to any event, stage set, tradeshow booth or interior space. Custom sizes also available.

#### FORMULATE TOWERS


size	name	code	assembled dimensions
3' x 12'	Four Sided Tower 01	COL-01	ര്]_ 36"w x 144"h x 36"d
3' x 10'	Four Sided Tower 02	COL-02	ര്]_ 36"w x 120"h x 36"d
3' x 8'	Four Sided Tower 03	COL-03	ര്]_ 36"w x 96"h x 36"d
3' x 12'	Backlit Four Sided Tower 01	COL-01-BL	ര്]് 36"w x 144"h x 36"d
3' x 10'	Backlit Four Sided Tower 02	COL-02-BL	ര്]് 36"w x 120"h x 36"d
3' x 8'	Backlit Four Sided Tower 03	COL-03-BL	ര്വ_ 36"w x 96"h x 36"d

Custom sizes available!





#### 8' FOUR SIDED TOWER





Towers

Mix and match the Formulate line of towers to add architecture and drama to any event or interior space. Cylinder, Rectangular and Shield-shaped towers come in 12', 10' and 8' heights and 3' square/diameters at the tops and bottoms.

size	name	code	assembled dimensions
10'h	Tower 02	TOWER-02	<u>ெ</u> 60.15"w x 120"h x 54.48"d
12'h	Shield Tower 03	SHD-TOWER-03	ல் 35.92"w x 144"h x 59.42"d
10'h	Shield Tower 02	SHD-TOWER-02	டு_ 36"w x 120"h x 59.5"d
8'h	Shield Tower 01	SHD-TOWER-01	ര്വ് 35.92"w x 96"h x 59.42"d
12'h	Cylinder Tower 01	CYL-01	ര്] ് 36"w x 144"h x 36"d
10'h	Cylinder Tower 02	CYL-02	ര്] ് 36"w x 120"h x 36"d
8'h	Cylinder Tower 03	CYL-03	စြ_ 36"w x 9"h x 36"d



10' TOWER

Also available without shelving



#### 12' SHIELD TOWER



10' SHIELD TOWER



#### 8' SHIELD TOWER



122 Formulate' Hanging & Architectural Structures | Towers



mix & match

# **FORMULATE STRUCTURES**




# Print new graphics to extend the life of your display!



Arches

Formulate® Arches add architecture and design to any event or interior space! Easily create and define a stunning entryway, focal point or stage set at your next tradeshow or event. Custom sizes also available.



#### ARCH 01 12'

- 8' tall, spans 11 1/2' wide, 8' deep at the bases
- two monitor mounts\* are included, externally facing, adding a bonus opportunity to display messaging & branding
- shown in a 12' space

name	code	assembled dimensions
Arch 01	ARCH-01	136.56"w x 95.31"h x 92"d



overhead perspective

#### ARCH 02 10'

- 7 2/3' tall, spans 9 1/2' wide and is nearly 5' deep at the bases
- shown in a 10' space


name	code	assembled dimensions
Arch 02	ARCH-02	j_ 114"w x 91.83"h x 58"d



#### ARCH 03 20'

- 11 1/2' tall, spans 19 1/2' wide and is 8' deep at the bases
- fits perfectly in a 20' x 20' island space shown in a 20' space

name	code	assembled dimensions	
Arch 03	ARCH-03	ര്വ_ 229.58"w x 136"h x 96"d	



#### ARCH 06 17'

code

ARCH-06

name

Arch 06

- 12 1/2' tall, spans 17' wide and 5'4" deep - three dimensional shape for added impact

assembled dimensions

டு\_ 285.19"w x 140.37"h x 153.43"d



ARCH 07 10' - 7 1/2' tall, spans 10' wide and 4' 7/8" deep

name	code	assembled dimensions
Arch 07	ARCH-07	ര്_ 121"w x 90.5"h x 58.5"d

Conference Walls & Rooms

Ergonomically designed, Formulate<sup>®</sup> walls combine the latest developments in fabric printed technology with gently curved 50mm aluminum frames to create private, cozy and stylish conference areas within any space.



#### C-SHAPED WALL

- 7' tall at 7'4" diameter



#### CONFERENCE WALL\*

features two fabric walls and a sheer fabric canopylarge enough to house a small table and four chairs



### CHIP-SHAPED WALL\*

- potato chip shaped structure that stands 8' tall and is  $9^{\prime}3^{\prime\prime}$  wide

**dimensions** 96"h x 61.9"d

overhead perspective

name	code	assembled dimensions	name	code	assembled dimensions	name	code	assembled o
C-shaped wall	C-WALL	ര്വ_ 89.59"w x 84"h x 60"d	Conference wall	C-WALL-02	ര്ര_ 108"w x 102"h	Chip-shaped wall	CHIP-WALL	@_ 111"w × 9



CHIP-SHAPED WALL\* - curved conference room divider that stands 6'4" tall and is 9'5" wide

name	code	assembled dimensions	
Chip-shaped wall 02	CHIP-WALL-02	စြ_ 111"w x 75.6"h	



# TREE HOUSE

- cylinder-shaped space perfect for meetings, graphical displays, projected presentations, a theater setting

- monitor mounts included

SURF\*

**name** Surf video wall

- 15' in diameter, 8' tall and features two 7' tall doorways, encouraging traffic flow

name	code	assembled dimensions
Tree house room	TREEHOUSE-RM	ര്വ_ 180"w x 96"h



- C-shaped multimedia display that stands 11'4" tall with a width of 7'7"

assembled dimensions


@\_ 92"w x 136.69"h x 120.93"d

- curved shape sustained by supporting legs

SURF-WALL

code









Impactful & Sophisticated

Hybrid Pro<sup>™</sup> Modular exhibits are versatile, striking and reconfigurable displays that combine quality aluminum extrusion frames with vibrant push-fit fabric graphics to create sophisticated exhibits perfect for tradeshow and event applications.



### Details

- uniquely designed exhibit backwalls and counters feature heavy-duty aluminum frames and push-fit fabric graphics
- accents include tables, monitor mounts, interior LED lighting and more
- 10' x 20' Inline displays reconfigure to 10'x10' versions, increasing the value and investment
- counters can be mixed and matched, and used for non-tradeshow applications
- frames and graphics are quality manufactured in North America



easy-to-apply push-fit fabric graphics



add a counter - the perfect addition to any Hybrid Pro backwall display













name	code	assembled dimensions
Kit O1	HP-K-01	111.25"w x 94.75"h x 34.75"d
Kit O2	HP-K-02	ര്വ_ 115.63" w x 94.5"h x 42.88"d
Kit O3	HP-K-03	ര്വ_ 111.63"w x 94.75"h x 30.38"d
Kit 04	HP-K-04	ര്വ_ 114.13"w x 94.5"h x 33.25"d
Kit 05	HP-K-05	ര്വ_ 114.13"w x 94.5"h x 19.63"d
Kit 06	HP-K-06	118.63"w x 94.75"h x 29.5"d











**KIT 27** 



easy-to-apply push-fit fabric graphics



name	code	assembled dimensions
Kit 07	HP-K-07	ര്വ് 115.25" w x 95.63"h x 79.25"d
Kit 34	HP-K-34	ര്വ് 119.09"w x 94.5"h x 24.04"d
Kit 35	HP-K-35	j 111.41"w x 94.5"h x 29.72"d
Kit 24	HP-K-24	ര്വ് 114.76"w x 95.45"h x 70.2"d
Kit 27	HP-K-27	ര്∫ 116.14"w x 94.45"h x 33.17"d
Kit 30	HP-K-30	စြ္ 118.36"w x 95.45"h x 30.2"d



æ

















<u>88</u>

Hybrid Pro counter tops are available in your choice of four color options





\*Monitors not included.



20° Exhibit Lits







	1	
name	code	assembled dimensions
Kit 09	HP-K-09	ര്_ 228.38"w x 94.75″h x 40.13"d
Kit 10	HP-K-10	ര്_ 229.25"w x 94.5″h x 42.88″d
Kit 11	HP-K-11	ര്വ് 222.75"w x 94.75"h x 19.63"d
Kit 13	HP-K-13	ര്വ് 232.25"w x 94.5"h x 19.63"d
Kit 14	HP-K-14	ര്വ് 225.13"w x 94.75"h x 41.69"d
Kit 15	HP-K-15	ര്വ_ 233.38"w x 95.63"h x 78.75"d
Kit 36	HP-K-36	ര്വ് 237.79"w x 94.5"h x 29.72"d
Kit 22	HP-K-22	ര്വ് 234.69"w x 95.45"h x 1.75"d
Kit 25	HP-K-25	ര്വ_ 221.19"w x 95.45"h x 68.92"d
Kit 37	HP-K-37	ര്വ_ 233.88"w x 94.5"h x 29.72"d
Kit 31	HP-K-31	ര്വ_ 236.47"w x 95.45"h x 33.58"d



20'x 20' Island Exhibit Lits

Hybrid Pro<sup>™</sup> Modular island exhibit kits provide an unparalleled dynamic that elevates and accentuates a message and brand, but also maximizes the return on tradeshow investment. Hybrid Pro Modular offers a collection of 20' x 20' exhibit kits and custom solutions. Heavy-duty aluminum extrusions are coupled with vibrant graphics to create sophisticated, commanding and unforgettable island spaces. All displays and graphics are made in North America.



#### KIT 17 / 17B\*



- 15'9" tall 20' x 20' island display
- heavy-duty aluminum extrusion tower frame couples with seamless push-fit SEG fabric graphics
- kit 17B does not include the standalone foreground kiosk

HP-K-17







HP-K-17-B Overhead

HP-K-17-B Isometric




#### KIT 18\* R

HP-K-17

- 11'10" tall square shaped island display
- square-shaped, heavy-duty aluminum extrusion frame coupled with seamless push-fit SEG fabric graphics
- accessible storage and locking door



Isometric View



Overhead View

name	code	assembled dimensions
Kit 17 Kit 17B	HP-K-17 HP-K-17-B	ര്]_ 240"w x 189"h x 240"d
Kit 18	HP-K-18	ര്വ് 153.5"w x 141.75"h x 153.5"d



20'x 20' Island Exhibit Lits

# Impressive, turnkey island exhibit solutions!




#### KIT 19\*



- 15'9" tall island display
- heavy-duty aluminum extrusion frame coupled with seamless push-fit SEG fabric graphics
- features two semi-private meeting alcoves with curved frosted plex infills
- storage room features white laminate panels, locking door & monitor mount



Isometric View



Overhead View



No rigging! Freight ship!

# KIT 20\* R

- stands approximately 14' tall and features a 12'd x 4'h circular ring structure, laminated wood structures and fabric graphic walls
- single-sided dye-sublimated push-fit fabric graphics with hook & loop on perimeter
- four internally facing shelving areas feature three 24" x 24"shelves each



Isometric View



Overhead View

name	code	assembled dimensions
Kit 19	HP-K-19	ര്വ_ 235.62"w x 189"h x 200.75"d
Kit 20	HP-K-20	O _ 212.87" w x 163.37" h x 212.37" d







No rigging required!



#### KIT 23\*

- 14'4" tall 20' x 20' island display
- 14'w x 2'h top rectangular structure is tubular & features pillowcase fabric graphics
- centered rectangular structure features power stretch push-fit fabric graphic
- aluminum extrusion tower and display walls
- 6.5'w x 8'h walls feature shelves, monitor mounts & seamless push-fit fabric graphics



Isometric View







#### KIT 26\*

- 12'6" tall 20' x 20' island display
- 12'w x 3'h top rectangular structure is tubular & features pillowcase fabric graphics
- 8'h walls feature a monitor mount, closet area & seamless push-fit fabric graphics



Isometric View



Overhead View

name	code	assembled dimensions
Kit 23	HP-K-23	244.33" w x 171.5"h x 168"d
Kit 26	HP-K-26	ြ_ 146.22"w x 143.41"h x 146.22"d



20'x 20' Island Exhibit Lits

Add counters for reception & extra storage space!



#### **KIT 29**

- 12'4" tall 20' x 20' island display
- 13'w x 3'h x 4'd header structure is tubular & features pillowcase fabric graphics
- 8'w x 8'h tower/closet features a shelving & seamless push-fit fabric graphics
- 4'w x 8'h kiosks feature Modulate magnetic tube frame walls & shelving



Isometric View






No rigging required!

#### **KIT 32\***

- 11'5" tall 20' x 20' island display
- 19'w x 3'h x 12'd oval header structure is tubular & features pillowcase fabric graphics
- 5'w x 8'h closet features accessible storage, shelving & seamless push-fit fabric graphics
- two, 2.5'w x 8'h walls feature shelves perfect for putting products on display
- 5'w x 8'h wall features monitor mount for presentations & demonstrations



Isometric View



name	code	assembled dimensions
Kit 29	HP-K-29	ര്വ_ 279.19"w x 149.96"h x 53.54"d
Kit 32	HP-K-32	279.19"w x 149.96"h x 53.54"d





Add a Counter!



COUNTER 01 - white laminate cabinet with fabric graphic on the front, opaque or backlit



**COUNTER 12** - white laminate cabinet with vinyl graphic (-01-B) or fabric graphic (-12), available opaque or backlit



COUNTER 02 - white laminate cabinet with fabric graphic on the front, opaque or backlit



COUNTER 09 - white laminate cabinet with UV graphic on the front, opaque or backlit



**COUNTER 10** - white laminate cabinet with UV graphic on the front, opaque or backlit



**COUNTER 13** - 47.25"w x 39.37"h x 23.15"d

- 4ft wide, open white laminate counter

- vinyl can be applied to add color



- three piece assembly for quick set up

138

- optional adhesive backed vinyl graphic



**COUNTER 20** 

- sleek and stylish laminated wood counter

- three piece assembly for quick set up

- 29.53"w x 39.37"h x 23.23"d

come in white; other colors



NEW

Add a Counter!



COUNTER 03 - 39.38"w x 36.63"h x 15.75"d

- white laminate panel cabinet with UV graphic on the front and laminate top



COUNTER 04 - 74.6"w x 36.61"h x 26.16"d


- white laminate panel cabinet with UV graphic on the front and laminate top



#### **COUNTER 11**

- 71.06"w x 36.61"h x 32.72"d

- white laminate panel cabinet with UV graphic on the front and laminate top



#### **COUNTER 14**

- 59.06"w x 39.37"h x 23.15"d
- 5ft wide, open white laminate counter
- vinyl can be applied to add color



#### COUNTER 17

- laminate overlays the extrusion frame



#### COUNTER 18

#### NEW

- 29.53"w x 39.37"h x 23.23"d - wood top, available in 4 color options
- laminate overlays the extrusion frame
- and matches counter top color - light box slides make graphics glow
- three piece assembly for quick setup



name	code	assembled dimensions
Counter 01	HPC-01	ര്വ_ 39.38"w x 39.38"h x 17.75"d
Counter 12	HPC-01-B HPC-12	ര്റ്റ് 21.9"w x 38.24"h x 17.72"d
Counter 02	HPC-02	ര്_ 70.88"w x 39.38"h x 23.63"d
Counter 03	HPC-03	ര്വ് 39.38"w x 36.63"h x 15.75"d
Counter 04	HPC-04	ര്വ് 74.6"w x 36.61"h x 26.16"d
Counter 11	RCK-06	ര്വ് 71.06"w x 36.61"h x 32.72"d
Counter 09	REC-42	ര്_ 46"w x 37.5"h x 23"d

name	code	assembled dimensions
Counter 10	REC-53	്വ_ 64"w x 37.5"h x 30"d
Counter 13	HPC-13	്വ_ 47.25"w x 39.37"h x 23.15"d
Counter 14	HPC-14	ര്വ_ 59.06"w x 39.37"h x 23.15"d
Counter 17	HPC-17	43.31"w x 39.37"h x 23.23"d
Counter 18	HPC-18	ര്വ_ 29.53"w x 39.37"h x 23.23"d
Counter 19	HPC-19	
Counter 20	HPC-20	29.53"w x 39.37"h x 23.23"d





# NEW

#### - 43.31"w x 39.37"h x 23.23"d

- wood top, available in 4 color options
- and matches counter top color
- light box sides make graphics glow
- three piece assembly for quick setup

NECORERANS geometric displays

FXY

gålå



Contemporary & Impressive

Make a strong and lasting impression in an interior environment or at your next trade show or event with Vector Frame™ Modular Displays and structures. Wow any audience with the clean, contemporary appearance of this system.




#### Details

- innovative and displays will captivate and WOW your audience
- geometric shaped backwalls, banners, exhibit kits, counters and light boxes feature durable, easy-to-assemble aluminum extrusion frames and push-fit fabric graphics
- can be reconfigured and customized to create completely tailored solutions

illuminate your backwall



aluminum extrusion frame easy to assemble



easy-to-apply push-fit fabric graphics



add a counter - the perfect addition to any Vector Frame display




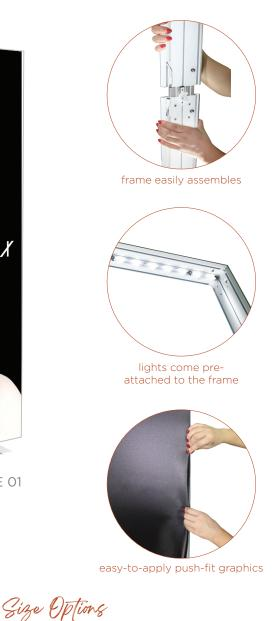


type-catching light boxes

#### VECTOR FRAME ESSENTIAL LIGHT BOXES

These sophisticated light boxes have superior aesthetic and assembly qualities and require no tools for assembly! Simply slide each frame piece together, apply the push-fit fabric graphics and plug in. LED lighting comes pre-attached to the frame and swivel lock feet give added stability. These displays are ideal for retail, interior and event environments.

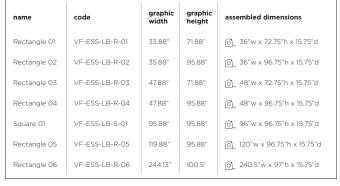




Details

- light boxes feature sleek, scratch-resistant white aluminum frames with swivel feet
- LED light strips are pre-attached to the top and bottom of the frame
- includes choice of single or double-sided push-fit INTENSITY backlit fabric graphic includes 6' power cord
- comes with reusable cardboard box with handle
- easy to assemble

perfect for retail stores, airports, restaurants and more!



Illuminating & Striking

### VECTOR FRAME MASTER LIGHT BOXES




- banners feature 2" aluminum extrusion frames and push-fit silicone-edge fabric graphics
   light boxes feature 4" aluminum extrusion frames with new & improved LED edge
- lighting & push-fit INTENSITY backlit fabric graphics
- single and double-sided graphics offered
- come in OCE, OCS, OCH or OCL hard shipping cases

Size Options

name	code	graphic width	graphic height	assembled dimensions
Rectangle 01	VF-R-01 VF-LB-R-01	35.31"	47.125"	ര്] 36.3"w x 47.49"h x 19.69"d
Rectangle 02	VF-R-02 VF-LB-R-02	35.31"	70.75"	ത്ര് 36.3"w x 71.12"h x 19.69"d
Rectangle 03	VF-R-03 VF-LB-R-03	47.125"	70.75"	ത്ര് 48.11"w x 71.12"h x 19.69"d
Rectangle 04	VF-R-04 VF-LB-R-04	47.125"	94.375"	ര്ര്_ 48.11"w x 94.74"h x 19.69"d
Rectangle 05	VF-R-05 VF-LB-R-05	118"	94.375"	ര്ര്_ 118.98"w x 94.74"h x 19.69"d
Rectangle 06	VF-R-06 VF-LB-R-06	35.68"	94.38"	ര്ര്_ 35.7"w x 94.74"h x 19.69"d
Rectangle 07	VF-R-07 VF-LB-R-07	236.13"	94.38"	ര്വ് 236.5"w x 94.74"h x 19.69"d
Rectangle 08	VF-R-08 VF-LB-R-08	355.19"	94.38"	ര്വ് 355.19" w x 94.74"h x 19.69"d
Square 01	VF-S-01 VF-LB-S-01	35.31"	35.31"	ര്വ് 36.3"w x 35.68"h x 19.69"d
Square 02	VF-S-02 VF-LB-S-02	47.125"	47.125"	ത്ര് 48.11"w x 47.49"h x 19.69"d
Square 03	VF-S-03 VF-LB-S-03	70.75"	70.75"	jo_ 71.73"w x 71.12"h x 19.69″d
Square 04	VF-S-04 VF-LB-S-04	94.375"	94.375"	ര്_ 95.35"w x 94.74"h x 19.69"d












4" light box extrusion profile





10° Exhibit Lits

Stand apart from the competition with a clean, sophisticated 10' x 10' or 10' x 20' Vector Frame™ Master exhibit kit. These graphic mural kits feature square-corner extrusion frames and push-fit fabric graphics that cover the entire frame. Vector Frame Master kits are easy to assemble and disassemble.



\*Monitors not included.











name	code	assembled dimensions
Kit 02	VF-K-02A	114.65" w x 94.5"h x 16.18"d
Kit 03	VF-K-03	112.66"w x 94.5″h x 28″d
Kit 04	VF-K-04A	
Kit 09	VF-K-09A	
Kit 10	VF-K-10A	114"w x 98.7"h x 24.13"d
Kit 11	VF-K-11	119.5"w x 102"h x 22.75"d





name	code	assembled dimensions
Kit 13	VF-K-13	@_ 119.25"w x 102"h x 19.75"d
Kit 15	VF-K-15	@_ 112"w x 95"h x 19.75"d
Kit 16	VF-K-16	
Kit 25	VF-K-25	စြ_ 110.25"w x 94.49"h x 39.37"d

20° Exhibit Lits

The innovative, contemporary and clean appearance of the Vector Frame™ Master line of exhibit kits will captivate your audience. Kits feature push-fit fabric graphics, easy-to-assemble extrusion frames, accent lighting, tables, literature accessories, monitor mounts and interior LED edge lighting where indicated. Customized kits are also available.







name	code	assembled dimensions
Kit 05	VF-K-05A	ര്വ_ 221.77"w x 94.5"h x 21.66"d
Kit 07	VF-K-07	ര്വ് 223.35"w x 94.5"h x 28"d
Kit 08	VF-K-08A	ര്വ് 190.24" w x 94.5"h x 54"d
Kit 17	VF-K-17	ര്_ 221.25"w x 102"h x 27.75"d

146 Vector Frame™ | 20' Master Exhibit Kits











name	code	assembled dimensions
Kit 19	VF-K-19A	221.77"w x 94.5"h x 21.66"d
Kit 22	VF-K-22A	စြဲ_ 223.35"w x 94.5"h x 28"d
Kit 26	VF-K-26	டு_ 190.24" w x 94.5"h x 54"d
Kit 27	VF-K-27	221.25"w x 102"h x 27.75"d



OCH2 & OCE-2 wheeled molded cases included with each kit (p. 175-177)

盛

Add a Counter!



## COUNTER 01 R



COUNTER 02 R



COUNTER 03



COUNTER 04 R



COUNTER 06 - features locking door and rigid sintra graphics



#### COUNTER 07

name	code	assembled dimensions
Counter 01	VFC-01	ര്വ_ 39.37"w x 36.61"h x 22.44"d
Counter 02	VFC-02	55.13"w x 40.5"h x 22.5"d
Counter 03	VFC-03	38.5"w x 40.5"h x 19.88"d
Counter 04	VFC-04	31"w x 40.5"h x 19"d
Counter 05	VFC-05	ര്വ_ 39.76"w x 40.5"h x 22.75"d
Counter 06	VFC-06	41.7"w x 40.5"h x 20.75"d
Counter 07	VFC-07	46"w x 40.5"h x 22.64"d





counters come in OCH2 case



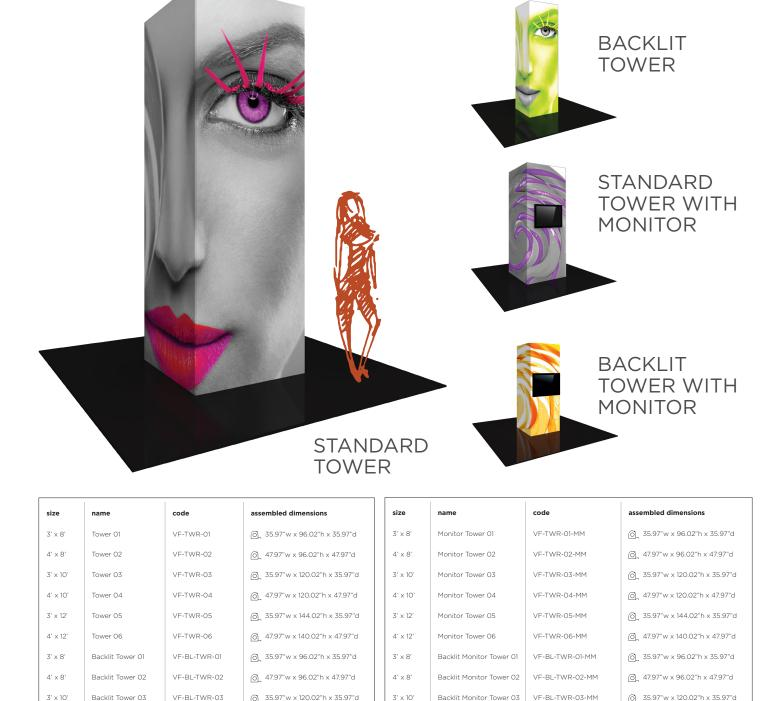




Sharp & Sophisticated

Vector Frame™ Towers are superior interior displays that couple aluminum extrusion frames with push-fit SEG graphics. Illuminated and non-illuminated options available. Perfect for corporate events, concerts, stage sets, retail environments, tradeshows and more!

# comes in three different heights!



4' × 10

3' x 12'

4' x 12'

Backlit Monitor Tower 04

Backlit Monitor Tower 05

Backlit Monitor Tower 06

VF-BL-TWR-04

VF-BL-TWR-05

VF-BL-TWR-06

4' x 10'

3' x 12'

4' x 12

Backlit Tower 04

Backlit Tower 05

Backlit Tower 06

ப் 47.97"w x 120.02"h x 47.97"d

jo\_ 35.97"w x 144.02"h x 35.97"d

டு\_ 47.97"w X 140.02"h X 47.97"d

1

(c)\_ 47.97" w x 120.02"h x 47.97"d

(Õ\_ 35.97"w x 144.02"h x 35.97"d

စြဲ 47.97"w X 140.02"h X 47.97"d

VF-BL-TWR-04-MM

VF-BL-TWR-05-MM

VF-BL-TWR-06-MM

custom exhibits that create CAPTIVATING ENVIRONMENTS



# **UNIQUELY** DESIGNED | CUSTOM BUILT



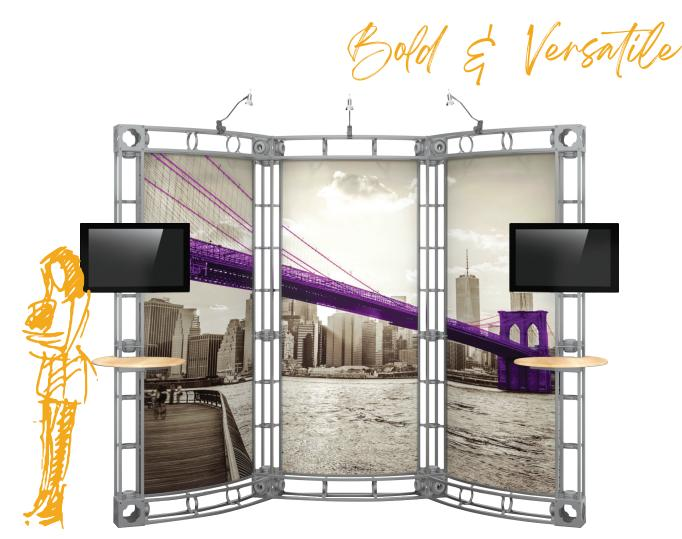


# VISUALLY empowering BRANDS









#### Details

- bold, contemporary and industrial, Orbital Express™ Truss exhibits dominate the show floor
- reconfigurable exhibit backwalls, islands and counters feature a fixed number of parts and connectors
- NO TOOLS required for assembly! Simply twist & lock is all you have to do
- all Orbital Express Truss display pieces, fabric and UV graphics are made in North America

- custom solutions available



toolless assembly - twist & lock



add a countei



add a wire or hanging rack to your kit






10°x 10° Exhibit Lits

Orbital Express<sup>™</sup> Truss features dozens of professionally designed "off the shelf" kits for a variety of booth sizes and configurations. Each kit comes complete with all the parts, fixtures and fittings you need to create a successful exhibit, including (depending on the kit) low voltage spotlights and adjustable tabletops. A benefit to this versatile system is that it enables you to reconfigure kits in multiple ways and combinations using the same parts. Orbital Express Truss can also be easily configured to fit your custom needs!









name	code	assembled dimensions
Clio	OR-K-CO1	ര്വ് 120"w x 96"h x 120"d
Luna	OR-K-LU1	ര്വ് 120"w x 96"h x 120"d
Helios	OR-K-HE1	ര്വ് 120"w x 96"h x 120"d
Sirius	OR-K-SR1	ര്]_ 120"w x 96"h x 120"d
Lynx	OR-K-LX1	ര്വ_ 120"w x 96"h x 120"d





10°x 20° Exhibit Lits



LUNA 20





\*includes counter





\*includes counter and literature racks



name	code	assembled dimensions
Luna	OR-K-LU2	ര്വ് 240"w x 96"h x 120"d
Orbea	OR-K-OB1	ര്]_ 240"w x 96"h x 120"d
Apex	OR-K-AX1	ര്വ് 240"w x 96"h x 120"d
Callisto	OR-K-CI1	്ര_ 240"w x 96"h x 120"d

\*Monitors and monitor mounts not included.











backwall height = 72.5"











name	code	assembled dimensions
Cepheus 2	OR-K-CE1-2	ര്വ് 240"w x 96"h x 120"d
Antares	OR-K-AT1	ര്വ് 240"w x 96"h x 120"d
Phoenix	OR-K-PX1	ര്വ് 240"w x 96"h x 120"d
Polaris	OR-K-PR1	ര്_ 240"w x 96"h x 120"d

156 **Orbital Express™ Truss** 





20'x 20' Island Lits

Orbital Express™ Truss features dozens of professionally designed "off the shelf" kits for a variety of booth sizes and configurations. Each kit comes complete with all the parts, fixtures and fittings you need to create a successful exhibit, including (depending on the kit) low voltage spotlights and adjustable tabletops. A benefit to this versatile system is that it enables you to reconfigure kits in multiple ways and combinations using the same parts. Orbital Express Truss can also be easily configured to fit your custom needs!




10°x 10° Hercules Lits

The Hercules line of Orbital Express<sup>™</sup> Truss features basic backwalls and kits in a variety of sizes to suit a range of space needs. A benefit to this versatile system is that it enables you to reconfigure kits in multiple ways and combinations using the same parts. Simply add or subtract from any Hercules kit to create a new appearance for every event or tradeshow!

Truss counter tops are available in your choice of four color options





HERCULES 09

HERCULES 10






name	code	assembled dimensions
Hercules 08	OR-K-HC08	ര്വ് 120"w x 96"h x 120"d
Hercules 09	OR-K-HC09	ര്വ് 120"w x 96"h x 120"d
Hercules 10	OR-K-HC10	ര്വ് 120"w x 96"h x 120"d



10°x 20° Hercules Lits





HERCULES 13





Truss counter tops are available in your choice of four color options



name	code	assembled dimensions
Hercules 12	OR-K-HC15	ര്വ് 240"w x 96"h x 120"d
Hercules 13	OR-K-HC13	ര്വ് 240"w x 96"h x 120"d
Hercules 15	OR-K-HC15	ര്_ 240"w x 96"h x 120"d

× ·····

Accessorize

Accessories such as tabletops, shelves, literature holders and monitor mounts add functionality and options to your display. Truss tabletops and shelves come in four tabletop colors. No tools needed for assembly.

#### LAMINATE TABLETOPS



Laminate tabletops & shelving are available in your choice of four color options



Placement of tables is your choice!

#### TRUSS MONITOR MOUNTS $\mathbb{R}$



#### OPTI-MOUNT 1

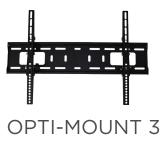
23"-42" LCD max weight = 50 lbs

code	assembled dimensions
OR-SM-MB	ര്_ 10"w x 8.86"h x 2"d





S - A



37"-70" LCD max weight = 150 lbs



#### INTERNAL SHELVING



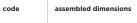
- available in choice of four finishes
- 24" straight span, 36" straight span, and 46" straight span shelves available
- 45° curved and 90° curved shelves



10 pocket clamp on literature rack note: rack may not fit into the standard kit

packaging solution/molded case

- toolless attachment







Add a Counter!

Truss Counters and Podiums have several attractive designs to choose from with a sleek plex top as an available option. Choose from four tabletop colors. Graphic options are also available for Truss Counters. No tools needed for assembly.



RECTANGLE



OVAL R



RACETRACK



CURVE R

name	code	assembled dimensions
Rectangle	OR-TC01	ര്വ_ 46"w x 37"h x 28"d
Oval	OR-TC02	്ര_ 46"w x 37"h x 28"d

name	code	assembled dimensions
Racetrack	OR-TC03	്വ_ 46"w x 37"h x 28"d
Curve	OR-TC04	j 61"w x 37"h x 28"d



Add Functionality with a Rack

Orbital Express™ Truss Merchandising Racks add functionality and options to any Orbital Truss kit. Accessory options offer multiple configurations and no tools are needed for assembly. Accessory panels are an a la carte add on option for 10ft, 20ft and island Orbital kits. Horizontal support bar needed for proper connection.



WIRE RACK

- grid wall with hook brackets

cod

OR-2

- hook brackets sold separately
- supports approx. 8 lbs. per panel
- OR-24-MP-M mounts to verticals
- horizontal connector required to hang properly (sold separately)

e	assembled dimensions
24/36/46-MP	ര്_ 6.19"w x 22.92"h x 1.37"d



#### HANGING RACK

- slot wall with hook brackets
- hook brackets sold separately
- supports approx. 8 lbs. per panel
  horizontal connector required to hang properly (sold separately)

code assembled dimensions OR-36/46-SP (බ\_ 11.12"w x 37.26"h x 92"d

S 🕒 🗱



#### WIRE/HANGING RACK CONNECTOR

required to mount wire and hanging rack
includes quick lock truss connectors

code	assembled dimensions
OR-24/36/46-SST	ര്വ് 6.19"w x 22.92"h x 1.37"d































New HOT STONE MASSAGE



# ACCENTS? accessories

WELCOME

Sign in and complete waiser

164 Accents & Accessories

Counter tops are available in your choice of four color options



Impressive & Portabl

Counters and kiosks can be used to accessorize any trade show, event or permanent space. With a variety of different counters and kiosks to choose from, mix and match to create the best-suited display.





## HOPUP<sup>™</sup> COUNTER

- collapsible display counter
- hook & loop applied fabric graphics
- includes clear internal shelf

code	assembled dimensions
HOP-CT-2	ര്_ 41.75"w x 39.69"h x 14.25"d





## EMBRACE™ COUNTER ₩

- collapsible display counter
- includes white internal shelf
- push-fit fabric graphics

code	assembled dimensions
EMB-CT EMB-CT-BL	j₀_ 41"w x 40.5″h x 15.75″d

MODULATE™ COUNTER ₩

- magnetic, tubular frame with snap buttons
- fabric graphic attaches via hook & loop around the frame & zips in the back
- internal shelf provides area to store materials

code	assembled dimensions
MOD-CNTR-M	ര്_ 31.5"w x 40"h x 23.5"d







outters & Charging

#### CAMPAIGN





- hook & loop PVC graphic
- quick assembly

code

- strong & easy-to-clean plastic parts

#### assembled dimensions

စြို 32"w x 34.5"h x 18.5"d (counter, not including canopy)





single or double-sided graphic!

Short Perch shown

- pole banner attachment for standard 6' or 8' wide tables

- hardware kit is universal for all height options

- table throw sold separately

code	width	heights	assembled dimensions
PERCH-6	74.75″	18.75" (small), 44" (med), 68.5" (large)	ര്വ് 75.48"w x 70.6"h x 1.18"d
PERCH-8	99"	18.75" (small), 44" (med), 68.5" (large)	ര്_ 99.61"w x 70.6"h x 1.18"d

#### CHARGING TOWER





features 16 high-speed charging tips: (8) Micro USB for Android devices and (8) Apple 8-pin for Apple iPhone/iPad/Lightning devices
features a circular fabric header for branding and an illuminated fabric center structure

code	assembled dimensions
FMLT-CHRG-01	ര്_ 33.56"w x 86.81"h x 33.46"d

#### CHARGING COUNTER



- 23.72"w x 41.54"h x 23.62"d

 features 8 high-speed charging tips: (4) Micro USB for Android devices and (4) Apple 8-pin for Apple iPhone/iPad/Lightning devices
 features stretch fabric graphic

code	assembled dimensions
FMLT-CHRG-CNTR-01-G	ര്വ് 23.72"w x 41.54"h x 23.62"d

Freestanding Tablet Stands

#### UNIVERSAL TABLET STAND






- security screws, allen key and bolts make the unit both durable and theft resistant
- base can be bolted to the floor for extra security
- features a telescopic, adjustable-height pole

code	assembled dimensions
PAD21-04	စြဲ_ 17.38"w x 28.06 - 49.81"h x 13.75"d



- security screws and allen key make the unit both durable & theft resistant
- features a telescopic, adjustable-height pole
- small stand holds 7"-10.5" tablets
- large stand holds 10.5"-13" tablets

code	assembled dimensions
TABLET-STD-ESS-SH-S	ര്വ_ 14.5"w x 30" - 51.5"h x 14.5"d
TABLET-STD-ESS-SH-L	ര്_ 14.5"w x 30.75" - 52"h x 14.5"d



# TENSION FABRIC



- iPad holders (2nd, 3rd, 4th genand Air models)\*
- pillowcase fabric graphic
- iPad stand 02 and 03 available for rent
- iPad stand 05 features a small monitor mount\*, holds 32" TV/32 lbs max

name	code	assembled dimensions
ipad stand 02	TABLET-STD-02	ര്_ 20.2"w x 85.11"h x 23.7"d
ipad stand 03	TABLET-STD-03	ര്]_ 19.98"w x 64.34"h x 15.2"d
ipad stand 04	TABLET-STD-04	26.26"w x 46.26"h x 22.64"d
ipad stand 05	TABLET-STD-05	ര്വ് 30"w x 84"h x 23"d
	ipad stand 02 ipad stand 03 ipad stand 04	ipad stand 02 TABLET-STD-02 ipad stand 03 TABLET-STD-03 ipad stand 04 TABLET-STD-04

167

\*Monitor and tablets not included.

STAND 02

STAND 03

03 STAND 04

STAND 05

Liogks



KIOSK 03

KIOSK 02

KIOSK 04

#### FORMULATE® KIOSKS



- lightweight aluminum tube frames with stretch zipper pillowcase fabric graphic

- supports medium monitor\*

name	code	assembled dimensions
kiosk 01	FMLT-KIOSK-01	ര്_ 31.17" w x 94.84" h x 41.68"d
kiosk 02	FMLT-KIOSK-02	രി_ 64.5"w x 96"h x 37.71"d
kiosk 03	FMLT-KIOSK-03	ര്വ_ 55.12"w x 95.93"h x 38.48"d
kiosk 04	FMLT-KIOSK-04	42.13"w x 96"h x 25.59"d

\*Monitors not included.



PORTABLE

MONITOR KIOSK

- supports large 32-70"

- max weight = 40 lbs

monitor\*

KIOSK 01



#### FREESTANDING MONITOR KIOSK

- large or medium monitor\* bracket
- max weight = 40 lbs
- medium holds 32-55" monitor
- large holds 37-70" monitor
- comes with 1 OCE case
- available to rent



FREESTANDING MONITOR KIOSK W/ SHELF

- medium holds 32-55" monitor\* - large holds 32-70" monitor

- shelf weight supports 15 lbs.

add to your custom exhibit!

FREESTANDING

SHELF

- three shelves support approx. 15 lbs each



#### VIBE MONITOR KIOSK

- medium monitor\* bracket

- max weight = 50 lbs
- comes with 1 OCH2 case
- available to rent

#### FREESTANDING MONITOR KIOSKS



Freestanding monitor kiosks are perfect for conference rooms, court rooms, corporate office spaces, lobby areas and more. Kiosk bases are made with aluminum extrusion and come with a lifetime warranty.

name	code	assembled dimensions
freestanding portable monitor kiosk	FREESTANDING-SPLIT-MM	ര്വ_ 26.25"w x 75.25"h x 23.56"d
freestanding monitor kiosk	PM4S3-MK-M/L	ര്വ് 25.59"w x 70.98"h x 25.59"d
freestanding monitor kiosk w/ shelf	PM4S3-MK-M-MSHELF PM4S3-MK-L-MSHELF	ര്റ്റ് 25.59"w x 75.25"h x 25.59"d
freestanding shelf	PM4S3-MK-SHELF-UNIT	ര്]_ 25.53"w x 70.98"h x 25.59"d
vibe monitor kiosk	VB-MK-01	j_ 30"w × 78.38"h × 23.6"d

\*Monitors not included.

Kiogks







#### VECTOR FRAME MONITOR KIOSKS

- single or double-sided graphics available
- can hold your choice of one or two monitors\*
- comes in 1 OCH case
- supports 32.55" monitor; max weight = 30 lbs. each

name	code	assembled dimensions
monitor kiosk 01	VF-MK-01-SS VF-MK-01-DS	ര്ര്ച്ച 35.68"w x 94.49"h x 25.59"d
monitor kiosk 02	VF-MK-02-SS VF-MK-02-DS	ര്റ്റ് 47.49"w x 94.49"h x 25.59"d

\*Monitors not included.



# TWIST 3 DISPLAY CABINET



- portable, collapsible, illuminated display cabinet
- heavy-duty plastic and 12 plexiglass window panels
- includes three integrated 14"w  $\times$  14"d shelves with three overhead lights
- shelves hold max 15 lbs
- optional branded graphic panels (14.56"w x 19.88"h) are offered a la carte

- easily collapses and packs into portable carry bag

name	code	assembled dimensions
twist 3	TWIST-3	jo_ 16.25"w x 61.38"h x 16.25"d



#### TWIST 4 DISPLAY CABINET

- portable, collapsible, illuminated display cabinet
- heavy-duty plastic and 16 plexiglass window panels
- includes four integrated 14"w x 14"d shelves with four overhead lights
- shelves hold max 15 lbs
- optional branded graphic panels (14.56"w x 19.88"h) are offered a la carte
- easily collapses and packs into portable carry bag

name	code	assembled dimensions
twist 4	TWIST-4	ര്_ 16.25"w x 81.25"h x 16.25"d

Sign Stands

Easily display a graphic or message with a versatile and easy-to-assemble sign stand. We offer stands that feature adjustable posts, portrait and landscape sign configurations and more.

#### ADVOCATE

#### SNAPPER STAND



- telescopic post offers variable height from 30.5"-48"

- aluminum sign holder holds 8.5"w x 11"h paper
- frame can be rotated 360 degrees or any desired angle

- chrome	finish
----------	--------

name	code	assembled dimensions
advocate sign stand	ADVOCATE	ര്വ_ 9.75"w x 30.5" - 48"h



- stylish, easy snap-open 11"w x 17"h frame

- frame can be used in portrait and landscape configurations

- silver aluminum sign holder, post and base

name	code	assembled dimensions
snapper sign stand	SNP-STAND	ര്_ 18.25"w x 40"h



sign S Tands

#### **OBSERVE PRO**



- lightweight, snap-together info center with 12"dia. base
- stylish curved header & adjustable brochure holder
- accepts 8.5"w x 11"h literature & graphic

name	code	assembled dimensions
observe pro	OBS-LP-SYS	്വ_ 12"w x 48"h

#### **OBSERVE DELUXE**



- stylish double-sided curved design
- holds two 24″w x 36″h bubble graphics
- recommended printing material: .040"-.125"
- elegant brushed silver
- sturdy steel base with removable and adjustable brochure pockets

name	code	assembled dimensions
observe deluxe	OBS-DLX	17.17"w x 74.5"h x 23.5"d



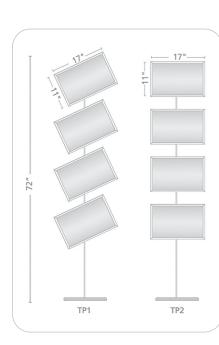
WEDGE



- combine multiple units for longer and







#### TRAPPA POST



- choice of silver or black snap frames, large or small, landscape, portrait or diagonal
- front loading graphic mechanism makes graphic changes easy
- includes clear protective lenses
- sturdy aluminum posts and heavy domed steel plate ensure stability

#### taller displays - graphic size is variable

- black only
- graphics not included

# literature Racks & Accessories



#### ZEDUP 1

- 6 pocket rack

- can be stored or shipped loaded with literature
- comes in black or silver

name	code	assembled dimensions
zedup 1	ZD-1-B ZD-1-S	ര്] 10.88"w x 60.5"h x 14.38"d



#### QUANTUM SINGLE-SIDED

- 4 pocket rack
- collapsible

- constructed from plastic for light weight

name	code	assembled dimensions
quantum single-sided	QNTM-SS	



#### ZEDUP LITE

- 6 pocket rack
- collapsible
- lightweight version of the ZedUp
- constructed from aluminum & plastic for reduced weight

name	code	assembled dimensions	
zedup lite	ZD-LITE	ര്വ_ 14.63"w x 59"h x 11.13"d	



#### OASIS

- highly portable
- three arm collapsible bag dispenser
- shiny silver finish

name	code
oasis	OASIS



#### CLOTHING DISPLAY RACK NEW

- collapsible arms and feet, steel pole
- each arm holds 10 lbs
- tripod base provides stability
- height is adjustable from 48"h to 55"h
- easy to assemble with no tools
- 90 day warranty against manufacturer defects

name	code
clothing display rack	SMDR-ST-01



### STEP STOOL

- sturdy EZ FOLDZ step stool
- 300 lb capacity
- folds flat for storage & transport
- blue only





Slimline ITO Lighting



#### LED FLOOD

- low voltage 12 watt spotlight
- 17.16" long from end to end - mounts to dovetails and extrusion
- channel
- comes in set of 2
- available in black only

name	code
LED flood	LUM-LED4-ORL-B



#### LED SPOT

- low voltage 5 watt slender spotlight
- 17.18" long from end to end
- mounts to banner stands
- available in black only





# LED STRIP

- low voltage 12 watt
- 16.1" long from end to end
- mounts to dovetails and extrusion channel
- comes in set of 2 - available in black only



#### LUMINA 200 LED - LED Lumina 200 floodlight

- light technology and features a slim profile
- LED rated for 20,000 continuous hours
- 19" long from end to end

name code lumina 200 LED LUM-LED2-ORL-B/S





#### LED EXHIBITION

- low voltage 12 watt spotlight
- 17.13" long from end to end
- mounts to extrusion channels
- comes in set of 2
- available in black only



#### LED ECO

- economy LED floodlight
- uses multi cups chip on board (MCOB) light technology and features a slim profile
- LED rated for 20,000 hours
- 12 watt
- 2.5 meter from transformer to light; 1.3 meter from outlet to transformer
- UL approved

name	code
LED eco	LUM-LED7-ORL-B (set of 2) LUM-LED7-ORL-B-EXT (single)




#### LED LIGHT BATTERY PACK

- 8.5"h x 3"h x 2.5"d - rechargeable battery pack provides electricity for hours
- compatible with quick charge 3.0 USB port, two 2.4 USB ports and U.S.
- & European AC - comes in sturdy carry box

















#### ZOOM TENT LIGHT KIT



- compatible with Zoom Economy and Standard 10' & 20' Tents
- lights attach to Economy frames using magnets and Standard frames using hook & loop
- connect all lights together and plug into a single portable battery pack

name	code
zoom tent light kit	ZM-TNT-LED-01



#### UNIVERSAL LIGHT CLAMP KIT

- comes standard with the Lumina
  1, 3, 4, 5, 6, 8 and allows our lights to fit a majority of banners, truss & panel kits
  UNI-LT-CLP50 comes only with bracket
- on Er eer so comes only with blacket





#### SPT CASE

- EVA semi-rigid lighting case
- foam-lined padded compartments
- holds two Lumina 200 lights & power supply

name	code
spt case	SPT-CASE



#### LED FLOOD LIGHT

- 85-265 voltage, 42 watt LED Flood light (equivalent to 400 watt halogen)
- projects cool WHITE light

- angles to 120°

- UL approved

name	code	assembled dimensions
LED flood light	LED-FLOOD	7.4"w x 9.44"h x 5.11"d



#### MINI LED FLOOD LIGHT

- 10 watt LED Flood light

- projects cool WHITE or RGB spectrum light
- remote control provided with RGB version
- angles to 120°
- UL approved

# namecodeassembled dimensionsmini LED<br/>flood lightLED-10W-FLOOD-RGB<br/>LED-10W-FLOOD-WImage: Color of the state of

use to illuminate fabric counters, furnels and columns



WARM WHITE Features a warm white LED light output; good for lightcolored and neutral graphic prints. 3,000K



COOL WHITE Features a cool LED light output; good for darker graphic prints. 6,000K



RGB

Features multi-pattern flashing RGB LED light output; RGB spectrum cannot be controlled.

#### COLOR BLAST ACCENT LIGHTS

- 85-265 voltage, 13 watt LED blast light
- projects your choice of warm or cool WHITE, and a RGB spectrum flashing pattern
- 7"round x 7"h (when faceplate is flush with base and not angled)
- angles to 60  $^\circ$
- UL approved





It's critical to protect your tradeshow exhibit investment with a quality constructed transit and shipping case. An extensive selection of exhibit and display cases and crates to choose from that are all made in North America and are designed to house specific lines of exhibits and displays for maximum portability and protection during shipping.

#### LIGHTING & ACCESSORY CASE



- ideal for lights and accessories
- secure straps help to ensure case will remain closed during transport

name	code	weight	assembled dimensions
lighting & accessory case	OCA-2	8 lbs.	



- this expandable shipping case fits up to three swivel-foot banner stands with bags or one premium stand with bag
- also used for Formulate® Lite displays
- case fits all banners less than 47.5" wide

name	code	weight	assembled dimensions
banner stand case	OCB-2	9 lbs.	O_ interior: 13.5" w x 30.29" - 45.14"h x 5"d exterior: 18.12" w x 34.49" - 54.24"h x 7.4"d

#### SMALL & LARGE GRAPHIC CASES



- premium latches for maximum strength
- built in wheels and easy-to-grip molded handle

name	code	weight	assembled dimensions
small graphic case	ocs	18 lbs.	O_ interior: 14"w x 39.81"h x 13.25"d exterior: 18"w x 42.25"h x 16.5"d
large graphic case	OCL	20 lbs.	O_ interior: 14"w x 51.5"h x 13.25"d exterior: 18"w x 55.13"h x 16.5"d

# EXPANDABLE CASE

- the perfect expandable protective case for all Formulate  $\ensuremath{^\circ}$  exhibit kits, hanging structures and more
- convenient lock guides for easier closure
- to use as a counter, simply separate the top and bottom and add the optional wood counter top, available in your choice of silver, black, mahogany or natural

name	code	weight	assembled dimensions
expandable case	OCE-2	36 lbs.	O_ interior: 14"w x 40.75" - 65"h x 13.375"d exterior: 16.75"w x 41.25" - 65.5"h x 16.75"d

#### BANNER STAND CASE

(ngeg

#### STANDARD WHEELED DISPLAY CASE







- premium latches for maximum strength
- optional wood counter top can be added in your choice of silver, black, mahogany or natural

name	code	weight	assembled dimensions	
standard wheeled display case	осх	32 lbs.	O_ interior: 23.5"w x 35.75"h x 13.07"d exterior: 26.73"w x 39.49"h x 17.05"d	

#### HOPUP-MEDIUM WHEELED CASE



- ideal for Hopup backwall displays (fits up to 4x3 hopup)
- built-in handle and wheels for easy transport

name	code	weight	assembled dimensions
hopup/medium wheeled case	OC-HOP	17 lbs.	(○), interior: 13.5"w x 35.5"h x 13.5"d exterior: 15.5"w x 35.69"h x 17"d

#### TROLLEY ROLLER



lightweight trolley for Hopup™ and Embrace™ displays
collapsible, plastic and easy to transport

name	code	weight	assembled dimensions
trolley roller	TROLLEY	holds 55 Ibs. max	စြ္ 9.25"w x 20" - 46.63"h x 12.75"d

nses

#### LARGE DISPLAY CASES



#### ОСН

- roto-molded case for exhibits, graphics & accessories
- secure reinforced straps help to ensure case will remain closed during transport
- strong yet lightweight

#### OCH2

- heavy-duty shipping and storage case
- ideal for Linear hybrid displays
- secure reinforced straps help to ensure case will remain closed during transport
- wheels and handles recessed

name	code	weight	assembled dimensions
large display case	ОСН	22 lbs.	[6] interior: 23.25" w x 7.63" h x 46.5" d exterior: 26" w x 12" h x 50" d
large display case 2	OCH2	30 lbs.	[O] interior: 24.13" w x 12.25" h x 47.25" d exterior: 29" w x 15" h x 52" d

#### FREIGHT CASES



#### OCFM

- interlocking surface to enable two cases to be transported together

- can ship UPS/FedEx or Freight

- maximum case depth = 8" allowing up to 8 flat panels per case
- OCF - offers the same features and benefits of the OCT in a rectangular shape

#### OCF2

- molded stackable shipping crate 18" deep
- heavy-duty roller bearing recessed in bridge of case
- holds 18 layers of flat panels in horizontal direction

name	code	weight	assembled dimensions
freight case	OCFM	35 lbs.	[o] interior: 35.75" w x 9.75" h x 47.25" d exterior: 38" w x 15" h x 49" d
freight case	OCF	55 lbs.	[o] interior: 48" w x 19.75" h x 35.5" d     exterior: 51" w x 24" h x 39" d
freight case	OCF2	70 lbs.	

#### ORBITAL CURVED TRUSS CASE



- designed to handle national & international exhibit freight shipments - offers maximum protection for your exhibit materials

name	code	weight	assembled dimensions
orbital curved truss case	ОСТ	138 lbs.	O, interior: 43.5"w x 33"h x 47.25"d exterior: 48"w x 42"h x 51"d









Welcome to MODify™.

The MODify<sup>™</sup> collection of retail displays is a one-of-a kind system that incorporates SEG push-fit fabric graphics, which enable you to brand, promote and merchandise with ease! The premise of MODify is to do just that...modify with graphics, accessories and furniture.





## ULTIMATE flexibility.



Unlike any other Retail Merchandising System in the marketplace, MODify incorporates SEG push-fit fabric graphics, enabling you to design and replace graphics improving the longevity and value of your structure.

Quick Ship 7 days or less for most fixtures!

Easy to modify

with graphics and accessories.

Simple assembly

Ass<u>ociate</u>







design your graphics



accessorize & merchandise!



MODify 181

It's Nice to Have Options!

MOD*ify*<sup>™</sup> enables you to look different and stand out from the rest, while providing lifetime value and immense flexibility.



It's as Easy as 1. 2. 3 ...

RUN+WALK

+WALK



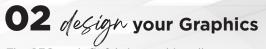
Choose the kit you like & imagine the branding and messaging you can incorporate on the graphics! Choose from three color finishes for the kit – white, black or silver.





New season, new brand, new look? Print new graphics and add different accessories to support your merchandising needs.

RUN+WALK



The SEG push-fit fabric graphics allow you to incorporate any fabric color, texture (even woodgrain!) pattern, message or brand. Easily change for different messages and for the change of seasons!

03 *nCcefforize* 

Accessorize with shelves, hang bars, slatwall hooks, faceouts, waterfalls, towel bars and more. Mix and match and maximize value.

KALK KALK

04 merchandise

Decorate with merchandise and start to sell!

Made in North America







HUB e

Base Kit 01, shown in white

HUB R

**Base Kit includes 3 Shelves** 

## Towel Bar Faceout for Towel Bar U Bar

**KIT 01** SINGLE SIDED MERCHANDISE DISPLAY MFY-SS-K-01-W/B/S | 37.5"W x 72"H x 20.5"D

#### Base Kit includes:

- four 36"W x 12"D steel shelves
- two 35"W x 69"H single sided SEG push-fit fabric graphics, one front/one back
- drop-in base
- all elements in kit are the same color, your choice of all white, black, or silver



Kit Color Options

ensy-to-apply graphics

### KIT 02 SINGLE SIDED MERCHANDISE DISPLAY WITH SLATWALL

MFY-SS-K-02-W/B/S | 37.5"W x 72"H x 20.5"D

#### **Base Kit includes:**

- 35"W x 72"H slatwall
- 35"W x 11"H SEG push-fit fabric graphic header
- drop-in base
- all elements in kit are the same color, your choice of all white, black, or silver



MODify™with graphics, accessories & furriture!





#### MODify'd with Shelves, Waterfalls & Nesting Tables

#### **KIT 03**

SINGLE SIDED MERCHANDISE DISPLAY WITH TWO SLATWALL PANELS MFY-SS-K-03-W/B/S | 110"W x 96"H x 19"D

#### **Base Kit includes:**

- left & right 35"W x 96"H slatwall panels
- center SEG push-fit fabric graphic panel 35"W x 96"H
- non-rolling base
- all elements in kit are the same color, your choice of all white, black, or silver

## **Kit Color Options**

white black















silver

Slatwall Hooks

Eaceout for Towel Bar

U Bar

Shelves

See page 182 for all accessory options! NEW











Base Kit 04, shown in white

### **KIT 04**

SINGLE SIDED MERCHANDISE DISPLAY WITH THREE SLATWALL PANELS MFY-SS-K-04-W/B/S | 110"W x 96"H x 19"D

#### Base Kit includes:

- three single sided 35"W x 96"H slatwall panels
- three 35"W x 11"H SEG push-fit graphic headers
- non-rolling base
- all elements in kit are the same color, your choice of all white, black, or silver



#### **MODify'd with Shelves & Waterfalls**









## Merchandise with Ensel



Base Kit 05, shown in white

## **KIT 05**

SINGLE SIDED MERCHANDISE DISPLAY

MFY-SS-K-05-W/B/S | 74"W x 96'H x 19"D

#### **Base Kit includes:**

- one 35"W x 96"H slatwall panel
- one 35"W x 93"H SEG push-fit fabric graphic
- non-rolling base
- all elements in kit are the same color, your choice of all white, black, or silver

See page 182 for all accessory options!

#### MODify'd with Shelves, Waterfall & Nesting Tables

Kit Color Options





SPORT

Graphics

Nesting Tables





NEW @ 3

Waterfall ->

Spelves

**MOD***ify* | Single Sided Kits ĞÐ





Base Kit 01, shown in white

MODify'd with Shelves, U Bar & Casters

## **KIT 01**

DOUBLE SIDED MERCHANDISE DISPLAY MFY-DS-K-01-W/B/S | 37.5"W x 72"H x 37.5"D

#### **Base Kit includes:**

- double sided 35"W x 72"H slatwall display
- frame topper with 35"W  $\times$  12"H SEG push-fit fabric graphic, one on each side
- base (casters are optional)
- all elements in kit are the same color, your choice of all white, black, or silver

Kit Color Options











Tell your story through graphics!



horitor - KOVA Configuration of the second s

#### Base Kit 02, shown in white

#### MODify'd with Shelves, Monitor Mounts & U Bars

\*32" monitors shown. Monitors not included.

### **KIT 02**

DOUBLE SIDED MERCHANDISE DISPLAY MFY-DS-K-02-W/B/S | 74"W x 96"H x 37.5"D

#### **Base Kit includes:**

- four 36"W x 48"H slatwall panels, two on the front & two on the back
- four 35"W x 47"H SEG push-fit fabric graphic panels, two on the front & two on the back
- non-rolling base
- all elements in kit are the same color, your choice of all white, black, or silver

Kit Color Options















Base Kit 03, shown in black

### **KIT 03**

DOUBLE SIDED MERCHANDISE DISPLAY MFY-DS-K-03-W/B/S | 74"W x 72"H x 37.5"D

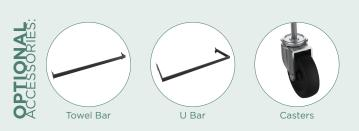
#### **Base Kit includes:**

- side panel features SEG push-fit fabric graphics & six shelves, three shelves on each side
- open section used to hang apparel and merchandise
- base (casters are optional)
- all elements in kit are the same color, your choice of all white, black, or silver

Kit Color Options

white black silver













## **KIT 04**

DOUBLE SIDED SLATWALL MERCHANDISE DISPLAY MFY-DS-K-04-W/B/S | 110"W x 96"H x 37.5"D

#### **Base Kit includes:**

- three double sided 36"W x 96"H slatwall panels
- six 36"W x 12"H SEG push-fit fabric graphic headers
- non-rolling base
- all elements in kit are the same color, your choice of all white, black, or silver

Kit Color Options















**MODify'd with Faceouts & Shelves** 

#### **KIT 01** GONDOLA RETAIL DISPLAY MFY-GN-K-01-W/B/S | 76.5"W x 72"H x 37.5"D

#### **Base Kit includes:**

- five frames: two ends, two center, one header
- 35"W x 57"H (full height) slatwall on front & back
- end caps each hold a 35"W x 57"H SEG push-fit fabric graphic, black liners on inside
- two 35"W x 57"H push-fit fabric graphics on inside of display
- frame topper with 59"W x 12"H SEG push-fit fabric graphic, one on each side
- non-rolling base
- all elements in kit are the same color, your choice of all white, black, or silver





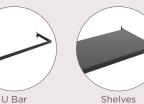












Faceout for Towel Bar

Shelves



See page 182 for all accessory options!

MODify<sup>™</sup> Merchandising Flexibili



Base Kit 02, shown in black

#### **KIT 02** GONDOLA RETAIL DISPLAY

MFY-GN-K-02-W/B/S | 76.5"W x 96"H x 28.5"D

#### **Base Kit includes:**

- five frames: two ends, two center, one header
- two, 35"W sections in center hold SEG push-fit fabric graphics on both sides
- end caps each hold a 28"W x 81"H SEG push-fit fabric graphic, black liners on inside
- frame topper with 59"W x 12"H SEG push-fit fabric graphic, one on each side
- non-rolling base
- frame, slatwall and base colors in kit are all the same, your choice of all white, black or silver

MODify'd with Towel Bar, **Faceout for Towel Bar & Shelves** 

0¥ 00







Base Kit 03. shown in black



**MODifv'd with Faceouts & Shelves** 

#### **KIT 03** GONDOLA RETAIL DISPLAY MFY-GN-K-03-W/B/S | 39"W x 61.5"H x 37.5"D

#### **Base Kit includes:**

- three frames: side, center, one header
- center section holds 35.5"W x 57"H SEG push-fit fabric graphic, one on each side
- end cap includes a 37"w x 57"H SEG push-fit fabric graphic and black liner on inside
- rolling base (casters included)
- all elements in kit are the same color, your choice of all white, black, or silver







See page 182 for all accessory options!











Base Kit 01, shown in silver

### KIT O1 FOUR SIDED BACKLIT RETAIL TOWER

MFY-4S-K-01-W/B/S | 39"W x 144"H x 39"D

#### **Base Kit includes:**

- four frames & LED lights inside the tower make it glow
- two 36"W x 72"H slatwall panels on two sides with 36"W x 73"H SEG fabric graphics on top
- two 36"W x 141"H full height SEG fabric graphic panels
- all elements in kit are the same color, your choice of all white, black, or silver





See page 182 for all accessory options!





## MODify Towers Sided Towers





**MODify'd with Monitor Mounts & Shelves** \*32" monitors shown. Monitors not included.

#### **KIT 02** FOUR SIDED RETAIL TOWER W/ SQUARE HEADER MFY-4S-K-02-W/B/S | 60"W x 120"H x 60"D

#### **Base Kit includes:**

- center tower holds four 36"W x 117"H SEG push-fit fabric graphics and can hold a multitude of fixtures for merchandising
- square header holds four 60"W x 18"H SEG push-fit fabric graphics & attaches to center tower
- all elements in kit are the same color, your choice of all white, black, or silver



195



Add a riser for additional merchandising!





#### Base Kit 03, shown in white

## **MODify'd with Shelves & Waterfalls**

#### **KIT 03** FOUR SIDED ARCH RETAIL DISPLAY

MFY-4S-K-03-W/B/S | 148"W x 144"H x 39"D

#### **Base Kit includes:**

- two 36"W x 144"H towers on both sides hold slatwalls, fixtures and graphics
- four 36"W x 96.5"H slatwall panels, two on each tower
- overhead 140.5"W x 50"H" SEG push-fit fabric graphic front and back commands attention
- all elements in kit are the same color, your choice of all white, black, or silver







LIFE





MODify MAccent Furniture

perchandise

Complement your MODify Retail Display with furniture that helps you merchandise and put products on display.

#### RISERS

MFY-RSR-01 | 34"W x 18"H x 17.75"D MFY-RSR-02 | 47.75"W x 12"H x 23.75"D

#### Risers feature a steel frame, a wood top and optional magnetic graphics

- black steel retail riser
- your choice of white, black, natural or gray woodgrain inset wood top
- optional Magnetic graphic for any side
- two size options







#### MODIFY NESTING TABLES

MFY-TBL-04-W/B/S | 27"W x 30"H x 24"D

MFY-TBL-01-W/B/S | 56"W x 36"H x 30"D MFY-TBL-02-W/B/S | 48"W x 30"H x 24"D MFY-TBL-03-W/B/S | 34"W x 36"H x 30"D

#### Nesting Tables feature aluminum frames, wood tops and optional SEG push-fit fabric graphics


- your choice of silver, black or white leg frames
- your choice of white, black, natural or gray woodgrain laminate wood top
- optional SEG push-fit graphic for each side

Laminate Color Options










MODify Accent Furniture

## MODIFY DISPLAY TABLES

HPC-14 | 59"W x 39.5"H x 23"D HPC-13 | 47.25"W x 39.5"H x 23"D

- sleek and stylish laminated wood table
- your choice of white, black, natural or gray woodgrain
- three pieces for quick assembly
- optional vinyl graphic adds a pop of color
- two size options



## **MODIFY COUNTER**

HPC-02 | 70.88"W x 39.38"H x 23.63"D

- wood counter with lighting inside to make your brand glow
- your choice of white, black, natural or gray woodgrain
- SEG push-fit fabric graphic in your choice of opaque or backlit
- rear locking storage door
- durable aluminum feet
- holds max weight of 50 lbs.



available with or without nn acrylic topper

## MODIFY PEDESTALS

MFY-PED-01 MFY-PFD-01A

| 16"W x 35.5"H x 16"D 16"W x 47.5"H x 16"D w/ topper MFY-PED-02 | 16"W x 26"H x 16"D MFY-PED-02A | 16"W x 35.5"H x 16"D w/ topper

- pedestal for merchandise display
- square, abrasion-resistant acrylic topper
- wood top comes in your choice of white, black, natural or gray woodgrain
- base consists of four, SEG push-fit fabric graphics





MFY-PED-01

MFY-PED-02A





199

MODify MAccessories

## **MODIFY WITH ACCESSORIES**

Accent and accessorize your MODify<sup>™</sup> Retail Display with shelves, slatwall hooks, waterfalls, faceout bars, U bars and monitor mounts. Mix and match with various colors or keep uniform. MODify accessories can be used for any kit in the MODify collection.



## SHELVES



**36" WIDE, 12" DEEP SHELF** SILVER, BLACK, WHITE MFY-SLF-36-12-S/W/B



SILVER, BLACK, WHITE

MFY-UBR-36-12-S/W/B

16" LONG

**36" WIDE, 12" DEEP HANG BAR SHELF** SILVER, BLACK, WHITE MFY-SLF-36-12-HB-S/W/B

36" WIDE 12" DEEP U-SHAPED HANG BAR

## **RAILS + RAIL ACCESSORIES**



**36" WIDE 2.75" DEEP TOWEL BAR** SILVER, BLACK, WHITE MFY-SLT-TWL-36-3-S/W/B



5 PEG WATERFALL FOR TOWEL BAR, 12" LONG SILVER, BLACK, WHITE MFY-TWL-WTR-12-5-S/W/B



FACEOUT FOR TOWEL BAR, 6", 8", 10" LONG SILVER, BLACK, WHITE MFY-TWL-FC-6-S/W/B MFY-TWL-FC-8-S/W/B MFY-TWL-FC-10-S/W/B

SLATWALL FACEOUT, 6", 8", 10", 12" SILVER, BLACK, WHITE MFY-SLT-FC-6-S/W/B MFY-SLT-FC-8-S/W/B MFY-SLT-FC-10-S/W/B MFY-SLT-FC-12-S/W/B

SLATWALL 7 PEG WATERFALL,

SILVER, BLACK, WHITE

MFY-SLT-WTR-16-7-S/W/B

## **BASE DECKS**

DROP-IN BASE DECK 36"W X 17.25" DROP-IN BASE WITH 2" TOE KICK SILVER, BLACK, WHITE MFY-BD-36-17-W/B/S

|%||≦\V,V/



SOLO BASE DECK 36"W X 17.25"D SOLO BASE DECK WITH 2" TOE KICK SILVER, BLACK, WHITE MFY-SBD-36-17-W/B/S



SLATWALL HOOKS 4", 6", 8", 10", 12" SILVER, BLACK, WHITE MFY-SLT-HK-4-S/W/B MFY-SLT-HK-6-S/W/B MFY-SLT-HK-8-S/W/B MFY-SLT-HK-10-S/W/B MFY-SLT-HK-12-S/W/B

CASTERS



CASTERS, 4 PACK - TWO CASTERS WITH STOPPERS, TWO WITHOUT MFY-CSTR-4-PK

MONITOR MOUNT





MODify M Fixture Options


## Again, it's Nice to Have Optimes.

## COLOR FINISHES

The MODify<sup>™</sup> Retail Merchandising System offers three metal powder coat finishes. Base kits come in one color for the frame. base, slatwall and included accessories. Optional accessories and fixtures are an ideal way to mix and match colors.

Additional Finishes

We can powder coat any color! With a bit more time, we can colorize frames and fixtures to your desired colors.



SEG PUSH-FIT FABRIC GRAPHICS

SEG push-fit fabric graphics allow you to incorporate any color, pattern, message or brand you wish to within the retail display. Easily change for different brands and for the change of seasons.



## WOOD LAMINATE COLORS

Our laminate wood tops for nesting tables and risers are quality crafted and available in four color options.







black

gray





The MODify Collection provides a multitude of finish and material options that will MODify and modernize your retail space. However, if you need a truly unique, custom solution, we have the creativity and capability to design and develop a unique retail display solution for your needs.

With over 20 years of experience in the design, construction, project management and realization of custom solutions, we have what it takes to bring your ideas to reality.

Reach out to our design team about custom retail solutions.





MODify™ Retail Pherchandise System

NEED IT FAST? THIS IS YOUR JAM.

WANT SOMETHING DIFFERENT? SLIGHTLY MODIfy. LOOKING FOR ONE OF A KIND? WE CAN DO THAT!

	STANDARD	SEMI-CUSTOM	СИЅТОМ
DEFINITION & COLOR OPTIONS	Displays, accessories and accent furniture as shown with outlined colors and finish options. Colors: Black, White, Silver Wood colors: Black, White, Natural & Gray Woodgrain Graphics: Any color or pattern you wish, based on what you design!	Displays configured to a different height (same width ~ 36") or color. Frame colors: Endless Powder Coat color options for frames and standard accessories. Standard Accent Furniture needed in a different frame or wood color.	Unique shapes, sizes, and colors. Custom-developed displays, furnishings, and accessories per the sizes you need and desire. You specify the color for frames, accessories, and accent furnishings.
LEAD TIME	Design: Already done! Build: Quantity 1-4: 7 days Quantity 5-8: 8 days Quantity 9-12: 9 days	Design: 5 days Build: 2-4 weeks	Design: 2+ weeks Based on project scope. Build: 6-8+ weeks Based on project scope.
PACKAGING	Boxed & skidded.	Boxed & skidded.	Boxed & skidded.
SERVICE LEVELS	Self-serve. Pick your desired displays, accessories and accent furniture right out of the catalog. Design your artwork, submit, and order. Install: Self-serve install. Kits are designed for associate-level install and can be assembled per the easy set-up instructions provided. Need a Virtual image of a standard kit? No problem, request and we will provide in 24-48 hrs. Need a Virtual of a MODify'd kit, configured with the accessories you wish? No problem, request and we will provide in 24-72 hours.	Light Consult, Design & Estimate. Get to know more about you, your project and how you want the base MODify collection slightly MODify'd. Display virtual/design. Detailed estimate. Install: Your choice of self- serve or professional installation.	<ul> <li>Heavy Consult &amp; Conceptual Design.</li> <li>Conceptual Design.</li> <li>Conceptual design services for full environments and custom displays, accessories, and accent furniture.</li> <li>Prototypes, renderings, and fabrication drawings for approval. Store fixture program development and rollout.</li> <li>Install: Professional Installation service provided if needed.</li> </ul>

202 MODify NEW ()

Providing Uttimate Flexibility & Value



# What's so great about MODify™?

- Superior, **vibrant** SEG push-fit fabric graphics.
- Turnkey 7 days for most displays!
- Simple assembly associate level install.
- Three color options: White, Black, and Silver.
- Easy to MODify with shelves and fixtures.
- Frames & graphics are **made in North America**.
- Remarkable quality! Lifetime frame warranty and **easy graphic changeout**.
- Customized retail displays available!







promohandbook.com