

# **Roadway Safety Catalog**

### Table of Contents

### **Traffic Control Devices • Custom Graphics • Sign Shop Supplies**

TRAFFIC SIGNS	
Traffic Signs  Regulatory  Parking  Dating Stickers • Delineators • Object Markers  Warning  School  Civic  Guide • Bike • Text Stop  Street Name • Metro Street Name  Post Reflectors • Enhanced Conspicuity	3-74-58-10111213
CUSTOM STREET NAME SYS	STEM
The Custom Street Name System	16-17

### **POSTS · BRACKETS · HARDWARE**

Posts • Brackets • Hardware	18-24
U-Channel Posts	18
Round Posts / Square Posts • V-Locs	19
Drive Caps • Pullers	20
Street Sign Brackets	
Flexible Delineators	21
Overhead Brackets	22-23
Pole Brackets	24
Stainless Steel Strapping Kits & Tools	24

### **PAVEMENT MARKINGS**

Pavement Markings ......25-27

### **OSHA · FACILITY SIGNS**

OSHA • Facility Signs ...... 28-29

### **CONSTRUCTION WORK ZONE**

Construction Work Zone	30-43
Cones • Cone Bars	30
Channelizers	30-31
Barrels • Drums	32
Barricades • Barricade Sheeting	32-35
Sandwich Boards	35
Caution Tape • Marking Flags	35
Pedestrian Barricades	36
Trench Covers • Curb Ramps	37
Safety Vests	37
Construction Signs / Roll Up Signs	38-39
Safety Flags • SMV Emblem • Conspicuity Tape	39
Sign Stands	40
Barricade Lights • Barricade Brackets	41
Traffic Batons	
Hand Paddles	

### **SIGN SHOP SUPPLIES**

Roll Goods	44-46
Application Accessories	46
Plastic and Wire Sign Stands	47
Substrates	46-52
Aluminum Composite Sheets / Magnetic	46
Corrugated Plastic / Banner Materials	47
Reflective Custom Blanks / Die Cuts	48
Aluminum Sheets • Precut .040" Blanks	49
Sheeted Blanks	50
Aluminum Blanks	51
Border Blanks • OSHA Headers	52

### **CUSTOM GRAPHICS**

Custom Graphics • Decals ...... 53-55

Our Products Use:



### **Notice Regarding Traffic Signs**

Traffic signs depicted in this catalog will be made from ASTM Type III/IV High Intensity Prismatic Reflective on .080" thick aluminum unless otherwise noted.

### **Product Code Explanation**

S2424 R11 X A

24" x 24" sign

Manual of Uniform

Traffic Control Devices

(MUTCD) Code

.080" Aluminum Reflective Type Substrate Must Specify When Placing Order

### Signs can be made to order with your choice of retro-reflective sheeting: PART# Replace (X) with **Sheeting Name Sheeting Description** The most common sheeting type for signs in America today. Н High Intensity Prismatic Meets retro-reflectivity requirements. **ASTM Type III & IV** | Standard **3M** 10 year warranty. A high performance sheeting from the 3M<sup>™</sup> Diamond Grade<sup>™</sup> D VIP Diamond Grade™ line of retro-reflective sheeting. Fluorescent colors available. **ASTM Type IX** | Standard **3M** 12 year warranty. The highest performing retro-reflective sheeting. 3 **3M** DG³ Diamond Grade™ Cube Fluorescent colors available. **ASTM Type XI** | Standard **3M** 12 year warranty. The most common sheeting type for parking & non-critical signs. Ε **Engineer Grade** Yellow and Orange do NOT meet retro-reflective requirements and should *NOT* be used on traffic signs. **ASTM Type I** | No warranty.

### **Intersection Signs**



\$3030R11(X)A S3636R11(X)A S4848R11(X)A



S3018R51A(X)A S3624R51A(X)A



S3030R12(X)A S3636R12(X)A S4848R12(X)A





S3030R51(X)A S3636R51(X)A



S2418R110P(X)A



S2412W44APL(X)A



S2412W44APR(X)A

**SPEED** 

LIMIT

S1824R2110(X)A S2430R2110(X)A

SPEED

LIMIT

S1824R2130(X)A

LIMIT




S2412W44P(X)A



S2412W44BP(X)A

### **Speed Limit Signs**



Find More Post, Brackets and Mounting Hardware **On Pages 18-22** 



Sign Saver BA080SAVER



Anchor Plate BA080APLATEUCH

**SPEED** LIMIT

S1824R2105(X)A S2430R2105(X)A



S1824R2125(X)A



SPEED

S1824R2150(X)A S2430R2150(X)A

**SPEED** LIMIT

S1824R2115(X)A S2430R2115(X)A



S1824R2135(X)A



S1824R2155(X)A S2430R2155(X)A

**SPEED** LIMIT

S2430R2120(X)A



S1824R2140(X)A



S1824R25D(X)A S2430R25D(X)A



S1218R78(X)A



S1218R78VA(X)A



S1218R78D(X)A



S1218R7500(X)A



(North Carolina)



RESERVED

**PARKING** 

VAN

ACCESSIBLE



(Florida) SFL1218R75(X)A



(South Florida) SFLS1218R75(X)A



(Georgia) SGA1218R75(X)A



(New Jersey) SNJ1012R78250(X)A



\$1218R7504(X)A



S1218R7502(X)A



\$1218R7502N(X)A



S1218R75HPO(X)A



(North Carolina) SNC1209R75(X)A



(Texas)





\$1212D96(X)A S1818D96(X)A



S1206R78PB(X)A



S1206R78PG(X)A

### Your State Signs Available Upon Request

## **No Parking Signs**



S1218R83A(X)A



S1218R83AD(X)A



S1218R83AL(X)A



S1218R83AR(X)A



S1218R7200(X)A



S1218R76(X)A



S1218R76D(X)A



S1206R7201P(X)A



S1218R7100(X)A



S1218R71(X)A



S1218R71D(X)A



S1218R71L(X)A



S1218R71R(X)A



S1218R713(X)A



S1218R711(X)A



S1206R7201AP(X)A



S1218R7232(X)A



S1218R712(X)A

NO

TRACTOR

TRAILER

PARKING

S1218R7221(X)A



S1218R712D(X)A

NO

PARKING

IDRIVEWAY

S1218R7224(X)A



S1218R712L(X)A

NO

**PARKING** 

OVER

NIGHT

S1218R7225(X)A



S1218R712R(X)A

N<sub>0</sub>

**PARKING** 

BUILDING

**ENTRANCE** 

S1218R7236(X)A



S1218R7216(X)A

PARKING

THIS

SPACE

RESERVED

S1218R7235(X)A





S1218R7217(X)A



S1218R7228(X)A

NO

PARKING

**POLICE** 

CARS

S1218R7227(X)A



S1218R7213(X)A



S1218R7222(X)A

NO **STOPPING** OR STANDING

S1218R74M(X)A

NO IN

PARKING S1218R7212(X)A

S1218R7230(X)A

**PARKING** 



**PARKING** PRIVATE

S1218R7229(X)A

S1218R7220(X)A

NO

AUTHORIZED **VEHICLES** ONLY

RESERVED **FOR FACULTY** 

**FACULTY** AND **STAFF PARKING** 

RESERVED FOR **VISITORS** 

S1218R7333(X)A

CUSTOMER **PARKING** ONLY

RESIDENT **PARKING** ONLY

S1218R7337(X)A

**EMPLOYEE PARKING** 

S1218R7326(X)A

S1218R7330(X)A

S1218R7302(X)A

S1218R7307(X)A

S1218R7309(X)A

S1218R7310(X)A

S1218R7332(X)A

IRESERVED FOR DOCTORS

15 **MINUTE PARKING** 

20 MINUTE **PARKING** 

30 MINUTE **PARKING** 

RESERVED FOR **FACULTY** AND VISITORS

RESERVED FOR **POLICE** CARS

S1218R7322(X)A

RESERVED FOR SCHOOL BUSES

S1218R7323(X)A

**PRIVATE PARKING** 

S1218R7345(X)A

BICYCLES

SKATEBOARDS

SIDEWALK

STUDENT **PARKING** 

S1218R7360(X)A

S1218R7304(X)A

**Custom** 

Legends

Available

NO

TRESPASSING

### **Private Parking Signs**

ADDITIONAL

PARKING

IN

REAR



PRIVATE ROAD N0 THRU **TRAFFIC** 

VEHICLES

**BEYOND** 

THIS

POINT

**PRIVATE** ROAD TRESPASSING

DO NOT **BLOCK** DRIVE

PRIVATE DRIVE NO THRU STREET

NO ALCOHOLIC BEVERAGES ALLOWED

S1218R7410(X)A

PRIVATE **PROPERTY** TRESPASSING

S1218R7424(X)A

N0 UNAUTHORIZED **SOLICITORS** 0R **PEDDLERS** ALLOWED

VEHICLES WILL BE TOWED AWAY AT OWNER'S EXPENSE

\$1218R7444(X)A

NO LOITERING

S1812R7428(X)A

**TRAFFIC SIGNS** 

### **Parking Lot Signs**



S1812R7431(X)A

ENTRANCE ONLY

S1812R7433(X)A

**ENTRANCE** ONLY

S2424R7200(X)A

**EXIT** 

\$1812R7432(X)A

**EXIT** ONLY

S1812R7434(X)A

**EXIT**  $\mathsf{ONLY}$ S2424R7201(X)A

Custom Designed Signs Available

SLOW SPEED **BREAKER** AHEAD

S2424W405(X)A S3030W405(X)A



S2424R51(X)A S3030R51(X)A



S2424R11(X)A S3030R11(X)A



S1218R7435(X)A

FOR PEDESTRIANS CROSSWALK

S1824R1014(X)A

**SPEED** BUMPS AHEAD

S1824W404(X)A

ROAD CLOSED

XX MILES AHEAD

LOCAL TRAFFIC ONLY

S6030R113A(XX)(X)A





### **Road Closed & Weight Limit Signs**

State Specific Weight Limit Signs Available upon request.

> WEIGHT LIMIT XX TONS

S2430R121(XX)(X)A

WEIGHT LIMIT 8 T 12 T **-7-1**6 T S2436R125(X)A **ROAD CLOSED** THRU TRAFFIC

S6030R114(X)A

**BRIDGE CLOSED** AHEAD LOCAL TRAFFIC ONLY

S6030R113CM(X)A

**BRIDGE OUT** XX MILES AHEAD

LOCAL TRAFFIC ONLY S6030R113B(XX)(X)A

ROAD CLOSED

S4830R112(X)A

**BRIDGE CLOSED** 

S4830R112B(X)A



No Right Turn S2424R31(X)A



No Left Turn S2424R32(X)A



No U-Turn S2424R34(X)A



No Trucks S2424R52(X)A



No Bicycles S2424R56(X)A



S2424R33(X)A



S2424R53(X)A



S2418R31P(X)A



S2418R32P(X)A



S2418R34P(X)A



S2418R52P(X)A



S2418R56P(X)A



S2418R141(X)A

### **Pedestrian Signs**



S3636R15L(X)A



S3636R15R(X)A



S0912R103B(R)(X)A



S0912R103C(R)(X)A



S0912R103D(R)(X)A



S0915R103E(R)(X)A



S1236R16AHDAG



S1236R16HDAG



S1818R94(X)A S2424R94(X)A



S2424R93(X)A





S0912R103(R)(X)A



S0915R103A(L)(X)A S0915R104A(R)(X)A S0912R104(L)(X)A



(L) or (R) **Specify Left or Right** when Ordering

### Intersection and **Center Lane Control Signs**



Mandatory S3036R35L(X)A



Mandatory Straight S3036R35A(X)A



Mandatory Right Turn S3036R35R(X)A



Optional Movement Left S3036R36L(X)A



**Passing and** 

**Guidance Signs** 

S1824R41(X)A S2430R41(X)A



S1824R42(X)A S2430R42(X)A



S2430R107(X)A



S1824R62A(X)A



Optional Movement Right S3036R36R(X)A



Two Way Left Turn Overhead Mounted S3036R39A(X)A



Two Wav Left Turn Post Mounted S2436R39B(X)A



Double Turn Right



S1824R48(X)A S2430R48(X)A



Keep Left S1824R48A(X)A S2430R48A(X)A



Keep Right \$1824R47(X)A S2430R47(X)A



Keep Right S1824R47A(X)A S2430R47A(X)A

**LEFT LANE MUST TURN LEFT** 

\$3030R37L(X)A



\$3030R37R(X)A



S3030R38L(X)A



S1824R109A(X)A



S1824R109(X)A



S2430R62L(X)A



\$1824R62R(X)A S2430R62R(X)A



ONLY ONLY



Call for Quotation on R3-8 Signs





S3612R61L(X)A S3612R61R(X)A

S4830R38ALTM(X)A



S2430R106A(X)A



S2436R106(X)A





S3036R1010R(X)A



S3036R1012(X)A



S2430R107(X)A



S3036R1011A(X)A



S2430R1011(X)A



S3636R1011B(X)A

**Dating Stickers** 

### 3 ways to implement the **Expected Sign Life** or the

### **Blanket Replacement Method**

of maintaining traffic sign retro-reflectivity.

### **Expected Sign Life METHOD:**

Signs must be replaced before they reach the end of their expected sign life. An agency must have documentation of expected replacement for individual signs.

### **Blanket Replacement METHOD:**

The agency will replace all the signs in an area or of a specific series at given intervals. The agency can use stickers that specify installation dates to help them know when to replace all signs in the area or series

Specify Year and Material when ordering. High Intensity (H) or Engineer Grade (E)

### **GENERIC**

**DATING STICKER** 

2 1/4" WIDE x 1 1/8" HIGH

**WARNING** 

**MESSAGE** 

**DATING STICKER** 

4" WIDE x

2 1/4" HIGH

**UNIQUE** 

**DATING STICKER** 

4" WIDE x

2 1/4" HIGH

S1818OM11HBA

Yellow HIP w/ Yellow

plastic reflectors

S1818OM41HBA

Red HIP w/ Red plastic

The Generic dating sticker provides the year and you simply punch out the month that applies to either the date of installation or replacement date.

### The Warning Message dating sticker provides a deterrent

to vandalism and theft while still maintaining the date of installation or replacement date.

The Unique dating sticker serves both purposes listed above while also allowing you to use logos and text of your choosing.

### Sign Installation Date Style #DGID(X)15

1 2 3 4 5 6 2015 7 | 8 | 9 | 10 | 11 | 12

2025 7 8 9 10 11 12

**Expected Sign Life Style** #DGES(X)25

WARNING

### Sign Installation Date Style #DWID(X)15



**Expected Sign Life Style** #DWES(X)25

**Sign Installation Date Style** #DUID(X)15





Expected Sign Life Style #DUES(X)25





















### **Markers & Delineators**



3.25" Plastic **Back with Center** Mounting Hole


RD1314BR - Red RD1314BW - White RD1314BY - Yellow

### **Aluminum with HIP reflective**



BA080HYE0404D

BA080HWH0404D



BA080HWH0408D

TYPE I OBJECT MARKERS

\$1818OM12HA Black w/ Yellow HIP reflectors



RANSOHYF1818D OM1-3

### **HIP Yellow**

### **END OF ROADWAY MARKERS**



\$1818OM42HA Black w/ Red HIP

standard lead times.

please specify when placing order.

and lead times.



BA080HRE1818D



OM3L(X)A



S1236 OM3R(X)A



S1236 OM3C(X)A

### S1206OM22HYA S1206OM21HHBA

TYPE II

**OBJECT MARKERS** 



TYPE III **OBJECT MARKERS** 

### **Horizontal Alignment and Intersection Warning Signs**



Turn Left S3030W11L(X)A S3636W11L(X)A



Turn Right S3030W11R(X)A S3636W11R(X)A



Curve Right S3030W12R(X)A Curve Left S3030W12L(X)A S3636W12L(X)A S3636W12R(X)A



Reverse Turn Left S3030W13L(X)A S3636W13L(X)A



Reverse Turn Right S3030W13R(X)A S3636W13R(X)A



S1824W18(X)A S2430W18(X)A



Reverse Curve Left S3030W14L(X)A S3636W14L(X)A



Reverse Curve Right \$3030W14R(X)A S3636W14R(X)A



Winding Road Left S3030W15L(X)A S3636W15L(X)A



Winding Road Right S3030W15R(X)A S3636W15R(X)A



Hairpin Curve Left S3030W111L(X)A



Hairpin Curve Right S3030W111R(X)A



For Maximum Visibility use Fluorescent Yellow Chevrons. Call for a quote.



Side Road Oblique Left S2424W23L(X)A S3636W23L(X)A



Side Road Oblique Right S2424W23R(X)A S3636W23R(X)A



Side Road S2424W22(X)A S3030W22(X)A S3636W22(X)A



Horizontal Alignment Right S3636W110R(X)A




Horizontal Alignment Left S3636W110L(X)A



TRAFFIC **CIRCLE** 



Circular Intersection S2418W1612P(X)A S2424W26(X)A \$3030W26(X)A S3636W26(X)A



RPBCAB2 Chevron Adjustable Bracket Fits 12x18, 18X24 & 24X30 Chevrons

RPBCAB3 Chevron Adjustable Bracket Fits 24X30 & 30X36 Chevrons



Y Intersection S2424W25(X)A \$3030W25(X)A S3636W25(X)A



T Intersection S2424W24(X)A \$3030W24(X)A S3636W24(X)A



Crossroad S2424W21(X)A \$3030W21(X)A S3636W21(X)A



Offset Side Road Left \$2424W27I (X)A S3030W27L(X)A



Offset Side Road Right S2424W27R(X)A S3030W27R(X)A



Single Arrow S4824W16(X)A



**Double Arrow** \$3618W17(X)A S4824W17(X)A

### **Warning and Passing Signs**



Merae Left S3030W41L(X)A S3636W41L(X)A



Merge Right \$3636W41R(X)A



Pavement Width Transition Left \$3030W42L(X)A S3636W42L(X)A



**Pavement Width** Transition Right \$3030W42R(X)A S3636W42R(X)A



NEXT

\* Specify Distance



S3024W163P(X)A \* Specify Distance



**Supplemental Plaques** 

S2418W1613P(X)A



S2418W162P(X)A \$3024W162P(X)A Specify Distance



\$3030W43L(X)A S3636W43L(X)A



Added Lane Right \$3030W43R(X)A S3636W43R(X)A



Two Way Traffic S3636W63(X)A



S3030W91L(X)A S3636W91L(X)A







S3012W163AP(X)A Specify Distance

**FIRST** 

S08(XX)W168P(X)A \* Specify Text



S2412W169P(X)A



S2412W167PL(X)A S3018W167PL(X)A



\$3030W91R(X)A S3636W91R(X)A



S3030W92L(X)A S3636W92L(X)A



\$3030W92R(X)A S3636W92R(X)A



\$4030W143(X)A S3648W143(X)A



S2418W166PR(X)A



S2418W166PL(X)A



S15(XX)W168AP(X)A

S2418W165P(X)A

**Low Clearance Signs** 



S2412W167PR(X)A

Customize Your Legends



Low Clearance 0W122(X)A



Specify Height (W-122A)

◆ ELM STREET LUMSDEN RD ◆



S2418W122P(X)A



S3636W122(X)A S4848W122(X)A

S7824W122A(X)A

### **Vehicular & Non-Vehicular Traffic Signs**



Truck Crossing S2424W86(X)A \$3030W86(X)A



Cattle Traffic S2418W114P(X)A S2424W114(X)A \$3030W114(X)A

S3636W114(X)A



Truck Crossing S2424W1110(X)A S3030W1110(X)A



Emergency Vehicle S2418W118P(X)A S2424W118(X)A \$3030W118(X)A



Farm Machinery Traffic \$2424W115(X)A S3636W115(X)A



Snow Mobile Traffic \$2424W116(X)A S3030W116(X)A S3636W116(X)A



Farm Machinery Traffic \$2424W115A(X)A S3636W115A(X)A



**Equestrian Traffic** \$2424W117(X)A



Bicycle Traffic S2424W111(X)A S3030W111(X)A



Golf Cart Traffic S2424W1111(X)A \$3030W1111(X)A



Horse & Buggy Traffic S2424W1114(X)A S3636W1114(X)A



Pedestrian Traffic S2424W112(X)A S3030W112(X)A



Deer Traffic S2424W113(X)A S3030W113(X)A S3636W113(X)A

S3636W117(X)A



Handicapped \$3030W119(X)A S3636W119(X)A



Playground \$2424W151(X)A S3030W151(X)A S3636W151(X)A



Ducks Crossing \$2424W1112(X)A S3030W1112(X)A S3636W1112(X)A

Supplemental Plaques available to be displayed below Symbol Signs (CATTLE XING and FIRE STATION shown)

### **FYG Pedestrian Signs**



S2412W167PRDAG



S2412W167PLDAG \$3018W167PLDAG



S3636W118(X)A

\$2424W111DAG S3030W111DAG



S2412W169PDAG \$3018W169PDAG





S2418W166PLDAG



S2418W166PRDAG



Handicapped S3030W119DAG S3636W119DAG



Pedestrian Traffic S<mark>2424</mark>W112DAG S3030W112DAG S3636W112DAG

### **Neighborhood & Child Safety Signs**



S2424W404(X)A S3030W404(X)A



S2424W401(X)A S3030W401(X)A



S2424W406(X)A



S1824W421(X)A



S2424W422(X)A S3030W422(X)A



S2424W404A(X)A S3030W404A(X)A



S2424W425(X)A S3030W425(X)A



Playground S2424W151(X)A S3030W151(X)A S3636W151(X)A



S2424W423(X)A S3030W423(X)A



S2424W403(X)A S3030W403(X)A



S2424W393(X)A S3030W393(X)A



S1824PC135(X)A







Advance Warning S3636W104R(X)A



Railroad Advance Warning S3030W101(X)A S3636W101(X)A

Enhance safety by making signs more visible using the **Brite-Max Post** Reflector System! See page 15 for more details.



**Highway Rail Grade Signs** 

Advance Warning



Skewed Crossing S3636W1012(X)A



Advance Warning

Storage Space S3636W1011(X)A



Number of Tracks S2709R152P(X)A Specify Tracks S3636W105(X)A



Railroad Crossing S4809R151(X)A



Low Ground

S2430R88(X)A

### **Roadway Conditions and Advance Traffic Control Signs**



S2424W89(X)A S3030W89(X)A \$3636W89(X)A



S3030W89B(X)A



S2424W817L(X)A S2424W817R(X)A S3030W817L(X)A S3030W817R(X)A \$3636W817I (X)A \$3636W817R(X)A



S2424W823(X)A S3636W823(X)A



S2424W825(X)A S3030W825(X)A \$3636W825(X)A



S2424W822(X)A S3636W822(X)A





\$2424W815(X)A S3030W815(X)A



S2424W411(X)A S3030W411(X)A



\$2424W405(X)A S3030W405(X)A



\$3030W34(X)A S3636W34(X)A



\$2424W818(X)A S3030W818(X)A S3636W818(X)A



S3636W816(X)A



S2424W816(X)A S3030W816(X)A



\$2406W142AR(X)A S3608W142AR(X)A



AHEAD

S2418W32AP(X)A \$3030W32(X)A

S3636W32(X)A

AHEAD S2418W31AP(X)A

\$3030W31(X)A

S3636W31(X)A











S3030W51(X)A S3636W51(X)A



S2424W821(X)A S3636W821(X)A



S3030W52(X)A S3636W52(X)A

LOOSE

**GRAVE** 

S2424W87(X)A

\$3030W87(X)A



S3636W53(X)A

ROUGH

ROAD

S2424W88(X)A

\$3030W88(X)A



\$3636W82(X)A



S3030W83(X)A \$3636W83(X)A



S2418W33P(X)A S3030W33(X)A S3636W33(X)A



\$2424W71(X)A S3636W71(X)A



S2424W84(X)A \$3030W84(X)A S3636W84(X)A

**ENTERING** 

**HIGHWAY** 

S2424W414(X)A



Slippery When Wet \$2424W85(X)A S3636W85(X)A

**BRIDGE** 

0U1

S2424W415(X)A

\$3030W415(X)A



**Double Arrow** \$3030W121(X)A S3636W121(X)A



S2424W141(X)A \$3030W141(X)A S3636W141(X)A



S2424W814(X)A

S3030W814(X)A

S3636W814(X)A

S2424W142(X)A \$3030W142(X)A S3636W142(X)A



Divided Hwy \$3636W61(X)A



Divided Hwy Ends \$3636W62(X)A



HIDDEN

ENTRANCE

\$3030W424(X)A



\$2424W155(X)A



\$2424W156(X)A



S2424W171(X)A S3030W171(X)A S3636W171(X)A



\$3030W203R(X)A



\$2424W402(X)A S3030W402(X)A S3636W402(X)A



\$2424W81(X)A S3030W81(X)A S3636W81(X)A



S2424W813(X)A

### **Speed Advisory Signs**



S1818W131P10(X)A

S1818W131P30(X)A

S2424W131P30(X)A



S1818W131P15(X)A

S1818W131P35(X)A

S2424W131P35(X)A



S1818W131P20(X)A

S1818W131P40(X)A

S2424W131P40(X)A



S1818W131P25(X)A

S1818W131P45(X)A

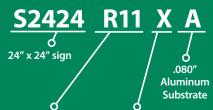
S2424W131P45(X)A



Speed Reduction 536W35(XX)(X)A







Manual of Uniform Traffic Control Devices (MUTCD) Code

Reflective Type Must Specify When Placing Order



S1218R7360(X)A

**BUSES** 

ONLY

S1218R7304(X)A

NO

**PARKING** 

SCHOOL

HOURS

S1218R7217(X)A

**BEGIN** 

HIGHER

**FINES** 

ZONE



S1218R7310(X)A



S1218R7321(X)A



S1218R7309(X)A

RESERVED FOR SCHOOL **BUSES** 

S1218R7323(X)A

**END** 

**SCHOOL** 

SPEED

LIMIT

S2430S53(X)A

**FINES** 

**HIGHER** 

S2418R26P(X)A



S2430S52(X)A **END** 

HIGHER **FINES** ZONE

WHEN

FLASHING

S2410S44P(X)A

S2410S42P(X)A

S2430R210(X)A S2430R211(X)A



S2410S41P(X)A \*Specify times



S2410S46P(X)A



S2412W165PDAG S3018W165PDAG



S2412S47PDAG S3018S47PDAG



STOP

S2412W167PRDAG





page 35.

S2412W167PLDAG S3018W167PLDAG





S1236R16AHDAG S1236R16HDAG

S2412W166PRDAG S3018W166PRDAG



S2412W166PLDAG



S2418W162PDAG S3024W162PDAG \*Specify FEET

S3018W166PLDAG



SCHOOL

S2408S43PDAG

S2412W162APDAG 018W162APDAG \*Specify FEET



S2412W169PDAG \$3018W169PDAG

SCHOOL

AHEAD

20 MPH

**AHEAD** 

\*Specify Speed



18"x18" STOP/STOP School Crossing Hand Paddles

### **In-Street Pedestrian Signage**



WITHIN

CROSSWALK

Quickly grabs motorist's attention and alerts them to pedestrians in crosswalk.

- Utilizes Highly Visible, Reflective Diamond Grade Fluorescent Yellow Green sheeting plus FYG posts.
- 12X36 Yield to Pedestrian -or-Stop for Pedestrian signs are constructed of durable plastic.

### 52" X-Tube Rigid Upright with Sign

PART #	LEGEND
RPOFPIPX50WHTSS603	YIELD to Ped - Double Faced
RPOFPIPX50WHTSS602	YIELD to Ped - Single Faced
RPOFPIPX50WHTSS605	STOP for Ped - Double Faced
RPOFPIPX50WHTSS604	STOP for Ped - Single Faced

Choose Sign from above to use with the Yeti Base RPOFZPXTUBEBASEYETI "The Yeti" 40# Portable Base: A heavy duty portable base used in conjunction with our X-Tube upright.

### Children and other pedestrians STATE are at risk when crossina LAW the street every single day.

### 42" EFX FYG Flexible Safety Post with Sign ST0P PART#



CROSSWALK

LEGEND RPOFPIPFG342FLGFX613 YIELD to Ped - Double Faced RPOFPIPFG342FLGFX612 YIELD to Ped - Single Faced RPOFPIPFG342FLGFX615 STOP for Ped - Double Faced RPOFPIPFG342FLGFX614 STOP for Ped - Single Faced

Choose Sign from above to use with the Banana Base or Fixed Base

RPOFZPBASEBANANA 35# Portable Banana Base: A rubber base for demanding applications.

Also Available: The 300 FYG Fixed Base for fixed installations where the post and base will remain on the road surface for an extended period of time

Bases are constructed of a UV stable, high impact plastic Safety posts are mounted to the base with two nylon locking pins. Bases are secured to the roadway with either epoxy or bolts. RPOFZPFG300BAFYG

**Fixed Base** 





\$1218R161(X)A S1824R161(X)A



S1218R163(X)A \$1824R163(X)A



S1218R162(X)A S1824R162(X)A



S1218R164100(X)A \$1218R164250(X)A S1218R164500(X)A \*Specify Fine



S1218R173(X)A S1824R173(X)A



S1218PC114(X)A S1824PC114(X)A \*Add Your **Custom Legend** 



**FASTEN** 

SEAT

BELT

S3024PC113(X)A S4830PC113(X)A \*Add Your **Custom Legend** 



S1218PC110(X)A S1824PC110(X)A

### **Neighborhood Watch**



S1218PC105(X)A



Call For Info



S1824PC130(X)A



**Seat Belt Awareness** 

S3018R7204(X)A



S1824LE102(X)A





S1218LE101(X)A

### **Route Marker Auxiliaries**

### 3 Versions Available



Order by placing an (I), (U), or (C) in the item code as appropriate.





**EAST** 

S2412M32(X)(X)A

**BUSINESS** 

S2412M43(X)(X)A

**Bicycle Routes** 



S1209M61B(X)A M5, M6 Series M2, M3, M4 Series

All Legends shown below are available in Green for Bike Routes

### Use 30" x 24 " for 3 Digits Routes

ANIMAL CONTROL

LEASH LAWS

STRICTLY ENFORCED

ALL ANIMALS MUST BE

**UNDER RESTRAINT** 



County Route Marker



Interstate Shield S2424M11(X)A S3024M11(X)A



U.S. Route Marker S2424M14(X)A S3024M14(X)A

S2412M41A(X)(X)A

**TEMPORARY** 

S2412M47(X)(X)A

S2115M62L(X)(X)A



State Route Marker S2424M15(X)A S3024M15(X)A

North

S2412M31(X)(X)A

**BY-PASS** 

S2412M42(X)(X)A



S2115M51L(X)(X)A



S2115M51R(X)(X)A



S2115M64(X)(X)A

### **SOUTH**

S2412M33(X)(X)A



S2412M44(X)(X)A



S2115M52L(X)(X)A



S2115M65(X)(X)A



S2412M34(X)(X)A



S2412M45(X)(X)A



S2115M52R(X)(X)A



S2115M66L(X)(X)A



**ALTERNATE** 

S2412M41(X)(X)A



S2115M61(X)(X)A

S2115M66R(X)(X)A



S2115M67L(X)(X)A



S2412M414(X)(X)A



S2412M47A(X)(X)A



S2115M62R(X)(X)A



S2115M67R(X)(X)A

S2115M63(X)(X)A





S1818R11(X)A S3030R11(X)A









**PASS** WITH CARE

**PARKING** 





S1818R12(X)A S3030R12(X)A S2418R317(X)A

S2408R317AP(X)A

S1218R42(X)A S1824R42(X)A

**Bicycle** Parking Area S1218D43L(X)A

\$1212R93CP(X)A

S1218R95(X)A









**KEEP** LEFT IRIGHT Ø\$€







\$1818R56(X)A S2424R56(X)A

S1218R79(X)A

S1218R79A(X)A

S1218R97(X)A

S1218R1022(X)A

\$1218R96(X)A

S2418D111(X)A















S1818W54A(X)A

Bicycle Hill S1818W75(X)A S3030W75(X)A

S1209W810P(X)A

S1818W810(X)A S3030W810(X)A

S1824W161P(X)A S2424W111(X)A

Bicycle Route U.S. S1824M19(X)A

Bicvcle Route S1824M18(X)A

S1218M18A(X)A S1824M18A(X)A

### **Guide Signs**







Airport S2424I5(X)A



S3024D41(X)A



Library S<mark>2424</mark>I8(X)A



S3624I10(X)A S4836I10(X)A



S3024I9(X)A

City Park



HOSPITAL S2406D92PA(X)A





S2406D92PG(X)A



S2406I8P(X)A



S2406D92PB(X)A





### To stay in compliance with the MUTCD, we recommend using High Intensity Prismatic for Guide Signs

**Customized Guide Signs** for your State, County, City, Town or Community.

Call Sales for a Specialized Quote.

### **Custom Text Stop Signs**













S1218RDTWD(X)A S1824RDTWD(X)A

IT CAN WAIT

**TEXT STOP** 5 MILES



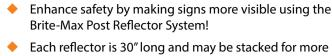
### **Street Name Signs**

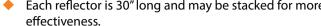
### **Easy Order Checklist:** Roadway Type Local Two Lane Roads 0-25 MPH MUTCD guidance - Initial upper-case letters at least 4" high and lower-case letters 3/4 height of upper-case. Select Blade CUSTOM DR Blade Height: 6" | Corner Radius .75" 8 Dimensions Maple -Letter Height: 4" | Prefix/Suffix Height: 2" Flat Blade .080" Aluminum Font: Highway Gothic B | Case: U/L CUSTOM DR **Extruded Blade** NO RADIUS Blade Height: 6" | Corner Radius .75" 6" and 9" Blade Heights Only MAIN Letter Height: 4" | Prefix/Suffix Height: 2" Font: Highway Gothic B | Case: Upper П **Econo Vandal Resistant** 3MM ACM MATERIAL - NO SCRAP VALUE Blade Height: 8" | Corner Radius .75" We recommend using 3111 6", 8" and 9" Blade Heights Only Hickory u Letter Height: 4" | Prefix/Suffix Height: 2" **High Intensity Prismatic for** Font: Highway Gothic B | Case: U/L 2 Reflective Type **Ground Mounted** Blade Height: 8" | Corner Radius .75" **High Intensity Prismatic Street Name Signs** Hickorv Letter Height: 4" | Prefix/Suffix Height: 2" Font: Clearview | Case: U/L П **Engineer Grade** Two Lane Roads Over 25 MPH and Multi Lane Roads 0-40 MPH MUTCD guidance - For ground and **VIP** overhead mounted signage, White MUTCD guidance - Initial upper-case letters at least 6" high and lower-case letters 3/4 height of upper-case reflective must be $\geq$ 120 candlepower. Green must be $\geq$ 7. П DG<sup>3</sup> Blade Height: 9" | Corner Radius .75" Second -Letter Height: 6" | Prefix/Suffix Height: 3" **©** Color Scheme Font: Highway Gothic B | Case: U/L White on Green Blade Height: 9" | Corner Radius .75" SECOND S Letter Height: 6" | Prefix/Suffix Height: 3" White on **Blue** Font: Highway Gothic B | Case: Upper White on Brown Blade Height: 12" | Corner Radius 1.5" Seventh st Letter Height: 6" | Prefix/Suffix Height: 3" Black on White Font: Highway Gothic B | Case: U/L Other MUTCD guidance - Acceptable alternative background colors to Green are Blue, Brown or White. The legend shall Blade Height: 12" | Corner Radius 1.5" Seventh s be White, except for Black on White signs. Letter Height: 6" | Prefix/Suffix Height: 3" Font: Clearview | Case: U/L 4 Sides **Multi Lane Roads Over 40 MPH Double Face Standard** MUTCD guidance - Initial upper-case letters at least 8" high and lower-case letters 3/4 height of upper-case. Single Face Blade Height: 12" | Corner Radius 1.5" Cherry We recommend using 311 **Border** <sub>MUTCD</sub> Letter Height: 8" | Prefix/Suffix Height: 4" Font: Highway Gothic B | Case: U/L **Diamond Grade Cubed for** guidance None -Borders are Overhead Mounted optional, but if Blade Height: 12" | Corner Radius 1.5" Edge Cherr used, must be **Street Name Signs** Letter Height: 8" | Prefix/Suffix Height: 4" the same color Inset as the letters. Font: Clearview | Case: U/L 6 Logo or Route Symbol **Overhead Mast Arm** MUTCD guidance - Initial upper-case letters at least 12" high and lower-case letters 3/4 height of upper-case. None MUTCD guidance - Route symbols or Logos may be placed Yes on the left side of a sign. The Blade Height: 18" | Corner Radius 1.5" Custom DI maximum height is the same as Letter Height: 8" | Prefix/Suffix Height: 8" the letter height. Font: Highway Gothic C | Case: U/L **7** Vandal Resistant **Hole Punch** Blade Height: 24" | Corner Radius 1.5" Holly Ct None Letter Height: 12" | Prefix/Suffix Height: П VPA 12 Bolt thru Font: Highway Gothic C | Case: U/L П Other Street Name Signs are Priced based on Length. Please e-mail or Blade Height: 24" | Corner Radius 1.5" Third St fax your list of signs, along with the Letter Height: 12" | Prefix/Suffix Height: specifications you've selected for a

Font: Clearview | Case: U/L

personalized quotation.

### **Brite-Max Post Reflectors**





- Fasten to U-Channel, square, or wood posts.
- reflective sheeting on .080" Aluminum: Engineer Grade, High Intensity, VIP Diamond Grade™, or Fluorescent VIP Diamond Grade™
- Mounting hardware is available, sold separately.
- Other lengths available. Call for quote.

### **Alert Flag Bracket**



RSPFLAGVINYL1824 18x18 Vinyl Flag w/24" Handle

RSPFLAGVINYL2436 24X24 vinyl Flag w/36" Handle

Orange Flags above a regulatory, warning, or guide sign. The Alert Flag Bracket accepts two flags with 3/4" wood dowel handles.

> OAFBRKT Alert Flag Bracket



**W16-18P NOTICE Sign** 

### W16-15P NEW Sign

### **Diagonal Stripes**



Black and Yellow diagonal stripes may be used around a warning sign. Order the sign 6" larger

Example: 30x30 sign becomes 36x36

### **NOTICE**

**WEIGHT** LIMIT TONS

This sign may be used above a warning or regulatory sign.

S2412W1618P(X)A

### above regulatory



a warning or sign if the regulation or condition is new.

May be used

### S2412W1615P(X)A

### **Supplemental Beacon**





Type B Light 6 Volt battery

LED bulbs

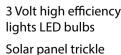
Detachable lens available upon request

RSPBLBL6YY - Yellow Lens RSPBLBL6RY - Red Lens Type B LED



RSPRI BI 3YYSA - Yellow Lens RSPBLBL3RYSA - Red Lens Type B Solar LED

### Type B Light



charges "D" Cell alkaline batteries to give a long lasting, more reliable power source.



# THE CUSTOM STREET NAME SYSTEM



### **Necessities:**

- Select a Street Sign Blade, Shape and Size\*
- Select a Bracket\*
- Select a Post Top Finial
- Select a Post Length

TO CREATE A Custom STREET NAME YSTEM:

### **Accessories:**

- **Post Bases**
- **Traffic Signs & Sign Frames**
- **Break-a-way Compliant Post Support**
- **Custom Color Powder Painting**

\* Street signs and brackets may be mounted in the Standard, Inverted, and Offset Configurations

Detailed Order Forms may be obtained by wnloading the pdf files at

O1004J 30 x 11.5

O1004C 36 x 14.25



O1001J 30 x 11 O1001C 36 x 13.5



O1025J 30 x 10 O1025C 36 x 12



O1016J 30 x 12.5 O1016C 36 x 15



O1003J 30 x 9.5 O1003C 36 x 12.75



Sizes follow

the quidelines

in the MUTCD

(Manual

on Uniform

Traffic Control

Devices), the

national standard used

for all roads,

including

private roads

open to public

travel.

### **Choose a Sign Blade Size:**



For use on low volume roads with **Speed Limits** 25 MPH or less



- 4" Letter Height minimum
- Use with any CPC 30" **Ornamental Brackets**

### 36" Sign Blade

For use on higher volume, conventional roads with Speed Limits over 25 MPH



- 6" Letter Height minimum
- Use with any CPC 36" **Ornamental Brackets**

NOTE: Sign Sizes do NOT include 3/4" lip

Brackets are powder painted Satin Black to match posts and finials.

**Choose a Bracket:** 

- Black 1/4" x 1" torx head screws included to attach posts and signs.
- Ask for square back plate if you intend to mount brackets to a flat surface.
- Round Post and Square Post/Flat wall mount available.
- 30" and 36" sizes for mounting the corresponding size sign.

OB1227C 36" Dogwood Bracket

**R3BKBKLD** - Round Post

R3BKBKLD - Round Post

### **Choose a Post Top Finial:**

- Post Top Finials are powder painted Satin Black to match post and brackets.
- 3 black set screws to attach to the post are included. The allen wrench to tighten set screws is NOT included.



OPA657MD Pineapple Top Finial Spear Top Finial



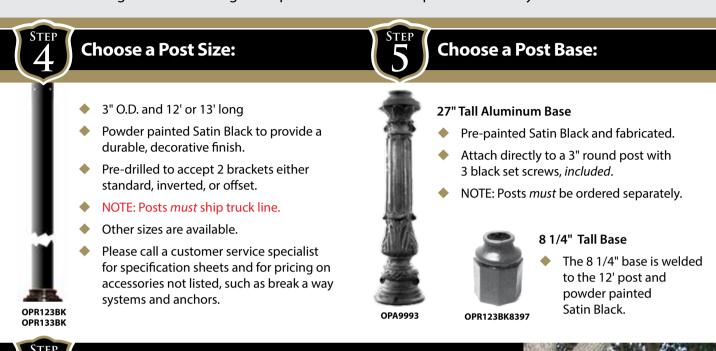
OPA9516MD

OB1227J 30" Dogwood Bracket S3BKBKLD - Square Post/Flat Wall Mount OB1228C 36" Scroll Bracket

**R3BKBKLD** - Round Post OB1228J 30" Scroll Bracket R3BKBKLD - Round Post S3BKBKLD - Square Post/Flat Wall Mount

The modular nature of the system allows you to coordinate your street name signs, way-finding signs, mailboxes, entrance signs, and more while creating a decorative look for your town or neighborhood.

CPC is a leader in the Traffic Sign Industry. We pass our knowledge on to you regarding the most current federal regulations governing the manufacture and mounting of traffic and street signs. These regulations deal with subjects such as break-a-way supports, minimum retro-reflectivity, and private roads open to public travel. MUTCD information can be found throughout this catalog to help determine the best products for all your needs.






### **U-Channel Posts & Accessories**











- U-Channel posts are manufactured from high tensile steel.
- Available in your choice of hot dip Galvanized or Green paint finish.
- Punched full length with 3/8" holes on 1" centers.
- Measured by length and pounds per foot.
- Other lengths and weights available in 50 piece bundles.
- Call for a quotation.

NOTE: POSTS TALLER THAN 8' MUST SHIP TRUCK LINE.

Stock #	Size	Finish	
RPOCG0352*	3.5FT • 2LB Galvanized		
RPOCG061	6FT • 1.12LB	Galvanized	
RPOCG071	7FT • 1.12LB	Galvanized	
RPOCG062	6FT • 2LB	Galvanized	
RPOCG082	8FT • 2LB	Galvanized	
RPOCG0925	9FT • 2.5LB	Galvanized	
RPOCG102	10FT • 2LB	Galvanized	
RPOCG122	12FT • 2LB	Galvanized	
RPOCG123	12FT • 3LB	Galvanized	
RPOCP0352*	3.5FT • 2LB	Green	
RPOCP061	6FT • 1.12LB	Green	
RPOCP062	6FT • 2LB	Green	
RPOCP072	7FT • 2LB	Green	
RPOCP082	8FT • 2LB	Green	
RPOCP102	10FT • 2LB	Green	
		_	

### Sign Saver

Place between sign and post and sign will not bend from over tightening.



BA080SAVER

### **Anchor Plate**

Galvanized anchor plate keeps post firmly in place.



**BA080APLATEUCH** 

### **U-Channel Break-A-Way Systems**



RPOCZSAFETYSPLICE for 1-2 1/2 lb posts RPOCZSAFETYSPLICE3 for 3-4 lb posts

### Safety Splice System

- Ingeniously simple design by Chicago Heights Steel.
- **FHWA & AASHTO** approved.
- Posts to 4 lbs.
- Two special bolts & spacers join base post to top post.



### **Lap Splice System**

- **Economical breakaway** system by Marion Steel.
- FHWA & AASHTO approved
- Posts to 4 lbs. Two special bolts & spacers join base post to top post.

RPOCZLAPSPLICE Silver for 2-21/2 lb posts 1/2" x 3/4" x 5" RPOCZLAPSPLICEG Gold for 3-4 lb posts 1/2" x3/4" x 5"



### **U-Channel Post Hardware**

### **Standard System**



RHW516NYLON Nvlon Washer 5/16



Zinc Lock Washer 5/16"



RHB51625H Zinc Hex Bolt 5/16"X2 1/2"



5/16" Zinc Nut



5/16" Fluted Tamper Resistant Nut



RHN516FLUTEDA



RHTN31



RHW516 Zinc Washer 5/16"

Special System



**Tool For Fluted Nut** 

### **Vandal Proof System**

### **Rivets & Rivet Gun**



RHRBALM8BP18 1.12# U-Channel Post

RHRBALM8BP26 2# U-Channel Post 1.5" Square Post

RHRBALM8BP34 3-4# U-Channel Post 2" Square Post





RHB51625OW One-Way Tamper Bolt 5/16" X 2 1/2"



Nylon Washer



5/16" X 2 1/2" RHB51630CAT 5/16" X 3" Zinc Carriage Bolt



RHN516VPA Econo 5/16" Breakaway Vandal Proof Nut



RHN516VPAPREMIUM 5/16" Breakaway Vandal Proof Nut Made In The U.S.A.

<sup>\*</sup> Base Posts for Breakaway Feature

### **Round Posts and Brackets**

2 3/8" O.D. Round galvanized steel posts available in 10' and 12' lengths

> Wall thickness is .065" (16 gauge)

For mounting sign to 2 3/8" O.D. round post.

**NOTE:** 

**MUST SHIP** 

TRUCK LINE.

Single or back to back brackets and closure caps are available.



THESE POSTS RPBRPCDC250



RPBZ300 for 3" O.D. Post



RPBZBB832 Back to Back

### **Round Post Break-A-Way Systems**

### **Round Post Anchor Plate**

Solve your round post anchoring problem with these anchor plates designed to keep post from turning and reducing the need for concrete.





RPBRPCLCAP

Closure Cap





POZ-LOC® Socket System - a simple, cost effective way to install small signs without digging, concrete, threading, or nuts and bolts. Simple to use, a socket assembly includes a 27" socket & wedge. Post is not included.

RPORZPOZLOCSW for 2 3/8" O.D. Post

### **Square Posts**

Upright Post		Base Post/ Sleeves		
Part#	Size	Size Part#		
RP0SG0814175	8' 14 Gauge 1.75"	RP0SG03122	3' 12 Gauge 2.00"	
RP0SG1014175	10' 14 Gauge 1.75"	RP0SG0312225	3' 12 Gauge 2.25"	
RP0SG1214175	12' 14 Gauge 1.75"	RP0SG0151225	1.5' 12 Gauge 2.50"	
RP0SG08142	8' 14 Gauge 2.00"	RP0SG025122	2.5' 12 Gauge 2.00"	
RP0SG10142	10' 14 Gauge 2.00"	RP0SG035122	3.5' 12 Gauge 2.00"	
RP0SG12142	12' 14 Gauge 2.00"	NOTE POST	C TALLED TUAN O	
RP0SG051215	5' 12 Gauge 1.5"		S TALLER THAN 8' P TRUCK LINE.	
RP0SG0512175	5' 12 Gauge 1.75"			



- Superior torsional strength with easy, safe installation by hand or with power equipment.
- Convenient sign mounting before installation.
- Versatile, 4-sided sign mounting, at any height.
- Fast and economical replacement of damaged sign posts.
- Re-usable materials.
- FHWA-approved yielding capability.
- Other sizes, gauges, & lengths available.

### **Square Post Hardware & Break-A-Way Systems**



Round Posts RPORG10 10 FT. x 2 3/8" O.D.

RPORG12

12 FT. x 2 3/8" O.D.

### **V-Loc Post Anchors**

Models available for concrete, asphalt or soil installation to fits a variety of post types and sizes.



### **V-loc Post Anchors**

- **FLUSH MOUNT** Helps prevent vehicle rollovers.
- NCHRP 350 APPROVED Allows product to breakaway when hit by vehicle.
- **GUARANTEED REUSABILITY** Saves time and money for customer.
- **STABILIZER BAR & BOLT** Anti-twist and turning.
- **YIELD AND RELEASE METHODS** Allocates time for post to pop up, allows drivers to drive thru.



RHRDRIVEA **Aluminum Drive Rivet** for square post



RPBSP175PCAP RPBSP2PCAP Pyramid Cap



### **Breakaway Anchor** Installation

A POZ-LOC® Performance Post anchor can be driven into the ground first, allowing crews to work at ground level for quicker, costeffective installations or replacement of damaged signposts.



RHBCORNERBOLT25 Corner bolt to mount top post to base post. (up to 2.5") Choose a nut from page 18.



### **Drive Caps & Post Drivers • Pullers**



The Jack Jaw's patented jaw mechanism provides a positive grip that prevents strain and gives you a 16:1 mechanical advantage. The Jack Jaw 500 series super pullers, also available.

RPEPJACKJJ0300 (u-channels) RPEPJACKJJ0304 (2-2 1/2" squares) RPEPJACKJJ0305 (2 3/8" O.D. rounds)



**RPEDMHDH8** One Man Post Driver 65" Long - 47 Lbs. 3 5/8" I.D.



RPEDCH30100 Steel 2 3/8" Round Post Steel 2# U-Channel Drive Cap - 4.5 Lbs



RPEDCH17BIGBOYDRIVE Big Boy 3-4# U-Channel Drive Cap - 18 Lbs



RPEPPL3 Hydraulic Post Puller Jack



RPEPH7 Jack Base and Heavy Duty Handle (Puller Not Included)



**RPEPUJACK** U-Jack U-Channel Square Post Puller . (Detachable puller NOT required)

Drive Cap - 3 Lbs



### **Super-Lok Premium Brackets**

### SUPER-LOK Premium Brackets - 5 1/2" slot includes hardware for Flat (F) or Extruded (X) sign blades.



RPB990F RPR990X Crosspiece



RPB457F RPB457X 45° Universal \*(100/box)



RPB91UF-NU180 RPR91UX-NU180 180° U-Channel Cap



RPB91UF-OL90 RPR91UX-OL90 90° U-Channel Cap



RPB922F RPB922X **Round Post Cap** 2 3/8" OD



2" Square Post Cap RPB134SQF RPB134SQX 1 3/4"" Square Post Cap

Individually or in Boxes of 50\*

ORDER

\* 45° Universal comes 100/box

### 12" Jumbo Brackets



RPB412UFOL90 RPB412UXOL90 90° U-Channel Cap U-Channel (30/box)



RPR412UXNU180 180° U-Channel Cap U-Channel (30/box)



RPB412RF RPB412RX Round Post Cap (25/box) 2 3/8" OD



RPB412SQX 2" Square Post Cap(30/box) RPB412SQF134

RPB412SQX134 1 3/4"Square Post Cap (30/box)

### **Rok-Pruf Econo Brackets**





Crosspiece

RPBROKPRUF1 180° U-Channel Cap



RPBROKPRUF2 Round Post Cap 2 3/8" OD

**ROK-PRUF Econo Brackets** 3 3/8" Slot for Flat Blades. Includes hardware.









### **Miscellaneous Brackets**

### Code F = Flat Blade Code X = Extruded Blade



dd Visibility to High Risk Are

Add-On Brite-Max **Post Reflectors** for enhanced safety and visibility!



RPB827F RPB827X 4"X4" Wood Post



RPBM317F RPBM317X Decorative Top Finial



BA080SAVER 3" X 3" Chain link Fence Bracket Sign Saver



Installing Sign Savers between the sign and the **U-Channel** Post prevents bending of signs from over tightening.

### **Bracket Hardware • Tools**



RHBHP76 **Button Head** Vandal Resistant Bolt (100/Box)



RHBSK56 Standard Set Screw 100/Box



RHBSSK56 Stainless Steel Set Screw (100/Box)



RHBPRP38 Center Pin Set Screw 100/Box





RHBVPA12 12 Point Vandal Resistant Bolt (100/Box)



RHBVPA12T43 12 Point Tool For RHBVPA12



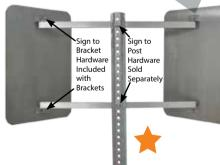
Allen Wrench Tool For Set Screws and RHBHP76



RHBSSKF100 Allen Wrench Tool For Set Screws and RHBHP76

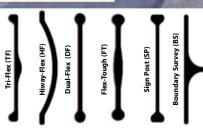
### For Maximum Visibility use Fluorescent Yellow Chevrons. Call for a quote.





Item #	Description
RPBCAB2	Chevron Adjustable Bracket Fits 12x18, 18X24 & 24X30 Chevrons
<b>RPBCAB3</b>	Chevron Adjustable Bracket Fits 24X30 & 30X36 Chevrons
S1824W18(X)A	18" x 24" Chevron Sign
S2430W18(X)A	24" x 30" Chevron Sign
RPOCG123	12FT • 3LB Galvanized U-Channel Post
RHB51625C	5/16" X 2 1/2" Zinc Carriage Bolt
RHW516NYLON	5/16" Nylon Washer
RHN516VPA	5/16" Breakaway Vandal Proof Nut
BA080(X) (XX) <mark>0330</mark> BM	3" x 30" Brite-Max Reflector

# RPOFDGG(TF)(XX)(XX)



### Also Available:

Hiway-Flex, Sign Post, and Boundary Survey Markers.

reflective sheeting.

- High Intensity reflective sheeting in White or Yellow; 3" x 9" or 3" x 12" lengths.
- Anchor Barbs, Drivers, Pullers, and Pilot Hole Drivers.

Decals or other sizes, colors, and grades of

### **Flexible Markers for Highways**

**Glasform Markers** 

- TRI-FLEX: This 3-rail marker is one of the most common designs but has been improved by rounding of the back rib. This allows for easier reflective sheeting application and the stress from impacts is spread over a wider area.
  - Colors: White, Yellow, Orange, Red, Blue, Green and Purple | Lengths: 62", 66" or 72".
- FLEX-TOUGH: Our newest marker is specially designed with a thicker middle section for easier installation into hard soil surfaces. This marker is perfect for applying sheeting on both sides and has tested "superior" to the competition in independent third party impact testing. Colors: White, Yellow, Orange, Red, Blue, and Green | Lengths: 62", 66" or 72".
- **DUAL-FLEX:** Because of its increased flexibility and flat area on both sides, the Dual-Flex marker is used primarily on trails and secondary roads where two direction marking is required.

Colors: White, Yellow and Brown Lengths: 62", 66" or 72".

# Allows Sign to **Swing Freely** in the Wind.



Sign Length	Number of Brackets	Inset Distance from Edge of Sign
up to 42"	1	centered
42″-66″	2	3″
67" - 84"	2	6"
85" - 102"	2	12″
103" - 120"	2	16″
over 120"	3	centered & 16"



- ♦ Heavy-duty, 4 and 8 gauge steel
- 3-way adjustable
- Net weight 4.8 lbs.
- ♦ Mounts on cables up to 3/8"
- Pre-assembled for quick hassle free installation

IN STOCK • May Be ORDERED Individually or in a Box of 10



- Made from plated steel and aluminum
- 3-Way adjustable (rather than swivels, etc)
- Mounts on cables up to 3/8"
- Pre-assembled for quick hassle free installation

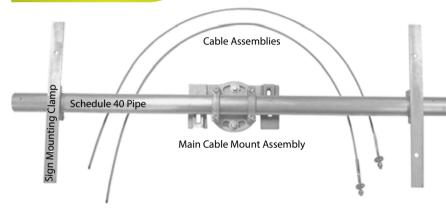
- Made from cast aluminum
- Recommended for Traffic Signs ONLY
   up to 24" x 30"
- Mounts on cables up to 3/8"
- Unassembled



# Custom Dr →

### **Overhead Mast Arm "Mast-o-Brackets"**

### **HEAVY-DUTY**



KIT ITEM#	Fits Signs Sizes	Main Cable Mount Assembly KIT QTY	50" Cable Assemblies KIT QTY	1.5" diameter Schedule 40 Pipe LENGTH	16" long Sign Mounting Clamps KIT QUANTITY
RPBOHMWCM30036	up to 36"	1	2	24" long	2
RPBOHMWCM30048	37"- 48"	1	2	32" long	2
RPBOHMWCM30066	49" - 66"	1	2	44" long	4
RPBOHMWCM30084	67" - 84"	1	2	64" long	4
RPBOHMWCM30096	85" - 96"	1	2	82" long	6
RPBOHMWCM30120	97" - 120"	1	2	94" long	6

### **Main Cable Mount Assembly**

**RPBOHMWCMZ8214** - The main assembly is the bracket at the center of the Mast-O-Bracket system.

### Cable Assembly

**RPBOHMWCMZ8213** - (2 required per mount) Length: 50" including threaded connector, 1.5" long 3/8"-16 TPI and 1.375" long 5/16" HEX. Nylon locking nut with washer

provided. Free end of cable welded to prevent fraying.

### **Sign Mounting Clamp**

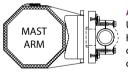
The number of sign mount clamps are determined by the length of sign and should be spaced accordingly. Refer to chart (shown at left).

**RPBOHMWCMZ8300** - 8" Sign Mounting Clamp for using 12" signs with the Mast-o-Bracket.

**RPBOHMWCMZ8301**- 16" Sign Mounting Clamp for using 18" or larger signs with the Mast-o-Bracket.

### **Schedule 40 Pipe** (1.5" Diameter - No Slot)

RPBOHMWCMZP24 - 24" long pipe for up to 36" sign RPBOHMWCMZP32 - 32" long pipe for 37"- 48" sign RPBOHMWCMZP44 - 44" long pipe for 49" - 66" sign RPBOHMWCMZP64 - 64" long pipe for 67"- 84" sign RPBOHMWCMZP82 - 82" long pipe for 85" - 96" sign RPBOHMWCMZP94 - 94" long pipe for up to 97" - 120" sign



Attachment to Mast Arm Options: Use Stainless Steel Cables with Hardware provided in kits. Other cable lengths available. All kits come unassembled. Call for quote.

### **Overhead Mast Arm Brackets**



### Medium-Duty, made from plated steel and aluminum

- Use stainless steel strapping for mounting (sold separately)
- Pre-assembled for quick hassle free installation
- May be ordered individually or in a box of 10



**MEDIUM-DUTY** 

RPBOHCOM88

RHSS3430 3/4"x.030"x100' Stainless Steel Strapping





# Brackets for Signal or Utility Pole Mounting





RPBCTBW12 - 12" (50/Box) (Requires single strap)

RPBCTBW18 - 18" (50/Box) RPBCTBW24 - 24" (25/Box) Sign attaches with 5/16" bolts. Hardware NOT Included.



RHBSSKT100 Allen Wrench Tool For Set Screws and RHBHP76



RHSSHN8

### RHRSSK56 Stainless Steel

RHSSHB516 5/16"x18x3/4' Stainless Steel Bolt

# tainless Steel

Bracket

**Hardware &** 

**Tools Sold** 

Separately

Set Screw (100/Box)

### Stainless Steel Strapping Kits & Tools

### **Snap Lock Assembly**



Screw type hose clamp style for sign mounting. Needs only a screwdriver to tighten.

1/2" X 38" strap length to fit post diameters from 1 3/4" to 12 1/4".



RHSSBC Cantilever Sign Bracket

**CHOOSE** Stainless Steel **Bracket** and **ADD Nuts & Bolts** to attach signs.



RHSSBPLUS4 Plus 4 Sign Bracket For Posts Over 4" in Diameter





RHSSHB516 5/16"x18x3/4" Stainless Steel Bolt





**RHSSHN8** 5/16" Stainless Steel Nut (Only required for cantilever)

### **Buckle Bracket Kit**

RPBCT4

(50/Box)

### RHSRR7

Each kit contains everything needed, including hardware, to mount (1) one sign to a post that is 4" - 12<sup>"</sup> in diameter.





Special Stainless Steel Alloys Available for Saltwater Environments. Call for Details

### **Build Your Own Kit**



RHSSBPLUS4

Plus 4 Sign Bracket


For Posts Over

4" in Diameter

Minus 4 Sign Bracket For Posts 4" in Diameter or Less



RHSSBMINUS4 RHSSBC Cantilever Sign Bracket



RHSS3420 3/4"x.020"x200' RHSS3425 3/4"x.025"x100' RHSS3430 3/4"x.030"x100' Stainless Steel Strapping



**RHSSHN8** 5/16" (Only required for



RHSSHWS06 Wing Seal for .025" or thinner strapping



Stainless Steel Nut cantilever bracket)



RHSSHB516 5/16"x18x3/4" Stainless Steel Bolt

### **Strapping Tools**



### Stamark Pavement Markings





### 380 ES Series Extended Season High Performance Tape

Solid Non-Linered: RPMTRA380IES - white | RPMTRA381I ES - yellow Sizes: 20 yds (48") | 30 yds (4", 5", 6", 8", 10", 12", 16", 18", 24") | 80 yds (8") | 100 yds (4", 5", 6") Solid Non-Linered: RPMTRA385IES - black Sizes: 25 yds (4", 6", 8", 12", 24") Contrast Non-Linered: RPMTRA380I5ES - white | RPMTRA381I5ES - yellow Sizes: 50 yds (7", 8", 9", 11" includes 1½" black border)

May be applied in temperatures as cool as 40 degrees F.

### 380 AW Series ALL Weather High Performance Tape

Solid Non-Linered: RPMTRA380AW - white | RPMTRA381AW - yellow Sizes: 20 yds (48") | 25 yds (4", 5", 6", 8", 10", 12", 16", 18", 24") | 60 yds (8") | 70 yds (4", 5", 6") Contrast Non-Linered: RPMTRA380AW5 - white | RPMTRA381AW5 - yellow Sizes: 50 yds (7", 8", 9", 11" includes 1½" black border)

 Includes "extended season" adhesive for application during normal season, or during early/late season with surface prep adhesive.

### **270 ES Series Intersection Durable Tape**

**Solid Non-Linered: RPMTR270ES** - white | **RPMTR271ES** - yellow *Sizes: 20 yds (48") | 30 yds (4", 6", 8", 12", 16", 18", 24", 36") | 100 yds (4", 6")* 

• Exceptionally durable, long-lasting visibility, ideal for intersections.

### 710 Series Wet Reflective Removable Tape

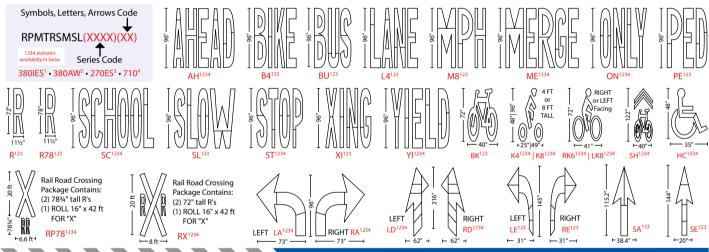
**Solid Non-Linered: RPMTRA710** - white | **RPMTRA711** - yellow *Sizes: 20 yds (48") | 40 yds (4", 6", 8") | 120 yds (4", 5", 6")* 

Contrast Non-Linered: RPMTRA7105 - white | RPMTRA7115 - yellow Sizes: 65 yds (7", 8", 9" includes 1½" black border)


**Solid Non-Linered: RPMTRA715** - black *Sizes: 40 yds (6", 8")* | *120 yds (6", 8")* 

- Designed to perform for the duration of a normal construction season.
- Superior adhesion and conformability, fast and easy to apply and remove, and eliminates grinding.

### ------ 380IES Series • 380AW Series • 270ES Series • 710 Series Pre-Cut Legends, Symbols and Arrows



### Snow Plowable Pavement Markers



### Series 190 (includes housing)

**Applications**: Spot Delineation **Performance Features**: Dry/Wet Reflectivity

, ,
Description (100/Box)
2-Way BLUE/BLUE
2-Way GREEN/GREEN
1-Way WHITE
2-Way WHITE/RED
2-Way WHITE/WHITE
2-Way WHITE/YELLOW
1-Way YELLOW
2-Way YELLOW/RED
2-Way YELLOW/YELLOW

### SERIES 190

Available as replacement markers or pre-installed markers in snowplowable castings. Markers provide highly effective, long-term nighttime and wet reflective visibility in snow plow regions.

- Prismatic lens with abrasion-resistant coating
- Engineered polycarbonate body and lens; durable, impact- and weather-resistant
- Diamond Grade™ microprismatic optics provide wet and/or dry reflectivity and increases driver preview time

Series 194 (inset only)		
Stock# Description (600/Box)		
RPMM194W 1-Way WHITE		
RPMM194Y 1-Way YELLOW		

- For application to both asphalt and concrete road surfaces
- Designed to fit a wide range of cast-iron housings



### Series 198 (includes housing)

Applications: Long Lines, Ramps,
Gore Markings and Curbs

Performance Features: Wet Reflectivity

Stock#	Description (100/Box)
RPMM198W	1-Way WHITE
RPMM198WR 2-Way WHITE/RED	
RPMM198WW	2-Way WHITE
RPMM198Y	1-Way YELLOW
RPMM198YR	2-Way YELLOW/RED
RPMM198YY	2-Way YELLOW/YELLOW





















1-Way Red RPMM290R RPMMPSA290R

2-Way Yellow/Red RPMM290YR RPMMPSA290YR

1-Way Yellow RPMM290Y RPMMPSA290Y -Way White/Yellow RPMM290WY RPMMPSA290WY

2-Way White RPMM290WW RPMMPSA290WW

1-Way White RPMM290W RPMMPSA290W

2-Way White/Green RPMM290WG RPMMPSA290WG

-Way Yellow/Greer RPMM290YG RPMMPSA290YG

### **SERIES 290**

- Apply with standard bitumen and epoxy adhesives.
- Durable, lightweight, molded-in body color thermoplastic.
- Highly reflective Diamond Grade™ microprismatic optics.
- Long-life visibility, particular at night and in wet weather.
- Apply to asphalt or concrete surfaces in non-snowplow regions.
- Impact and abrasion resistant.
- Increase awareness with an added rumble effect.
- 100 per carton. In-Stock colors available individually.



### **SERIES 290 with PSA**

- Applied with pressure sensitive adhesive.
- Designed for application on asphalt and portland cement concrete road surfaces.
- These markers provide highly effective, long-life visibility, particularly at night and in wet weather.

### **Traffic Buttons**



RPMMTD10500(W)N White RPMMTD10500(Y)N Yellow RPMMTD10500(B)N Black

- AVAILABLE Raised hexagon pattern increases strength and adhesive surface area.
- Buttons made from polypropylene
- White (W), Yellow (Y), and Black (B)
- Available in ABS plastic and ceramic



### **Chip Seal Temp Markers**

RPMMC(W) 1 Way RPMMC(WW) 2 Way

- Polyurethane body allows mark to straighten itself after impact
- Reflective surface is protected by clear plastic cover
- Marker comes with adhesive attached
- White (W) or Yellow (Y), 1-way or 2-way
- 500/Box (Sold in box quantities only)

### **Surface Mount Delineators**

- Polymer based; will not crack or split
- 3 times the elasticity of conventional rubber bases
- 3" x 36" White with Yellow bands in stock
- Base adheres with marker adhesives
- Can absorb repeated high speed
- Round and flat tubes available
- Numerous colors, lengths, and reflective combinations are available.
- Please call for a quotation.



Reflective

Buttons



RPOFDSTCF336WH3Y

### **Marker Adhesive**



Stock#	Description	# Markers
RPMAEPOXYABTUBE	A & B Tubes	12
RPMAEPOXY(A)	1 Gal A Or B	200
RPMAEPOXY(A)5GAL	5 Gal A Or B	1000

\* A And B Must Be Mixed Together

Don See it? CALL US, we will get it!

### **Rumble Strip**

### **Recycled Rubber Speed Bumps & Parking Curbs**



- Made of 100% recycled rubber tires
- Embedded reflective glass beads
- Removable, flexible, durable
- Installs with 14" rebar spikes (1/2" masonry bit required)



E. Tarantinia					
Stock# Description		Size	Spikes	Weight	
RPMRRSB48 Speed Bump		4' x 2.25" x 11"	3	35 lbs.	
RPMRRSB72 Speed Bump		6' x 2.25" x 11"	5	52 lbs.	
RPMRRPC6YL Yellow Parking Curb		6' x 6" x 4.25"	4	36 lbs.	
RPMRRPC6BL Handicap Blue Parking Curb		6' x 6" x 4.25"	4	36 lbs.	
RPMRRRSPIKE	Rebar Spike Pointed	14"		1.22 lbs.	

### **RPMRSTRIP** Rumble Strip

- Physical and audible warning for motorist
- 4" X 24" x 1/2"
- 1.25 lbs
- Unique grip system for improved adhesion
- Made from a specially formulated glass filled polymer
- Adhere with marker adhesive

**PAVEMENT MARKINGS** 

### **Pavement Marking Stencils**

	Symbols			Arrows	
stock#	Legend	Size	Stock#	Legend	Size
RPMS111A	HANDICAP SYM	42" x 33"	RPMS118	CURVED	8′
RPMS111	HANDICAP SYM	36" x 24"	RPMS118A*	CURVED/STRAIGHT	12.75
RPMS112	HANDICAP SYM	18" x 12"	RPMS119	STRAIGHT	9.5′
RPMS116A	"R" FOR RAILROAD	6'	RPMS114	CURVED	6′
RPMS117A	"X" FOR RAILROAD	20' (for 6' R)	RPMS115	CURVED/STRAIGHT	6′
RPMS124	FIRE HYDRANT & ARROW	18" x 33"	RPMS113	STRAIGHT	6′
RPMS125A	PED XING SYM	36" x 60"		18 AND RPMS119 are refull set of Item RPMS11	•
RPMS125B	BIKE LANE SYM	24" x 48"	mane		
RPMS126	BIKE LANE SYM	40" x 60"			2
RPMS126A	BIKE TRAIL SYM	65" x 40"	65	2168	9
RPMS126C	BICYCLE DIAMOND	36" x 72"	12	111	
RPMS120	STOP BAR	8' x 16"	400	H AP I	
RPMS120A	STOP BAR	8' x 24"	Unlikawaa	d. aluminum and othe	r stoneil

Arrows				
Stock# Legend Size				
RPMS118	PMS118 CURVED			
RPMS118A* CURVED/STRAIGHT 12.7				
RPMS119 STRAIGHT		9.5′		
RPMS114	CURVED	6′		
RPMS115 CURVED/STRAIGHT		6′		
RPMS113	STRAIGHT	6′		
V.C. + DDIAGAAG AND DDIAGAAG				

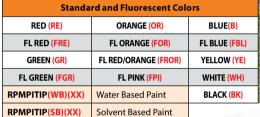
- Conforms to MUTCD specifications 1/8" thick heavyweight poly-vinyl
- Stencils roll-up for quick shipping
- Lightweight and Easy to transport
- Will not warp out of shape
- Fast easy cleanup, paint breaks and falls away by flexing and tapping a hard surface
- Call for Stencil Quote

Letters • Numerals		
Stock #	Size	
RPMS104L	4"	
RPMS106L	6"	
RPMS110L	10"	
RPMS112L	12"	
RPMS124L	24"	
RPMS148L	48"	
RPMS196L	96"	




Unlike wood, aluminum and other stencils, these plastic stencils will not break, warp, bend, crease, or load up with paint.

### **Inverted Tip Marking Paint**



- 20 oz. Krylon
- Sold by Case (12 Cans/Case)
- Water-based and Solvent-based







KRYLON





### **Glass Beads**

### **Temporary Pavement Tape**





RPMTRFOL200W0450 White RPMTRFOL200Y0450 Yellow

Reflective temporary construction grade pavement tape withstands tough weather and road conditions. 4" X 50 yards

### Made from .040" aluminum with a painted finish, and corner holes for wall mount.















ISS0710A233

ISS0710A234

ISS0710A235 ISS0710A220





ISS1014A226

SMOKING TED IN

ISS1014A227





ISS1014A225

**EMERGENCY EMERGENCY** 

ALARM WILL SOUND IF DOOR IS OPENED

ISS1014A205

ISS1014A206



ISS1014A211

ISS1014A212

ISS1014A207

ISS1014A204



ISS1014A200





ISS1014A201









ISS1014A202



ISS<mark>0424</mark>A215

ISS<mark>0424</mark>A217

These .040" Aluminum non-reflective signs are less expensive than reflective which makes them ideal for private properties.

**AUTHORIZED PERSONNEL** ONLY

ISS1420AP401

NOT RESPONSIBLE FOR THEFT OR DAMAGE TO VEHICLES

ISS1420AP402

NO TRESPASSING **VIOLATORS** WILL BE PROSECUTED

ISS1420AP403

NOT **RESPONSIBLE** IN CASE OF **ACCIDENTS** 

ISS1420AP404

SHIPPING AND RECEIVING

ISS1420AP405

NOTICE THIS PROPERTY PROTECTED BY **FLECTRONIC** SURVEILLANCE

ISS1420AP406

ALL VISITORS **PLEASE** REPORT TO OFFICE

ISS1420AP407

POOL RULES

GLASS IN POOL AREA
PETS ALLOWED
RUNNING OR ROUGH PLAY
LY SWINWEAR ALLOWED IN PA

ISS1420AP408



ISS1420AP409

**EMPLOYEES** ONLY

ISS1420AP410

SHIPPING

ISS1420AP411

RECEIVING

ISS1420AP412

**CUSTOMER** PICK-UP

ISS1420AP413

**ENTRANCE** ONLY

ISS1420AP414

NO **PARKING** 

**VISITOR** PARKING

**EXIT** ONLY

N<sub>0</sub> LOITERING

ISS1420AP418

NOSOLICITING

**KEEP** DOOR LOCKED

ISS1420AP420

WARNING NO LIFEGUARD ON DUTY SWIM AT YOUR OWN RISK

ISS1420AP421

ISS1420AP415

ISS1420AP416

ISS1420AP417

ISS1420AP419



# Need a CUSTOM LEGEND?

CALL US, we can make it!

## CAUTION



ISS1014 (A or S) 1(XXXX)



ISS1014 (A or S) 2(XXXX)

OSHA signs are available on non-reflective .040" aluminum (A) or stick on decal (5) material.



ISS1014 (A or S) 3(XXXX)



ISS1014 (A or S) 4 (XXXX)

### ISS1014 (A or S) 5(XXXX) Match a Header above with a Legend below:

	Match a Header above with a Legend below:				
Code	Legend	Code	Legend		
0010	ACETYLENE	0420	НОТ		
0020	ACID	0430	KEEP AISLES CLEAR		
0030	AMMONIA	0440	KEEP GATE CLOSED		
0040	ASBESTOS - CANCER & LUNG DISEASE	0450	KEEP THIS AREA CLEAN		
	HAZARD - AUTHORIZED PERSONNEL ONLY	0460	KEEP THIS DOOR CLOSED		
	- RESPIRATORS & PROTECTIVE CLOTHING	0470	KEEP THIS PLACE CLEAN AND ORDERLY		
0050	AUTHORIZED PERSONNEL ONLY	0480	LOW HEADROOM		
0060	BE CAREFUL	0490	NO ADMITTANCE		
0070	BURIED CABLE	0500	NON-POTABLE WATER - NOT FOR		
0080	CAUSTIC		DRINKING OR COOKING USE		
0090	CHEMICAL STORAGE AREA, KEEP OUT	0510	NO SMOKING		
0110	CHLORINE	0520	NO SMOKING BEYOND THIS POINT		
0120	CONSTRUCTION AREA	0530	NO SMOKING MATCHES OR OPEN FLAME		
0130	CRANE WORKING OVERHEAD	0540	NO SMOKING OXYGEN IN USE		
0140	DIESEL FUEL	0550	NO TRESPASSING		
0150	DO NOT BLOCK DOOR	0560	OPEN HOLE		
0160	DO NOT ENTER	0570	OPEN PIT		
0170	DO NOT ENTER UNLESS WEARING SAFETY	0580	OUT OF ORDER		
	EQUIPMENT	0590	POISON		
0180	DO NOT LIFT MORE THAN YOU ARE ABLE	0600	POISON GAS		
0190	DO NOT OPERATE MACHINERY WITHOUT	0610	REPORT ALL ACCIDENTS NO MATTER HOW		
	GUARDS		SMALL TO YOUR FOREMAN		
0200	EAR PROTECTION REQUIRED BEYOND THIS	0620	REPORT ALL UNSAFE CONDITIONS TO		
	POINT		YOUR FOREMAN		
0210	EAR PROTECTION REQUIRED IN THIS AREA	0630	RESPIRATORS REQUIRED IN THIS AREA		
0220	EMERGENCY SHOWER	0640	RESTRICTED AREA		
0230	EMERGENCY SHOWER/EYEWASH	0650	SLIPPERY WHEN WET		
0240	EXPLOSIVE GAS NO SMOKING EXPLOSIVES	0660	STEP DOWN		
0250 0260	EYE AND EAR PROTECTION MUST BE	0670	STEP UP		
0200	WORN IN THIS AREA	0680	SULFURIC ACID		
0270	EYE PROTECTION REQUIRED BEYOND THIS	0690	THE SAFE WAY IS THE BEST WAY		
0270	POINT	0700	THERE IS NO SUBSTITUTE FOR SAFETY		
0280	EYE PROTECTION REQUIRED IN THIS AREA	0710	THIS MACHINE STARTS AUTOMATICALLY		
0290	EYEWASH FOUNTAIN HERE	0720 0730	USE HANDRAIL		
0300	FLAMMABLE		WALK, DON'T RUN		
0310	FLAMMABLE GAS	0740 0750	WATCH OUT FOR FORKLIFT TRUCKS WATCH YOUR STEP		
0320	FLAMMABLE LIQUIDS	0750	WEAR GOGGLES, RUBBER GLOVES, AND		
0330	FLAMMABLE MATERIAL NO SMOKING	0/00	APRON WHILE HANDLING ACIDS OR		
0340	FLOOR SLIPPERY WHEN WET		CAUSTICS		
0350	FOOT PROTECTION REQUIRED BEYOND	0770	WEAR GOGGLES WHILE USING THIS		
	THIS POINT	0770	MACHINE		
0360	GASOLINE	0780	WET FLOOR		
0370	HARD HAT AREA	0790	WHEELS MUST BE CHOCKED WHEN		
0380	HARD HAT PROTECTION REQUIRED		LOADING OR UNLOADING		
	BEYOND THIS POINT				
0390	HAZARDOUS MATERIAL STORAGE AREA		79 STANDARD		
0400	HIGH PRESSURE GAS LINE				
220	HIGH VOLTAGE		GENDS AVAII ARI F		

### 10" Wall Mount Bracket

Bent at a 90°
Angle for 10"X14"
Sign with
Industrial Safety
Punch and Radius.

# POSTED No Trespassing Signs



NO TRESPASSING 

2 Nail Holes
For Easy
Mounting

\$1209P410H

### **Product Code Explanation**

# ISS 1014 X # XXXX

10" x 14" sign 7" x 10" & 14" x 20" also

Safety

Code

Legend Code 79 available

Choose Header 1, 2, 3, 4, or 5 Specify when ordering

A - .080"Aluminum S - Vinyl Stick on Decal


20 HIGH VOLTAGE

10 HIGH VOLTAGE LEGENDS AVAILABLE

### **Cones & Cone Bars**

### **Traffic Cones**

- Flexible Bright Fluorescent Orange or Lime PVC
- Many Sizes and Reflective Collars available





### Cone Bars provide an Instant Barrier in Seconds!!

- Use on Cones and Knob-top Delineators
- Extends from 3.8'-6'
- Ultra lightweight 1.35#
- Engineer Grade Reflective
- Reusable, made from ABS Plastic





RSPCCZCB6OW Orange/White

RSPCCZCB6YB Yellow/Black

### **Channelizers**



base up to 16 lb.

### Stacker Cone

- 42" tall cones are in the driver's line of sight
- Easily Stackable for Storage
- Slotted handle is ideal for caution tape
- Recycled rubber base: 16 lbs or optional sand fillable base up to 16 lbs.
- Dimensions: 42" H x 9.8"W
   Weight: 3 lbs.
- NCHRP-350 Accepted and Meets MUTCD Standards

Spec	cifications	Standard	Additional Options Available
Colo	lor Orange		Yellow
Stri	pe Width	1 each 4" and 6" HIP	NONE
Stri	pe Color	White	4" Blue and 6" Green on Yellow Cone
Base	e	16 lbs Rubber	Sand Fillable up to 16 lbs

# RSPCTPO42D3 Standard

### **Open Top Delineator**

- Quick and easy set-up
- Reflective Bands, 3" or 4" wide
- Flange on bottom grabs base for tight fit, 5.375" diameter
- Post Diameter: 4"
- Recycled rubber bases: 8 lbs, 10 lbs, 12 lbs, and 18 lbs
- 2 Sizes: 42" H weight 1.7 lbs28" H weight 1.1 lbs
- NCHRP-350 Accepted and Meets MUTCD Standards

Specifications	Standard	Additional Options Available
Height/Weight	42"/1.7 lbs	28" / 1.1 lbs
Reflectivity	ENG	NONE -or- HIP -or- DG
Band (Stripe Width)	2 each - 3"	2 each - 4"
Base	8 lbs	10 lbs, 12 lbs, 18 lbs
Handle	NONE	Upgrade to the Claw Delineator

Available Bases 8 lb. base 10 lb. base



RSPCTJK42H08

### **Knob-Top 4" Delineator**

- Height 45" x Width 4"
- Knob Top for easy handling
- Accepts cone bars
- Caution tape wraps around knob
- Support rings around reflective bands for added tape protection
- Made from low density polyethylene Fluorescent Orange plastic
- 8 lb. base is standard and included in price, other sizes available upon request.







RSPCC42NH4616

16 lb. base

### **Channelizer Cone**

- Plasticade Navicade Brand
- High Density Polyethylene
- 4 6" Tall High Intensity Orange and White Reflective stripes
- 3 lbs. / 49.25" H x 7.6" W
- 16 lb. Recycled rubber base included in 6" HIP version.
- 30 lb. base (below) Unique handle is easy to grab even with flashing light or sign attached
- Stackable with or without base for easy transportation or storage
- Molded-in holes for mounting lights and signs
- NCHRP-350 Accepted/Meets MUTCD Standards

Specifications	Standard	Additional Options Available
Stripe Width	4 Each - 6"	4 Each - 4" -or- 1 Each - 4" and 6"
Reflectivity	HIP	DG -or- DG/HIP Combo -or- ENG
Base	16 lbs.	30 lbs.
Stencil	NONE	Name or Logo Molded into Base



RSPCV08346ORE Standard

### Gemstone™ Vertical Panel

- Oversized handle with comfort grip
- Designed to withstand repeated impacts with minimal damage to vehicles or unit
- Recessed panel protects reflective sheeting, 8"W x 36" H
- Flashing light mounting receptacle
- Available in orange and white
- Solid recycled rubber bases with carrying handles come in two sizes: 20 lbs. and 30 lbs.
- Size: 15.4"W x 45" H Weight: 4 lbs.
- NCHRP-350 Accepted and Meets MUTCD Standards





30 lb base



The handle is easy to grab even with the light attached



Sidewall design adds strength and durability

Specifications	Standard	Additional Options Available
Color	Orange	White
Reflective Area	8" x 24"	8" x 34"-or- 8" x 36"
Stripe Size	4" for 8" x 24", 6" for 8" x 34" and 8" x 36"	4" for 8" x 34"and 8" x 36"
Reflectivity	ENG	HIP -or- DG
Base	20 lbs	30 lbs
Stencil	NONE	Name or Logo on Plastic Panel or Molded into Base



Claw handle has comfort grip -

The Claw™ Delineator

- easy placement and pick-up
- 2 sizes: 42" (52.375" with handle) and 28" (38.375" with handle)
- Recessed areas accept two bands of sheeting - protects retroreflective sheeting from rips and scratches
- Bright orange for visibility
- Flange on bottom grabs base for tight fit
- Recycled rubber bases: 8 lbs. 10 lbs, 12 lbs, and 18 lbs
- NCHRP-350 Accepted and Meets MUTCD Standards



RSPCTPC42E3

Standard

Available Bases 8 lb. base 10 lb. base 12 lb. base

18 lb. base



**Great for Caution Tape** 



Comfort Grip Handle

Standard	Additional Options Available
42" (52.375" with handle)	28" (38.375" with handle)
ENG	NONE -or- HIP -or- DG
2 Each - 3″	2 Each - 4"
8 lbs.	10 lbs., 12 lbsor- 18 lbs.
The Claw	No Handle, Open Top Delineator available for slightly less money
	42" (52.375" with handle)  ENG  2 Each - 3"  8 lbs.

### **Attenuator Barrels**



### Attenuator Barrels

- Traffix Big Sandy brand
- All Complete Barrels with Lid
- Sand leaking is eliminate because each sand container is one piece with NO Edge Seals.
- Easy shipping, storing and installation.
- NCHRP-350 Accepted and meets MUTCD Standards

RSPUXBS24700 200, 400, 700 lb Barrel Combo



### **Channelizer Traffic Drums**



- Plasticade Econocade II Brand
- High density plastic
- 4 6" Tall High Intensity Orange and White Reflective stripes
- 8 lbs. / 40.02" H x 22.94" W
- 25 lb. Recycled tire base, order separately.
- Tire Locking Ring™

- Comfort grip handle for secure, easy pick-up
- Innovative "light ledge" keeps light upright
- Thick walls make this drum rugged and durable
- NCHRP-350 Accepted and meets MUTCD Standards

Specifications	Standard	Additional Options Available
Stripe Width	(2) 6" Orange / (2) 6" White	(2) 4" Orange / (2) 4" White
Reflectivity	HIP	DG -or- ENG
Density	HIGH	LOW
Base	Tire Ring	Sand Fillable- requires purchasing another model
Stencil	NONE	Molded in Name or Logo

### Type I & II Barricades







Purchase barricades fully assembled or as component parts.

Names can be stenciled on blank panels for identification.

Leg hinge hole accepts 1/2" light mounting bolt



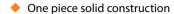
### Combocade<sup>™</sup> Type I and Type II Barricade

- Steel leg barricade with your choice of aluminum, plastic, or plywood boards
- Boards and legs can be replaced, legs can be repaired
- 45" steel legs, 14 gauge thickness, galvanized white powder coated finish available by special order
- Plastic boards are strong and dense, will not bend, warp, crack, splinter, or peel
- Bolt holes are molded into the plastic boards
- Dimensions: 24.4"W x 42.6"H Board Sizes Available: 8" x 24" and 12" x 24"
- NCHRP-350 Accepted/Meets MUTCD Standards

Specifications	Standard	Additional Options Available
Reflectivity	ENG	HIP -or- DG
Reflective Area Type I Barricade  8" x 24" Top Panel		12" x 24" Top Panel
Reflective Area Type II Barricade	8" x 24" Top Panel 8" x 24" Bottom Panel	12" x 24" Top Panel 8" x 24" Bottom Panel
Usage	Type I or Type II Barricade	Safety Signage
Stencil	NONE	Recommended for Type I Only
Purchase Option	Complete Barricade	Replacement Parts

### Type I & II Barricades

### **Econocade® Type I and Type II Barricade**



- Size: 24.4" x 42.6"
- Easy to handle, pack, and transport.
- Rust free and impact resistant.
- Bottom rail can carry a sand bag.
- Two flashing light receptacles
- White in Stock. Also available in Orange, Yellow, Red, Blue and Green.

NCHRP-350 Accepted and meets MUTCD Standards



RSPB1PPPE1WHE08

### The Econocade Barricade can be purchased in a variety of colors.



Specifications	Standard	<b>Additional Options Available</b>	
Body Color	White	500 Piece Minimum: Orange, Red, Yellow, Green or Blue	
Reflectivity	ENG	HIP -or- DG	
Reflective Area Type I Barricade	8" x 24" Top Panel	12" x 24" Top Panel	
Reflective Area Type II Barricade	8" x 24" Top Panel 8" x 24" Bottom Panel	12" x 24" Top Panel 8" x 24" Bottom Panel	
Usage	Type I or Type II Barricade	Safety Signage	
Stencil	NONE	Recommended for Type I Only	

# RSPB1PPPL2WHH08

RSPB1PPPE2WHE0808

### Plasticade® Type I and Type II Barricade

- Premium Plasticade Barricade
- Withstands repeated impacts
- Molded-in handles with mounting holes for attaching flashing lights
- "Click lock" hinges for a positive interlock in the open position
- Internal ballasting, up to 10 lbs. of sand
- Sandbag bar (for additional weight)
- White in Stock. Also available in Orange and Yellow.
- All grades of reflective sheeting available.
- Stacking lugs keep units from sliding when stacked
- ♦ NCHRP-350 Accepted and meets MUTCD Standards



RSPB1PPPL1WHH08 TYPE I



RSPB1PPPL2WHH12 TYPE II



TYPE II

Add a Sign Sleeve to use as a sign stand



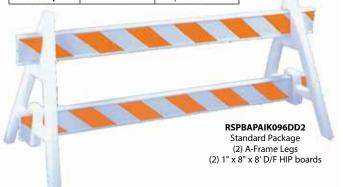
Stenciling Available

Specifications	Standard	Additional Options Available
Body Color	White -or- Orange	Yellow
Reflectivity	HIP	ENG -or- DG
Reflective Area Type I Barricade	8" x 24" Top Panel	12" x 24" Top Panel
Reflective Area Type II Barricade	8" x 24" Top Panel 8" x 24" Bottom Panel	12" x 24" Top Panel 8" x 24" Bottom Panel
Usage	Type I or Type II Barricade	Sign Stand with Sign Sleeve Option -or- Safety Signage
Stencil	NONE	Recommended for Type I Only

Specifications	Standard	Additional Options Available
Leg	Plasticade A-frame	Econocade A-frame
Board	1" x 8" Plastic Board	I-BEAM Board
<b>Board Quantity</b>	2	1
Length	8′	6'-or- 10'-or- 12'
Reflective Sides	2	1
Reflectivity	HIP	DG -or- ENG
Base	20 lbs	30 lbs
Stencil	NONE	Recommended on Leg
Purchase Option	Kits	Replacement Parts

### **Plasticade® A-Frame Barricade**

- Rugged, large A-frame plastic barricade
- Perfect for crowd control and road closures
- Easy to set up, transport, and store
- Use with one or two boards
- Light mounting receptacle on each leg
- Legs can be ballasted with sand
- Choose boards from Type III Section







### **Type III Barricades**





Extruded Hollow Core with Internal Walls for Strength and Durability.

Telespar® Uprights with Telespar® Feet

### **Options Available**

- Telespar® uprights with Telespar® feet
- ◆ Telespar® uprights with Angle Iron feet
- Angle Iron uprights with Angle Iron feet



- NCHRP-350 Approved and Meets MUTCD Standards
- 1" x 8" Wide plastic boards available in 4', 6', 8', 10', and 12' lengths.
- Specify length in inches (96).
- High Intensity Prismatic,
   Engineer Grade or Diamond
   Grade Sheeting.
- Choose Single or Double faced
- Specify right (R) or left (L) on single faced boards.
- Specify (OW) for Orange/White or (RW) for Red/White.
- Quick removal of uprights from feet - Allows for short term or permanent placement
- Easy to assemble and replace parts if necessary
- Accepts two flashing lights

### Break-a-way System with shear pin design includes:

- ◆ 2-5' x 1 3/4" Galvanized square post, 12 gauge metal;
- 2-5' x 1 1/2" Galvanized square post uprights, 12 gauge metal;
- 2-6" x 1 3/4" Galvanized square stubs, 12 gauge metal;
- 2 breakaway shear pin assembly kits

Part #	Description	Part #	Description
RSPB3Z(XX)NM	Boards Unsheeted	RSPB3Z(XX)SHMS(L)OW6	Board HIP S/F
RSPB3Z(XX)SEMS(L)OW6	Board ENG S/F	RSPB3Z(XX)SHMDOW6	Board HIP D/F
RSPB3Z(XX)SEMDOW6	Board ENG D/F	RSPB3ZBUS	Breakaway Upright

Specifications	Standard	Additional Options Available
Length	8' (96")	4'(48"), 6'(72"), 10'(120"), 12'(144")
Reflective Sides	1 - Single Sided	2 - Double Sided
Reflectivity	HIP	DG -or- ENG
Stripe Pattern	6" Left or Right Stripe	6" Chevron Pattern
Stripe Color	Orange & White	Red & White: End of Road Barricade
Stencil	NONE	Recommended on white plastic portion only
Breakaway Upright System	Steel Square Post System	Plasticade All Plastic Systems -or- Sentinel All Plastic System (4' & 6' only) -or- Angle Iron Steel System
Purchase Options	Replacement Parts	Kits

Telespar®& Angle Iron Barricades are sold in kits with three boards with your choice of sheeting.

Sheeting can be on one side of the boards or both. All hardware needed for assembly is included in the kit.

### **Telespar®**

- Square shape provides superior wind load capabilities and inhibits warping
- Uprights and feet 14 gauge
- Galvanized, hot rolled high carbon steel
- Pre-punched universal mounting holes -7/16" diameter.

### **Angle Iron**

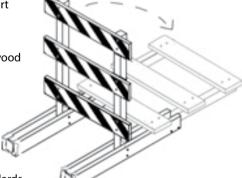
- Uprights are 10 gauge, galvanized steel
- Holes for boards 11/32" diameter, holes for lights 9/16" diameter
- Feet are 10 gauge steel, mill finish

### **ALL Plastic Type III Barricades**



### Plasticade Break-Away

- Collapsible, lies flat for storage and transport
- Available with 6 board lengths:
   1"x 8" boards, 4', 6', 8', 10' or 12' long
- Easier to transport, install, and store than wood or steel Type III Barricades
- Boards are available sheeted (one or both sides) or unsheeted
- Accepts two flashing lights
- Barricades are sold in kits with hardware included or as component parts
- NCHRP-350 Accepted, Meets MUTCD Standards



### Sentinel™

- Easy to assemble base consists of 2 pieces, upright and base, that snap together, no hardware required.
- Available with two board lengths:1" x 8" boards, 4' or 6' long
- Boards can be purchased sheeted (on one or both sides) or unsheeted
- Base can be internally ballasted with sand, sandbags, or water in warmer climates
- NCHRP-350 Accepted, Meets MUTCD Standards







### Narrowcade<sup>®</sup>

Holds signs 12"W x 24"H Dimensions: 45"H x 13"W Item # Weight: 11 lbs.

Colors

Usage

1126

1127

1128

1091

1048

Reflectivity

Flashing Light

### Minicade<sup>®</sup>

Holds signs 12"W x 24"H Dimensions: 36"H x 13"W Item C155 Weight: 10 lbs.

White or Orange

ENG

Barricade and Vertical Panel

Holds signs 24"W x 36"H Dimensions: 45"H x 25"W Item C130 Weight: 18 lbs.

Yellow

HIP -or- DG

Safety Signage

Flashing Light attachment available

### **Easy-Fold Sandwich Boards are a great** option for Temporary Traffic Control when ease of use and portability are a must.

- Choose from 3 sizes and 3 colors: White, Yellow or Orange
- 51 Standard Legends; Custom Legends also available.
- Hassle-free, guaranteed, professional application available on legends.
- Available as a blank, single or double sided.
- Sheeting: High Intensity (H), Diamond Grade (D) or Engineer Grade (E)
- School Zone Sign Sheeting: FYG VIP only (D)
- May be internally ballasted with sand.

C130	(X1)	(X2)	H, E
-or-			-or-
C155 V STAND OPTION	LEGEND SIDE 1	LEGEND SIDE 2	PREFLECTIVE OPTION

CODE	LEGEND/COLOR SCHEME
1005	10 MPH
1006	15 MPH
1007	20 MPH
1133	<b>SLOW</b> - Vertical
1443	<b>SLOW</b> - Horizontal
1465	SLOW WORK ZONE AHEAD
1147	<b>SLOW</b> SCHOOL ZONE AHEAD
9278	於 SCHOOL CROSSING

SCHOOL ZONE 10 MPH

SCHOOL ZONE 15 MPH

SCHOOL ZONE 20 MPH

**EXIT** 

**◆**NO EXIT

CODE	LEGEND/COLOR SCHEME
1049	EXIT -
1016L	LEFT ARROW
1016R	RIGHT ARROW
1073	<b>←</b> KEEP LEFT
1074	KEEP RIGHT -
1043	<b>←</b> DETOUR
1044	DETOUR -
1046	🜐 DO NOT ENTER
1061	FUNERAL NO PARKING
1093	NO PARKING
1098	<b>←</b> PARKING
1099	PARKING -
1100	<b>↑</b> PARKING

CODE	LEGEND/COLOR SCHEME
1102	PARKING LOT CLOSED
1104	PARKING LOT FULL
1120	ROAD CLOSED
1080	LANE CLOSED
1092	NO LEFT TURN
1095	NO RIGHT TURN
1084	MEN WORKING
1086	MOWING AHEAD
1086 1180	MOWING AHEAD SURVEY CREW AHEAD
1180	SURVEY CREW AHEAD
1180 1190	SURVEY CREW AHEAD TREE WORK AHEAD

•	
CODE	LEGEND/COLOR SCHEME
1162	STOP
1164	FOR PEDESTRIANS IN CROSSWALK
1170	POLICE CHECK POINT
1142	<b>SLOW</b> POLICE CHECK POINT AHEAD
1177	SOBRIETY CHECK POINT
1150	SLOW SOBRIETY CHECK
1148	<b>SLOW</b> SHERIFF CHECKPOINT
1134	<b>SLOW</b> ACCIDENT AHEAD
1136	<b>SLOW</b> EMERGENCY AHEAD
1140	<b>SLOW</b> PEDESTRIAN CROSSING
1200	LEFT BARRICADE
1210	RIGHT BARRICADE

### **Caution Tape • Marking Flags • Barricade Sheeting**



- 3 mil: 3"x 1000' Poly barrier tape provides warning of temporary safety hazard
- Economical, strong, and disposable
- Legends:
  - (A) Caution Caution
  - (B) Police Line Do Not Cross
  - (F) Caution Do Not Enter
- Other sizes and legends



- 4" x 5" 21" Wire staff
- Glo Colors: Orange (OR), Green (GR), Pink (PK), Yellow(YL), and Blue (BL) (min qty of 100)
- Other colors, sizes, and custom printed flags available (min qty of 1,000)



- 50 Yard Rolls
- Engineer Grade (E) in 6" or 8" widths
- High Intensity Prismatic (H) in 8" wide
- Specify 4" (4) or 6" (6) stripe and right (R) or left (L) slant where appropriate

50 Yard Roll Part #	Width & Type	Stripe Width	Colors
RSHCN8117(L)60650	6" (E)	6"	O/W
RSHCN8117(L)40850	8" (E)	4"	O/W
RSHCN8117(L)60850	8" (E)	6"	O/W
RSH333(6)(L)0850	8" (H)	6"	O/W
RSHCN8115(L)60850	8" (E)	6"	R/W
RSHCN515(L)60850	8" (H)	6"	R/W

### **Barriers & Barricades**

Use Strongwall to create ADA compliant walkway

### **Strongwall ADA Pedestrian Barricade**

- ADA Compliant, no trip hazard for pedestrians
- Meets or exceeds ADA Guidelines and MUTCD Standards
- Linking sections are made up of two pieces that securely fit together
- Top Wall rugged polyethylene

 Bottom Base - 43 lbs. self weighted black base with carry handle. Stable in windy conditions, no sandbags needed!

ADA
Compliant

windy conditions, no sandbags needed!

Single Section w/Base
43" L x 15.5" w x 40" H
Weight: 51 lbs.

Carry

Handle

RSPCSWPSZB

Base



May be used as a longitudinal channeling device





sides
Single Section w/Base
43" L x 15.5" w x 32" H Weight: 50 lbs.

Sheeting Area 6" x 30" on both sides  Modular system can be shaped to any layout and is quick and easy to install

- Anti-tamper linking system difficult for unauthorized personnel to dismantle when linked
- Compact stacking lowers transport costs
- Available in orange or white with or without retro-reflective sheeting.

Specifications	Standard	Additional Options Available
Color	Orange	White -or- Alternating Orange & White
Reflective Sides	2	1 on pedestrian side -or- 1 on outside
Reflectivity	NONE	HIP -or- ENG
Use of water or sand bags for stabilization	NONE: the base design eliminates the need	Fillable with 33# of water
Purchase Options	Strongwall and Base	Same inventory of bases can be used for ADA & LCD Strongwalls

### Strongwall LCD Longitudinal Channelizing Device

 Limits access to work zonesprovides a continuous path for motorists and pedestrians with all the same standard features and base as the Strongwall ADA Pedestrian Barricade.

### **Avalon Crowd Control Barrier**

- Linking design creates secure, tamper free, connections units adjust to uneven ground
- High visibility, anti-trip feet
- Panels on both sides for retro-reflective sheeting
- ♦ Holes for signs to be affixed
- Adjusts to uneven ground



Standard Item# RSPCSPAO (Shown Above)



Specifications	Standard	Additional Options Available
Color	Orange	Yellow, White, Blue -or- Custom
Reflective Sides	2	1 on pedestrian side -or- 1 on outside
Reflectivity	NONE	HIP -or- ENG
Stencil	NONE	3.9" x 21.65" area for stenciling -or- 3" x 3.5" are for numbering
Decals or Logos	NONE	In reflective, stencil -or- number area
Purchase Options	Complete Barriers	Replacement Feet





- Non-conductive (dielectric), no metal used
- Great for protecting any area requiring temporary restriction of access
- Hinged clips make it easy to configure sections into rectangles of various sizes
   locking clamp to be used for straight sections
- Folds up for storage and sets up quickly
- Carry handles for transport
- Longer life than metal, replacement sections available
- Available in yellow

#### **Trench Covers & Curb Ramps**

44.3" L x 44.3" W

Weight: 62 lbs.

#### • Lighter than Steel • Stronger than Wood • Anti-Slip Surface • Deters Metal Thieves •



#### Trench Covers - 27" or 35"

- Two sizes designed to cover trenches up to 27" or 35".
- Takes the vehicle weight up to 4,410 lbs.
- Beveled edge prevents tripping
- Molded from a single piece of fiberglass composite - underside has ribbed framework for added strength
- Recommended bolting to road surface



Traffic Type	Vehicle & Pedestrian	Pedestrian Only
	27"Trench Cover 35"Trench Cover Road Plate	
Trench Widths Up to 27" Wide		Up to 35" Wide
	27"Trench Cover 35"Trench Cover Road Plate Ped Trench Cover	35"Trench Cover Road Plate
Vehicle Weight Limit	Up to 4, 410 Lbs	Up to 14,520 lbs per wheel
	27"Trench Cover 35"Trench Cover Road Plate	Road Plate



#### SafeKerb Ramp

- Adapts to curb heights from 3" to 6.3"
- Withstands loads up to 553 lbs.
- Raised sides prevent vehicle run off
- Molded from high density polyethylene
- Stacks for transport and storage
- Bolt to road and walkway surface for added stability



Road Plate: 59" L x 19.7" W / Weight - 96.8 lbs. End Section: 59" L x 19.7" W / Weight - 50.6 lbs.





#### **Pedestrian Trench Cover**

- Pedestrians Only takes up to 553 lbs.
- Covers trenches up to 27.5"
- Smooth rubber edge greatly reduces tripping hazard
- Resists sliding, no need to bolt down flexible material which grips the surface to underneath

#### **Road Plate**

- Easy to install modular system with no special equipment needed, weighs 97 lbs. per section
- Tested to vehicle weights of 96,800 lbs -Single wheel load, 14,520 lbs.
- No rust or corrosion
- Long lasting polymer material
- No "rattle" from crossing vehicles
- Design slows traffic for increased safety
- Features "Drop Pins" that increase stability - pins protrude into trench preventing lateral movement of plate
- Steel linking brackets lock sections together
- End sections must be bolted to ground in order to lock unit into position
- Stacks securely for transportation and storage

**Class 2 Safety Vests** 



#### 3M Mesh Economy Vest

Specify Size - (L), (XL), (2X)

ANSI/ISEA 107-2004 Class 2 Level 2 Velcro Closure Vest with 1 3/8" 3M™ Scotch-lite Silver Heat-On Striping.



**Mesh Chevron Vest** 

ANSI/ISEA 107-2004 Class 2 Level 2

Zipper Closure with 3M™ Scotch-lite High Gloss Silver or Lime Stripes and Adjustable Side Straps. Made in USA



RSAGV2OLCZM(XX)N Orange RSAGV2LSCZM(XX)N Yellow Green



CWZ Signs can be ordered with 500 ft (05) • 1000 ft (10) • 1500 ft (15) • 1/2 mile (5M) • 1 mile (1M) • Ahead (AH) Example: S4848W202(AH)(X)AC



S3030W202(XX)(X)AC S3636W202(XX)(X)AC S4848W202(XX)(X)AC

ROAD WORK **AHEAD** 

S3030W201(XX)(X)AC S3636W201(XX)(X)AC S4848W201(XX)(X)AC

ROAD **CLOSED** AHEAD

S3030W203(XX)(X)AC S3636W203(XX)(X)AC S4848W203(XX)(X)AC

UTILITY **WORK AHEAD** 

S3030W217(XX)(X)AC \$3636W217(XX)(X)AC S4848W217(XX)(X)AC

ONE LANE ROAD **AHEAD** 

S3030W204(XX)(X)AC S3636W204(XX)(X)AC S4848W204(XX)(X)AC

LEFT LANES **CLOSED** 1/2 MILE

S3030W205AL(XX)(X)AC \$3636W205AL(XX)(X)AC S4848W205AL(XX)(X)AC

LEFT LANE **CLOSED AHEAD** 

S3030W205L(XX)(X)AC S3636W205L(XX)(X)AC S4848W205L(XX)(X)AC

RIGHT LANES **CLOSED** 1∕2 MILE

S3030W205AR(XX)(X)AC S3636W205AR(XX)(X)AC S4848W205AR(XX)(X)AC

RIGHT LANE **CLOSED AHEAD** 

S3030W205R(XX)(X)AC S3636W205R(XX)(X)AC S4848W205R(XX)(X)AC

SHOULDER **CLOSED** 1000F1

S3030W215BL(XX)(X)AC S3636W215BL(XX)(X)AC S4848W215BL(XX)(X)AC

ROAD **MACHINERY AHEAD** 

S3030W213(XX)(X)AC S3636W213(XX)(X)AC S4848W213(XX)(X)AC

> RIGHT **SHOULDER CLOSED** 1000FT

S3030W215BR(XX)(X)AC S3636W215BR(XX)(X)AC S4848W215BR(XX)(X)AC

#### Huge Selection\* IN STOCK

READY TO SHIP SIGNS

> \*Call customer service for current availability.



Flagger Symbol S3030W207(X)AC S3636W207(X)AC S4848W207(X)AC

48" Signs Must Ship Truck Line

BE **PREPARED** TO STOP

S3030W34(X)AC S3636W34(X)AC S4848W34(X)AC

To stay in compliance with the MUTCD, we recommend using Diamond Grade Fluorescent Orange or High Intensity Prismatic for Construction **Work Zone Signs** 



Men Working Symbol S3030W211(X)AC S3636W211(X)AC

MEN WORKING

S2424W211B(X)AC S3030W211B(X)AC S3636W211B(X)AC \$4848W211B(X)AC **MOWERS AHEAD** 

S3030W211C(X)AC S3636W211C(X)AC S4848W211C(X)AC **FRESH** oll

S3030W212(X)AC S3636W212(X)AC S4848W212(X)AC **FRESH** TAR

S3030W212T(X)AC S3636W212T(X)AC S4848W212T(X)AC

UNEVEN **LANES** 

S3030W811(X)AC S3636W811(X)AC S4848W811(X)AC

NO **CENTER** 

S3030W812(X)AC S3636W812(X)AC S4848W812(X)AC



S3030W241(L)(X)AC S3636W241(L)(X)AC S4848W241(L)(X)AC



S3030W241A(R)(X)AC S3636W241A(R)(X)AC S4848W241A(R)(X)AC



S3030W241B(R)(X)AC \$3636W241B(R)(X)AC S4848W241B(R)(X)AC

> END **DETOUR**

S2418M48A(X)AC

ENTER LANE **CLOSED** AHEAD

> S3030W93(X)AC \$3636W93(X)AC S4848W93(X)AC

**SHOULDER** WORK

S3030W215(X)AC S3636W215(X)AC S4848W215(X)AC

S3024M49R(X)AC

Ø₽

**DETOUR** 

S3024M49CR(X)AC

**SHOULDER** CLOSED

S3030W215AL(X)AC \$3636W215AL(X)AC S4848W215AL(X)AC

**SHOULDER** CLOSED

S3030W215AR(X)AC \$3636W215AR(X)AC S4848W215AR(X)AC

SURVEY **CREW** 

S3030W216(X)AC S3636W216(X)AC S4848W216(X)AC

BLASTING ZONE **AHEAD** 

S3030W221(X)AC \$3636W221(X)AC S4848W221(X)AC



S2412M48(X)AC





S3024M49BL(X)AC



**DETOUR** S3024M49AR(X)AC

Ø **DETOUR** S3024M49CL(X)AC

S3024M49L(X)AC

**EXIT OPEN** 



#### **ACM Sheets**



- 3mm Aluminum Composite Material (ACM) is made of two sheets of .021 Aluminum bonded to a thermoplastic
- ACM's flat rigid surface and weather resistance ensures long-term performance and durability.
- ACM is lightweight at only .8 lbs per square foot.
- Available as Bare, Sheeted or as a Finished Sign.

RBACM3MM4896WHAL - 48" x 96"






\$1818W131P10(X)AC \$1818W131P15(X)AC \$1818W131P20(X)AC \$1818W131P25(X)AC



S2424W131P20(X)AC S2424W131P25(X)AC





S3618G201B(X)AC S4824G201B(X)AC S6024G201B(X)AC \*Specify miles



S4818M410L(X)AC

**DETOUR** 











PILOT CAR FOLLOW ME

S4818M410R(X)AC

S3618G202(X)AC

S3618G204(X)AC



S2424W131P10(X)AC S2424W131P15(X)AC

S2424W131P30(X)AC S2424W131P35(X)AC



\$1818W131P30(X)AC \$1818W131P35(X)AC \$1818W131P40(X)AC \$1818W131P45(X)AC

S2424W131P40(X)AC S2424W131P45(X)AC

#### S4824G202(X)AC

#### **Temporary CWZ Roll-Up Signs**

#### Quantity Discounts Available

#### Fluorescent Roll-Up Sign Materials:

**3M** Diamond Grade (D) High Intensity (H) Econo Mesh Non-Reflective (N)





Available in 36"x36" (36) and 48"x48" (48) sizes with vinyl pockets. Many of these legends and sizes are in stock for quick shipment.

Part #	Legend	Part #	Legend
RMS(XX)W34(N)	Be Prepared To Stop	RMS(XX)W204AH(N)	One Lane Road Ahead
RMS(XX)W221(N)	Blasting Zone	RMS(XX)W205R(N)	Right Lane Closed
RMS(XX)W202AH(N)	Detour Ahead	RMS(XX)W205R10(N)	Right Lane Closed 1000 FT
RMS(XX)W207AAH(N)	Flagger Ahead	RMS(XX)W205R15(N)	Right Lane Closed 1500 FT
RMS(XX)W207(N)	Flagger Ahead Symbol	RMS(XX)W205R05(N)	Right Lane Closed 500 FT
RMS(XX)W207BAH(N)	Flagman Ahead	RMS(XX)W205RAH(N)	Right Lane Closed Ahead
RMS(XX)W42L(N)	Lane Ends Merge Left Symbol	RMS(XX)W205R1M(N)	Right Lane Closed 1 Mile
RMS(XX)W42R(N)	Lane Ends Merge Right Symbol	RMS(XX)W205R5M(N)	Right Lane Closed 1/2 Mile
RMS(XX)W205L1M(N)	Left Lane Closed 1 Mile	RMS(XX)W203(N)	Road Closed
RMS(XX)W205L5M(N)	Left Lane Closed 1/2 Mile	RMS(XX)W203AH(N)	Road Closed Ahead
RMS(XX)W205L10(N)	Left Lane Closed 1000 FT	RMS(XX)W2015M(N)	Road Work 1/2 Mile
RMS(XX)W205L15(N)	Left Lane Closed 1500 FT	RMS(XX)W2011M(N)	Road Work 1 Mile
RMS(XX)W205L05(N)	Left Lane Closed 500 FT	RMS(XX)W201AH(N)	Road Work Ahead
RMS(XX)W205L(N)	Left Lane Closed	RMS(XX)W20105(N)	Road Work 500 FT
RMS(XX)W205LAH(N)	Left Lane Closed Ahead	RMS(XX)W20110(N)	Road Work 1000 FT
RMS(XX)W211B(N)	Men Working	RMS(XX)W20115(N)	Road Work 1500 FT
RMS(XX)W211C(N)	Mowers Ahead	RMS(XX)SWC(N)	Sheriff's Work Crew

Legend
Survey Crew Ahead
Trucks Entering Highway
Utility Work Ahead
Utility Work 1 Mile
Utility Work 1/2 Mile
Utility Work 500 FT
Utility Work 1000 FT
Utility Work 1500 FT
Workers Ahead
Work Area Ahead
Workers Symbol

#### **NOTE: Order Sign Ribs Separately.**

RMSR36	36" Roll-Up Sign Ribs
RMSR48	48" Roll-Up Sign Ribs

#### **Safety Flags**

#### SMV Emblem • Conspicuity Tape



RSPFLAGMESH1824 18x18 • 24" dowel RSPFLAGVINYL2436 • 24x24 • 36" dowel

- 18"or 24" Fluorescent Red/Orange vinyl coated nylon or mesh available
- 24" flag required for flagging operations
- 18" or 24" flag suitable to mount above a traffic control sign or device
- 3/4" wood dowels



RVSSMV10 Aluminum RVSSMV20 Decal

**Choose Aluminum** or Decal



- 2" x 50 yds with red and white pattern repeats
- Meets all requirements for marking vehicles



TRUCTION WORK ZONE

#### **Work Zone Sign Stands**

#### **GT2 Galvanized Tripod Stand**



- For Roll-Up and Rigid Signs
  - 3 Flag Holders
  - 53" High,14 lbs.

#### **GSS3 Galvanized Step Sign Stand**

- For Roll-Up Signs
- Pointed for around installation
- 57.5" High, 7 lbs.

**NOTE:** The GSS-3 and GT-2 stands have not been tested under the NCHRP350 guidelines and may NOT be used on Federal or State roads.



**RC202 Compact** 

Wind deflectable

leaf-spring stand

35"x72"x27.5"

Sign Stand



- Heavy-duty dual springs
- Bright Orange, UV Stabilized, Powder Coated Legs, for Safety, Durability & Visibility

#### **RC101 Compact Stand**



Non-Wind deflectable economical stand for Roll-Up Signs



RPOTTCRC101

- **Folded** 7.5"x9.5"x26.5"
- Extended: 35"x72"x27.5"
- Weight: 20 lbs.





RPOTTCRC202

#### Weight: 21 lbs.

#### **Guardrail Clamp**

- For Roll-up & Rigid Signs
- Firmly affixes to guard rails

#### **RX553 Mid-Size X-Stand**

- For Roll-up & Rigid Signs
- Sign is 18" above grade
- Adjustable galvanized legs
- Heavy duty dual-coil springs
- 3 Flag holders included
- Weight: 37 lbs.



RPOTTCS2X553

#### **Median Barrier Clamp**

- For Roll-up & Rigid Signs
- Heavy-duty, 1-piece, 1/4" powder coated steel bracket
- Four 1/2" T-Handles hold the Clamp securely, Range 5" 12"





RPOTTCR26000USH Zephyr Stand





RPOTTGDS23

#### **Zephyr Stand**



- For Roll-up Signs
- 28" X 17" X 1/2" recycled rubber base folds to 4" high & has stacking lugs for easy transport & storage.
- Molded in carrying handles
- Simple release raises the mast into upright position
- Weight: 38 lbs.
- Model in stock has universal sign holder for any style roll-up sign.



#### **Barricade Lights**



Type A, C, and 3 Way

- STOCK ITEM
- Flasher, steady burn, & OFF
- 6 Volt battery
- Incandescent bulb

RSPBL3I6YY Yellow Lens



#### Type A & C Solar LED

- 4-5 year expected life.
- LED bulbs
- True Solar Powered light with rechargeable NiMH rechargeable battery included

RSPBL3LSYY Yellow Lens



RSPBL3LDYYSA Yellow Lens

#### Type A, C, and 3 Way Solar LED

- Flasher, steady burn, and OFF
- 3 Volt high efficiency lights
- LED bulbs
- Internal solar panels trickle charge "D" cell alkaline batteries to give a superior long lasting more reliable power source.





#### **Type B Solar LED**

- Solar panel trickle charges "D" Cell alkaline batteries to give a superior long lasting, more reliable power source.
- 3 Volt high efficiency lights
- LED bulbs

RSPBLBL3YYSA Yellow Lens RSPBLBL3RYSA Red Lens



#### **Type B LED**

- Detachable lens available upon request
- 6 Volt battery
- LED bulb

RSPBLBL6YY Yellow Lens RSPBLBL6RY Red Lens



RSPBLZBATTERY06V 6 Volt Battery

#### **Barricade Light Brackets**



- Brackets allow proper alignment of light
- I.T.E. Specifications require the lights to be mounted with base of the light perpendicular to the ground line
- Brackets line the light to requirements and have positive stops to eliminate rotation!



RSPBLZHBR1278L Left Side Mounting Bracket



RSPBLZHBR1278R **Right Side Mounting Bracket** 







RSPBLZHBR1277 **Z Mounting Bracket** (Not for Diamond Shaped Signs)

#### **Traffic Batons**

**Batons are Weather** Resistant

Batteries last up to 100 hours.

**LED lights visible** up to 3,000 yards away & last over 100,000 hours.

#### 14" Long Baton Red RSAGFXG410RE

- 3 Functions: red flashing, warning, and steady
- Requires 2 X C batteries (not included)

#### 15" Long Baton Red RSAGFXG411TWRE

- 4 Functions: white flashlight, white flashlight with red flashing, and red flashing/steady
- Requires 2 X D batteries (not included)



#### 21" Long Traffic Baton Red/Green/Blue

#### RSAGFXG408RGB

- 6 Functions: flashing and steady in red, green & blue
- Requires 3 X C batteries (not included)



#### **STOP/Slow Hand Paddles**

SAVE MONEY by purchasing one of our Economy, Premium or EZ Connect Hand Paddle Kits.

Custom Hand Paddles available by purchasing individual components of your choice. Use the Customized Easy Order Checklist below to build a hand paddle to your specifications. Paddles are universally punched to accept all handle types from CPC.

Use STOP/STOP Hand Paddles in School Zones, and STOP/SLOW Hand Paddles at Events, for Incident Management, or in Construction Work Zones.

#### Paddle Material

Aluminum: □.040" □.080"

#### ABS Plastic: □.125"

**2** Reflective Type

□(DH) High Intensity Prismatic & **Fluorescent Orange Diamond Grade Combo** 

□(D) *ALL* VIP Diamond Grade

□(H) *ALL* High Intensity Prismatic

□(E) *ALL* Engineer Grade

□NON-Reflective

#### **Customized Easy Order Checklist**

#### **B**Legend

□STOP/SLOW □STOP/STOP

(School Zone)

#### 4 Paddle Size

□18" x 18" □24" x 24"

#### 5 Handle Type and Size

Galvanized Steel Conduit: □10" Wood: □12" □18"

Gray PVC Plastic: □18"

#### **6** 4.5" Vynafoam Grip

□None

**□YES** (for conduit handle only)

#### 7 Staff Size and Type

□60" □72" □None ☐Galvanized Steel Conduit

□Wood

☐Gray PVC Plastic must use with 18" PVC handle

#### Shipping Requirement

□Unassembled - Recommended


□ **Assembled** - oversized freight charges may apply and freight damage is more likely to occur.

#### Value Minded Non-Reflective 18"x18" hand paddles made of .040" aluminum with 10" Galvanized Steel Conduit Handle SHP1818SL040BK10C





- Color: Black Size: 3/4" diameter X 4.5" long
- Soft, velvet-like finish with the comfort of foam and durability of vinyl.



**Durable Reflective** 18" x 18" hand paddles made of .080" aluminum High Intensity (H) reflective with 60" Conduit Staff

SHP1818SL080HK60C

#### **Connect** Hand Paddle Kits

The Leader in Safety and Convenience

.125" Black ABS plastic sign on Gray PVC "Snap Together" plastic handle

> SHP(XXXX)SLABS (XX) HEAD SIZE REFLECTIVE COMBO

- **Meets Federal Specifications**
- Non-Conductive, Non-Corrosive, Lightweight
- No couplings or threads involved.
- 12" Handle can be used by itself as a hand paddle or attach to a staff.
- 2 Head Sizes: 18" x 18" (1818) Paddle - 4.6 lbs. 24" x 24" (2424) Paddle - 5.6 lbs.
- 2 Staff Lengths: 72" (72) or 84" (84) to bottom of sign

#### **Choose from 4 Reflective Combinations: High Intensity Prismatic ALL VIP** ALL High ALL Engineer Fluorescent Orange Diamond Intensity Diamond Grade Combo Grade Prismatic Grade (DH) (D) (H) (E)

NON

**CONDUCTIVE** 



#### **Reflective Roll Conversion**


Don't buy \$3000 worth of reflective and graffiti overlay to fabricate \$500 worth of signs Ever Again! Lower your inventory and improve your sign shop's cash flow, by purchasing reflective roll material by the square foot. (1 sq ft min to unlimited)

- Quick Shipments with many Colors and Widths available.
- Reflective ASTM types I, III, IV, IX, XI available. Other types may be available on request.
- Certifications for materials available from manufacturer.

Also Available: EC Film, Graffiti Overlays, Magnetics & Sheeted Blanks

#### This is How We Roll... Buy Reflective Material by the Square Foot! Call for Details

#### **High Intensity Prismatic**



3M<sup>™</sup> 3930 meets all requirements for ASTM Type III and IV.

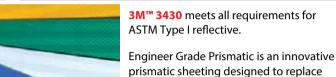
HIP is the most common type of reflective sheeting today due to the combination of its minimum retro-reflectivity, exceptional warranty, and afford-ability!

High Intensity Prism	RSH (393X) (2450)		
<b>Common Sizes</b>	Colors	COLOR SIZE	
6" x 50 yds   9" x 50 yds	White(3930)   \	Yellow(393 <mark>1</mark> )	
24" x 50 yds   30" x 50 yds	50 yds Red(3932)   Orange(3934)   Blue(3935)		

Green(3937) | Brown(3939) 36" x 50 yds | 48" x 50 yds

NOTE: Other sizes available. Some colors and sizes may incur a \$25.00 Slit Fee.

#### **Engineer Grade Prismatic**



Engineer Grade Prisma	<b>RSH</b> (34)	3 <b>X</b> )	(2450)			
Common Sizes	Colors	COL	.OR	<b>♣</b> SIZE		
6" x 50 yds   9" x 50 yds	White(3430)	Yellow(343	1)			
24" x 50 yds   30" x 50 yds	Red(3932)	Blue(3435)				
36" x 50 yds   48" x 50 yds	Green(3437)	Brown(343	9)			

NOTE: Other sizes available. Some colors and sizes may incur a \$25.00 Slit Fee.

#### **Specialty & Flexible Reflectives**



We stock Nikkalite® Series 48000 Flexible pressure sensitive in most colors. The Best for Plotting and Weeding! Gold and Black Reflective options available.

We also distribute 3M™ 680 and Avery **Graphics** specialty reflectives.

Engineer Grade 5	NST (40////)(2430)			
Common Sizes	Colors	COLOR SIZE		
24" x 50 yds   30" x 50 yds	Black(48 <mark>003</mark> )   Yellow(48 <mark>004</mark> )			
NOTE: Other sizes available. Some colors	Blue(48 <mark>006</mark> )   Green(4	8008)   Gold(48010)		
and sizes may incur a \$25.00 Slit Fee.	White(48 <mark>012</mark> )   Red(48 <mark>025</mark> )			

#### **Engineer Grade**

Green

Brown

the traditional glass bead Engineer Grade.

3M™ 3200 Series & Nikkalite® 8100 Series Engineer Grade meets all requirements for ASTM Type I reflective and is ideal for flat surfaces. X) (2450) 3M™ Series 3200 & Nikkalite® Series 8100 **Punched Roll Size** Colors зм™ Nikkalite® 15" x 50 yds (3290)White **UN-Punched Roll Sizes** (3271)Yellow (8104P) 6" x 50 yds | 9" x 50 yds (CW84) Orange (8177P) 24" x 50 yds | 30" x 50 yds (3272)Red (8105P) (8106P) Blue

#### DCH(AOVVV)(2AEA) 36" x 50 yds | 48" x 50 yds (3275) NOTE: Other sizes available (3277)Some colors and sizes may incur a \$25.00 Slit Fee

#### **Diamond Grade**



Meets ASTM reflective: 3M™ Diamond Grade Cubed Series 4000 Type XI **3M™ VIP 3990** Type IX | **3M™ 3924** Type VIII

NOTE: Other sizes available. Some colors and sizes may incur a \$25.00 Slit Fee.

(8108P)

(8109P)

3M™ Series 4000, 3M™ Series 3990 and 3M™ Series 3924			RSH (XXXX) (2450)			
Sheeting Description	Common Sizes	Colors	COLOR SIZE			
DG3 4000 Series (Type XI)	24" x 50 yds   30" x 50 yds 36" x 50 yds   48" x 50 yds					
DG Fluorescent Colors 4080 Series - DG3 3980 Series - VIP	24" x 50 yds   30" x 50 yds 36" x 50 yds   48" x 50 yds	Yellow-Green(4083) (3983) Yellow(4081) (3981)   Orange(4084)				
VIP 3990 Series (Type IX)	6" x 50 yds   9" x 50 yds 24" x 50 yds   30" x 50 yds 36" x 50 yds   48" x 50 yds	yds   White(3990)   Yellow(3991) Red(3992)   Blue(3995)   Green(				
Fluorescent Orange 3924 Series (Type VIII)	24" x 50 yds   30" x 50 yds 36" x 50 yds   48" x 50 yds	Fluorescent ()range(3924)				



#### **Buy Reflective Sheeting** by the Square Foot or Roll. - Call for Availability -



#### **Electro Cut™ Film**

3M™ Electro Cut™ Film Series 1170 is a durable, transparent acrylic color film allowing traffic signs to be made on a computer plotter while maintaining the sheeting warranty.

	Electro Cut	Electro Cut Film Series 1170 & Premium Vinyl Series 7725-12					
8	Product	Common Sizes	Colors	COLOR SIZE			
	EC Film Series 1170	18" x 50 yds   24" x 50 yds 30" x 50 yds   36" x 50 yds 48" x 50 yds   15" x 50 yds punched	Clear(1170)   Yellow( Orange(1174)   Blue(1 Black(1178)	1175)   Green(1177)			
	Black Premium Vinyl Series 7725-12	24" x 50 yds   30" x 50 yds 36" x 50 yds   48" x 50 yds NOTE: Other sizes available.	Black (7725-12)				

#### **Protective Overlay Film**

3M™ Protective Overlay Film Series 1150 is a durable, solvent resistant, transparent film with pressure sensitive adhesive, which is applied as a protective overlay to signs made from 3M™ reflective sheetings. As a protective overlay, the film is a barrier to stains made by many types of graffiti.

**3M™ Premium Protective Overlay** Film Series 1160 Premium is a durable, high-performance, solvent-resistant, transparent film with pressure sensitive adhesive which is applied as a protective overlay to signs made from 3M<sup>™</sup> reflective sheetings.

Product	Common Sizes	Colors	
Protective Overlay Film Series 1150	24" x 50 yds   30" x 50 yds 36" x 50 yds   48" x 50 yds	Clear (1150)	
PREMIUM Protective Overlay Film Series 1160	12" x 50 yds   18" x 50 yds 24" x 50 yds   30" x 50 yds 36" x 50 yds   48" x 50 yds	Clear (1160)	

NOTE: Other sizes available. Some colors and sizes may incur a \$25.00 Slit Fee.

Common types of defacement from vandalism can be cleaned from this film.

#### **Avery Premium Vinyl**

**Compound Curves** 

Other Colors

Print-ability: CAS, Thermal Transfer Adhesive: Permanent Gloss: 90



#### **Find Application Tools &** Accessories on the page 46

We carry all the tools you need for a smooth application



The new industry standard in high performance film, in a spectrum of 26 opaque colors. Unrivaled in durability, versatility, performance, and ease of cutting and weeding. Conform-ability: Rivets/Corrugations, NOTE:

Other sizes available.

Some colors & sizes may

Product	Common Sizes	incur a \$25.00 Slit Fee.
Intermediate Opaque Film	15" x 10 yds   15" x 50 yds 24" x 10 yds   30" x 50 yds Other sizes available	RSHA8 (XXX) (1550)  COLOR SIZE

Liner: Kraft Available. Type: Cast V Call for details.

001 White	090 Black	130 Medium Yellow	140 Sunflower	150 Dark Yellow	160 Orange	205 Parchment	220 Beige	250 Imitation Gold
295 Brown	325 Tomato	330 Cardinal Red	345 Fire Red	350 Dark Red	370 Burgundy	465 Purple	530 Olympic	555 Medium Blue
	570 Vivid Blue	575 Interstate Blue	580 Sapphire Blue	597 Dark Navy Blue	620 Teal	670 Kelly Green	685 Forest Green	693 Dark Green

#### **Avery Intermediate Vinyl**

			m signa	Other sizes availa		ilable.	Conform-ability: Flat Print-ability: CAS, Thermal Transfer Adhesive: Permanent		
GRAPHICS:		Product	Co	mmon Sizes	Some colors & s incur a \$25.00 S	,	Gloss: Liner:		
Other Colors			Intermedia Opaque Fil	m 1	5" x 50 yds 4" x 50 yds		(XX) (1550) A A OLOR SIZE	Type:	Calendered Vinyl
	Available.  Call for details.		001 White	077 Silver	090 Black	110 Primrose Yellow	155 Apricot	159 Pizazz Orange	247 Gold
	Ci	320 herry Red	330 Cardinal Red	335 Geraniur Red	n 562 Azure Blue	564 Flex Blue	583 Royal Blue	589 Mariner Blue	685 Forest Green





#### **Application Tape**

R-Tape Conform Series Application Tape 100 Yard Rolls

ltem#	Width
RSHZAC1026S	4.25"
RSHZAC1027S	6.5"
RSHZAC1028S	8.5"
RSHZAC1029S	12"
RSHZAC1030S	14"
RSHZAC1033S	24"
RSH7AC1034S	30"

The original high tack application tape that lays flat and sticks to the liner - resists tunneling, wrinkling, and edge curling! Excellent for ready-to-apply graphics.



#### The R-Tape ApliTape Series

is available in White and Clear as well as a wide variety of sizes.

> Other Sizes Available Call for Quotation

100 Yard Rolls				
Item#	Width			
RSHZA1024S	2.25"			
RSHZA1025S	3.25"			
RSHZA1026S	4.25"	ェ		
RSHZA1027S	6.5"	HI-TAC PAPER		
RSHZA1028S	8.5"	Ţ		
RSHZA1029S	10.5"	ĕ		
RSHZA1030S	12"	英		
RSHZA1031S	14"			
RSHZA1033S	24"			
RSHZA1034S	30"			
RSHZA1017S	6.5"			
RSHZA1018105S	10.5"			
RSHZA101812S	12"			
RSHZA1021S	14"	Р		
RSHZA1022S	24"	CLEAR		
RSHZA1022T30S	30"	~		
RSHZA1022T36S	36"			
RSHZA1022T48S	48"			

**R-Tape ApliTape Series** 



#### **Application Tools**

#### **Application Fluids**





#### **ACM Sheets**



- Aluminum Composite Material (ACM)

  Aluminum surface painted with Kynar 500 PVDF

  Thermoplastic core

  RBACM3MM4896WHAL 48" x 96"
- 3mm Aluminum Composite Material (ACM) is made of two sheets of .021 Aluminum bonded to a thermoplastic core.
  - ACM's flat rigid surface and weather resistance ensures long-term performance and durability.

#### **Magnetics**

#### Magnum Magnetics Magnetic Material

- .030" Matte White
- Available by the sq ft or by the roll (24" x 25')



#### Plate Blanks


#### LicensePlate Blanks

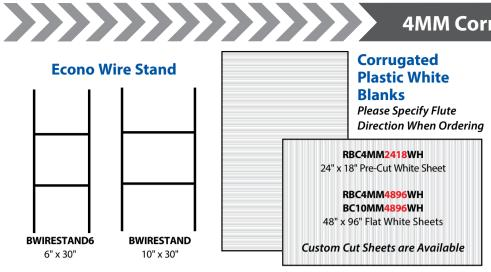
.025"Aluminum, 12" x 6", painted White, rounded corners,

and slotted holes.

RBA0251206WWCT

#### **4MM Corrugated Plastic Blanks**







#### Easy-Fold Plastic Signicade Stand

100% Plastic Easy-Fold Sandwich Boards are a great option for Temporary Signage with a molded-in handle, easy to use and portable. Call today for your quote!



#### Minicade <sup>e</sup> Holds signs 12"W x 24"H

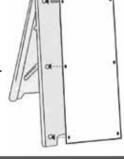
Dimensions: 36"H x 13"W Weight: 10 lbs. RPOTCSPLMCWH

#### Signicade®

Holds signs 24"W x 36"H Dimensions: 45"H x 25"W Weight: 18 lbs. **RPOTCSPLSCWH** 



- Available blank or pre-sheeted, single or double sided.
- Easily ADD Corrugated Plastic Blanks, for even more signage options and flexibility.
- Custom Legends available.
- Surface Should Be Heat Treated Before Direct Application Of Vinyl.
- May be internally ballasted with sand.



#### Banner Materials



RBBN030810(XX) 3 ft x 8 ft

#### **Bandanna Banner by the Roll**

Cutting between the double grommets at 24" centers allow the user to "split the difference" with no waste!

Danner Materials				
Item	Size	Colors	Туре	
RBB2210WH	22" x 24 yds	(WH)White	11.5 oz.	
RBB3410WH	34" x 24 yds	(WH)White	11.5 oz.	
RBB4610WH	46" x 24 yds	(WH)White	11.5 oz.	
RBBN020610WH	2 ft x 6 ft	(WH)White	10oz.	
RBBN020810WH	2 ft x 8 ft	(WH)White	10 oz.	
RBBN020814WH	2 ft x 8 ft	(WH)White	13 oz.	
RBBN021010WH	2 ft x 10 ft	(WH)White	10 oz.	
RBBN030810WH	3 ft x 8 ft	(WH)White	10 oz.	
RBBN031010WH	3 ft x 10 ft	(WH)White	10 oz.	
RBBN031014WH	3 ft x 10 ft	(WH)White	13 oz.	
RBBN020610(XX)	2 ft x 6 ft	(YE)Yellow, (BL)Blue	10 oz.	
RBBN020810YE	2 ft x 8 ft	(YE)Yellow	10 oz.	

(RE)Red, (YE)Yellow,

(BL)Blue, (BK)Black

10 oz.



More

**Banners** 

Available

Call Us

#### **Pre-Made Bandanna Banners**

- Laminated vinyl: indoor/outdoor use
- Sewn 4 sides with nickel grommets in corners and every 2'-3' top and bottom
- Use with vinyl graphics, screen inks, and water based lettering enamels
- Choose 10 oz. or 13 oz. vinyl



Custom Shapes & Sizes!

## Reflective Custom Blanks are Our Specialty

How many Business or Entrance Signs go Unnoticed?

For little or no extra cost you can upgrade your customer's plywood or baked enamel signs to reflective .080 Aluminum. They will last longer and draw much more attention to their signs both day and night.

TRAFFIC SIGNS
TRAFFIC CONTROL DEVICES
ORNAMENTAL STREET SIGNS
CUSTOM SIGNS & DECALS
SIGN SHOP SUPPLIES
SALES COUNTER

TRAFFIC SIGNS
TRAFFIC CONTROL DEVICES
ORNAMENTAL STREET SIGNS
CUSTOM SIGNS & DECALS
SIGN SHOP SUPPLIES
SALES COUNTER


We can provide bare, reflective covered, or painted custom blanks cut to any size or shape you need from a wide variety of raw materials. We have a production team dedicated to Custom Blanks who will assure that your order is promptly manufactured and shipped. Custom Blanks are sold by the square foot. Please call for current pricing.

Raw Materials Av	railable
Bare Aluminum Blanks	.080 Aluminum
Engineer Grade Reflective	.063 Aluminum
High Intensity Reflective	.040 Aluminum
Diamond Grade Reflective	.100 Aluminum
Fluorescent Prismatic Reflective	.125 Aluminum
Painted blanks	Corrugated Plastic
Computer	змм асм
Routed	Other substrates available by request

#### **Die Cut Letters & Numbers**

- Letters and Numbers are available in a full range of series, sizes, and materials.
- Letter and Number Sizes Available:2", 3", 4", 5", 6", 7", 8" and 10"
- All Characters are packaged in groups of 25 identical pieces.
- Combine Stock Packs for Quantity Discounts.
- White High Intensity Prismatic, White Engineer Grade and Black Vinyl are available in pressure sensitive material.
- Other colors and materials are available but may be considered special order, call for details.
- Specify Size, Series, Material and Quantities when ordering.





Parking Arrows











D Series

#### **Aluminum Sheets**




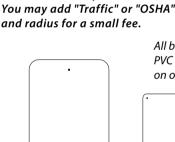


NOTE: Aluminum Sheets must ship motor freight. Added \$75.00 skid charge may apply

#### .040" Aluminum Blanks

Pre-Cut .040" Painted Aluminum Blanks				
Item	Size	Color		
RBA0401218OWNN	12x18	Orange/White		
RBA0401218WWNN	12x18	White/White		
RBA0401824WWNN	18x24	White/White		
RBA0402436WWNN	24x36	White/White		
RBA0401007WWNN	10x7	White/White		
RBA0401007YYNN	10x7	Yellow/Yellow		
RBA0401410WWNN	14x10	White/White		
RBA0401410YYNN	14x10	Yellow/Yellow		
RBA0402014WWNN	20x14	White/White		
RBA0402014YYNN	20x14	Yellow/Yellow		
BA040TRAFFIC	ADD 3/8" Holes for Post Mount			
BA040OSHA	ADD 3/16" Holes in Corners			





**TRAFFIC Radius Corners** and 2 Holes.

BLANKS are NOT punched or radiused. You may add "Traffic" or "OSHA" style punch

> All blanks come with PVC protective film on one side.

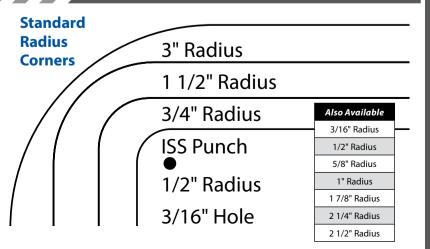
**OSHA Radius Corners** and 4 Holes.

#### **Hole Punch & Radius Info**

#### **Standard Punch Holes**

- 3/16" Screw or Nail Punch
- 1/4" Screw or Fence Punch
- 3/8" Sign Post, Bolt, or Wall Mount

Other Hole Sizes available by request.



#### **Sheeted Aluminum Blanks**

Use for Screen Printing or with Overlay Film or Vinyl

- Standard reflective traffic sign blanks come with radius corners, .080" aluminum,
   3/8" hole punch, and Alodine coating to meet Federal specifications.
- Standard street name sign blanks come with radius corners, .080" aluminum, NO hole punch, and Alodine coating to meet Federal specifications.
- Choose between High Intensity Prismatic (H) and Engineer Grade Prismatic (E) reflectives.
- Orange Diamonds may also be ordered with Fluorescent Orange 3924S Diamond Grade (D).

 Other shapes, colors, reflective types, and aluminum thicknesses are available. Call for a quote.



Rectangles	w/Engineer Grade	w/HIP
	Size	Size
•	12x6R	12x6R
	12x9R	12x9R
	12x18R	12x18R
	18x12R	18x12R
White	18x24R	18x24R
	24x12R	24x12R
	24x18R	24x18R
•	24x30R	24x30R
	30x24R	30x24R
BA080(X)WH(XXXX)R	30x36R	30x36R

Squares		
w/Engineer Grade	w/HIP	
Size	Size	
24x24S	24x24S	
30x30S	30x30S	
. White		
BA080(X)WH(XXXX)S		

#### When Ordering Blanks **REMEMBER** Specify Width first and Height second.

# ROAF

w/ Engineer Grade	w/ HIP	w/ Diamond Grade	
Size	Size	Size	
24x24D	24x24D	30x30D	
30x30D	30x30D	36x36D	
36x36D	36x36D	48x48D	





#### **Flat Blades**

#### **Sheeted Aluminum Street Name Blanks**

w/Engineer Grade	w/HIP
Size	Size
6x18F	6x18F
6x24F	6x24F
6x30F	6x30F
6x36F	6x36F
6x42F	6x42F
6x48F	6x48F
9x24F	9x24F
9x30F	9x30F
9x36F	9x36F
9x42F	9x42F
9x48F	9x48F
9x54F	9x54F
9x60F	9x60F

All Reflective Street Name Sign
Blanks are Double Sided.
Call for quote on Single Sided.

BA080

Available Colors: Blue, Green, Brown and White.

w/Engineer Grade	w/HIP
Size	Size
6x18E	6x18E
6x24E	6x24E
6x30E	6x30E
6x36E	6x36E
6x42E	6x42E
6x48E	6x48E
9x24E	9x24E
9x30E	9x30E
9x36E	9x36E
9x42E	9x42E
9x48E	9x48E
9x54E	9x54E
9x60E	9x60E

**Extruded Blades** 

#### **Aluminum Blanks**

Traffic sign blanks come with radius corners, .080" aluminum, 3/8" hole punch, and Alodine coating to meet Federal specifications.

Other thicknesses, shapes, and sizes of aluminum are available. Call for a quote!









BA080(XXXX)D

Diamond
Size
24X24D
30X30D
36X36D
48X48D
2 DOST

Square Size 18X18S 24X24S 30X30S 36X36S 1 POST

Rectangle
Size
12X6R
12X18R
12X36R
18X12R
18X24R
21X15R
24X12R
24X18R
24X30R
30X24R
30X36R
36X12R
36X24R
1 & 2 POST
48X24R
2 POST
48X30R
2 POST

48X60R 2 POST



BA080(XXXX)C

BA080(XXXX)P



Circle
Size
30X30C
36X36C

Pentagon

Size 30X30P 36X36P

iliterstate Silielu
Size
24X24I
30X24I



BA080(XXXX)CRM

	CR	M	
	Siz	e	
2	4X24	CRM	

When Ordering Blanks **REMEMBER** Specify Width first and Height second.





BA080(XXXX)SNSR

6" Flat	
Size	
6X18F	
6X24F	
6X30F	
6X36F	
6X42F	
6X48F	
9" Flat	
Size	

_	DEGG	O(XXXX)	

O.A.
<b>6X</b>
9"
Si

9" Flat	
Size	
9X24F	
9X30F	
9X36F	
9X42F	
9X48F	
9X54F	
9X60F	
	۰

6" Extruded
Size
6X18E
6X24E
6X30E
6X36E
6X42E
6X48E

6X48E
9" Extruded
Size
9X24E
9X30E
9X36E
9X42E
9X48E
9X54E
9X60E



Triangle
Size
30X30T




#### **Border Blanks & Partially Finished Signs**

We make a variety of border blanks made with High Intensity Prismatic (H) and Engineer Grade Prismatic (E) on .080" aluminum. Most are in stock.



S1218BOBKWH(X)A S1824BOBKWH(X)A



S1218BOREWH(X)A S1824BOREWH(X)A



S1218BOGRWH(X)A S1824BOGRWH(X)A



S1218RBGRWH(X)A S1824RBGRWH(X)A



S1218RBBLWH(X)A S1824RBBLWH(X)A



S1218R83AB(X)A



S1824R21B(X)A S4860R21BHA



S2424BOBKWH(X)A



S1218R75B(X)A



S3030BOBKYE(X)A S3636BOBKYE(X)A



S2424BOBKOR(X)A S3030BOBKOR(X)A S3636BOBKOR(X)A S4848BOBKOR(X)A



S1818W131PB(X)A

Need a CALL US, we can make it!

#### Other border blank/partially finished sign combinations available.

However, a minimum order of 5 identical pieces is required. THESE ARE NOT COMBINABLE FOR QUANTITY DISCOUNTS.

#### 10" x 14" OSHA Sign Headers

OSHA signs are non-reflective painted finish on .040" aluminum (A) material.



ISS1014A1000



ISS1014A2000



ISS1014A3000



ISS1014A4000



ISS1014A5000

#### **Fluorescent Orange Diamond Grade Signs**

#### ROAD WORK



SNON6024G201BDAC

**MPH** 

10" E Series S2424W131PBDAC



SPI 1233W42STRDAC Straight Line Plaque



Plaque For 48 X 60 Speed Limit Sign BA080DOR4816SP





7" D Series S4848W201FDAC



Border Blank S3636BOBKORDAC S4848BOBKORDAC



**Double Pavement** Transition S4848W42DDAC





Minimum order of 5 faces required.

#### **Stop Faces**

#### w/ High Intensity Prismatic

Size

F2424R11HP F3030R11HP

w/ Engineer Prismatic



S4848W205B1MDAC



LANE **CLOSED** 1500FT S4848W205B15DAC

Double Faced

SPL0720W205RLDA

Size F2424R11EP F3030R11EP



A full line of signage and marking products is available for the utility industry. These products come in a wide variety of material types, some of which are listed below. Please send us a copy of your specifications for a quotation!

- ✓ Aluminum: .040", .063", .080", .100" and .125"
- √ Vinyl Decals
- ✓ Reflective Decals
- ✓ Painted Finishes
- ✓ Reflective Finishes

#### **Utility Signs & Marking Products**







Utility Signs & Marking Products shown are only a few examples of the many options available.

Call a customer service specialist to get your customized quote and more details.









14" x 10" OSHA signs are available on non-reflective .040" aluminum (A) or stick on decal (S) material. Add a standard or custom legend.













Flexible & Enhanced Markers for marking underground utilities.









More Work Zone Safety Products including Rigid and Roll-up Signs and Stands are also available for all types of utility crews. Call Us for a Quote.



### **Reflective Custom**

#### **Non-Standard Traffic**

#### **Utility Signs**

PEL

ROLEUM

#### **Mass Transit**





The most common type of Custom Sign we manufacturer is the

#### Non-Standard Traffic Sign.

These are signs that have custom artwork or legends but are printed on a standard reflective blank.







We produce a full line of Utility Signs and marking products for the utility industry.





We produce a full line of signage and route numbering products for Mass Transit systems.

#### **Municipal Decals**



D(WH)(E)10C D(WH)(E)14C D(WH)(E)18C

CIRCLE: 10" • 14" • 18"



D(WH)(E)11508SQOV D(WH)(E)16115SQOV

SQUARED OVAL: 11½" X 8" • 16" X 11½"



Common Options: ROAD DEPT. SANITARY DEPT. UTILITY DEPT. WATER DEPT.

#### When Ordering Please Specify:

1. Shape


2. Size


3. Color Scheme 4. Legend

Made from Vinyl (V) or Reflective (E) materials.

Background colors are White (WH) or Yellow (YE).

Lettering colors are Black, Red, Green, or Blue.









# **CUSTOM GRAPHICS**

### Signs are Our Specialty

#### **Reflective • Routed**

#### **Decals**

#### **Magnetic Decals**





\* PRECINCT \* COUNTY



Reflective Material on Routed Aluminum Shape is a unique way to personalize your business signage. Decals are very popular for business, clubs, fund-raisers or just for fun!! Available in numerous material types and sizes.

Magnetic Material can be used to make Business Cards, Mini Magnets, Calendars, Picture Frames, Car Door Signs and More.

#### Banners

#### **License Plates**

#### **Real Estate**



Banners for any and every occasion! Available in a variety of sizes and colors, including 4 Color Process Digital Printing.



Personalized License Plates made from your choice of aluminum, polyethylene or 6-Ply all-weather card. Car Plate Frames are also available.



A variety of products are available for Real Estate Companies including Yard Signs, Banners, Magnetics and Decals.

#### **Sand Blasted Signs**



Sand Blasted Signs made with High Density Foam Board with Ornamental Iron Frame

#### **Security Signs**

These Signs Are Also A Great Way To Mark Underground TV Cables, Utilities, Or Water Sprinkler Lines.



Security Signs are made of aluminum or polyethylene. Matching window decals and aluminum stakes are also available.

#### **Political Products**



#### **Our Political Products**

Include
Yard Signs, Mini-Billboards,
Bumper Stickers, Badges,
Door Knob Hangers,
And Rally Signs

